UNIVERSITY OF CAPE COAST

COMMUNITY PARTICIPATION IN SOLID WASTE MANAGEMENT POLICY-MAKING PROCESS AT THE LOCAL GOVERNMENT LEVEL IN CAPE COAST METROPOLIS

ROSELINE NKETSIAH-ESSUON

NOBIS

UNIVERSITY OF CAPE COAST

COMMUNITY PARTICIPATION IN SOLID WASTE MANAGEMENT POLICY-MAKING PROCESS AT THE LOCAL GOVERNMENT LEVEL IN CAPE COAST METROPOLIS

BY

ROSELINE NKETSIAH-ESSUON

Thesis submitted to the Department of Management of the School of Business,
College of Humanities and Legal Studies, University of Cape Coast,
in partial fulfillment of the requirements for the
award of Master of Philosophy degree in
Public Policy and Management

NOBIS

MAY 2022

DECLARATION

Candidate's Declaration

I hereby declare that this thesis is the result of my own original research and that no part of it has been presented for another degree in this university or elsewhere.

Candidate's Signature: Date:
Name: ROSELINE NKETSIAH-ESSUON
Supervisor's Declaration
I hereby declare that the preparation and presentation of the thesis were
supervised in accordance wi <mark>th the guidelines on supe</mark> rvision of thesis laid down
by the University of Cape <mark>Coast.</mark>
Principal Supervisor's Signature:

NOBIS

Name: DR. NICHODEMUS OSEI-OWUSU

ABSTRACT

The study aims at examining community participation issues with regards to Ghana's solid waste management policy making process at the local governance level in Cape Coast Metropolis. The mixed method and embedded design were used for this study. Convenience sampling and purposive sampling were used for the study to obtain a total of 217 respondents. Questionnaires were used for data collection from assembly members and unit-committee members and the other respondents were interviewed. Statistical tools such as means, standard deviations, percentages and frequencies were used to analyse the data. The results indicate that community members do not take part in decision making regarding solid waste management in Ghana. Members of the communities are only presented with policies on sanitation and laws to comply with without being engaged on how the policies are drawn. The results also indicate that socio-political, trust, community awareness and inclusiveness are factors that drive or facilitate the participation in the solid waste management policy making process at the local governance level. The study found that politicization, lack of awareness of programme and lack of inclusiveness in the policy-making process are the major obstacles that hinder community participation. It was thus recommended that the management of the assembly should maintain credibility in the implementation of the various measures to enhance community participation in the solid waste management policy-making process. The study also recommends that the Metropolitan assembly should take the sensitization and education of the general public seriously.

KEY WORDS

Community participation

Solid Waste Management



ACKNOWLEDGEMENTS

This study has been one of the hard times of my academic endeavour. It could not have been completed without the assistance and contributions of others in diverse ways. I recognise and appreciate the contributions of my Supervisor Dr. Nichodemus Osei-Owusu, of the Department of Management, University of Cape Coast (UCC), for the role he played in the successful completion of this study. My sincere gratitude also extends to all lecturers and staff of the Department of Management, UCC, for their diverse support and contribution to the success of this study.

Finally, I say a big thank you to all my respondents without them this work will not be a reality not leaving Mr. Robert of Zoomlion, Cape Coast, and Madam Immaculate, Waste Officer, CCMA for their useful and laudable ideas for this thesis. All my friends especially my M.Phil. Public Policy and Management 2019 batch, I say a big thank you. I would like to extend my deepest appreciation to my lovely family and parents, especially my husband, Mr. Michael Manford, and my mother, Miss Rebecca Sam, and all those who in diverse ways supported me to make this work a reality. I am grateful.

NOBIS

DEDICATION

To my children, Julian and Curtis.



TABLE OF CONTENTS

	Page	
"DECLARATION"	ii	
ABSTRACT		
KEY WORDS	iv	
ACKNOWLEDGEMENTS	v	
DEDICATION	vi	
TABLE OF CONTENTS	vii	
LIST OF TABLES	X	
LIST OF FIGURES	xi	
CHAPTER ONE: INTRODUCTION		
Background to the Study	1	
Statement of the Problem	5	
Purpose of Study		
Research Objectives	8	
Research Questions	8	
Significance of Study		
Delimitations		
Limitation of the Study		
Organisation of the Study	11	
CHAPTER TWO: LITERATURE REVIEW		
Introduction	12	
The Theoretical Review	12	
Limitations of the Arnstein's Model		
The relevance of Arnstein's Model to the current study		

©University of Cape Coast https://ir.ucc.edu.gh/xmlui

The Relevance of Arnstein's Model to the Society		
The concept of Community Participation		
Barriers of Effective Community Participation		
Driving factors for Community Participation in Solid Waste Manageme	ent	
Policy Process	24	
The concept of policy making	28	
Analysing policy making as a process: the policy cycle	31	
Empirical review	39	
Summary	43	
CHAPTER THREE: RESEARCH METHODOLOGY		
Introduction	44	
Research Design	44	
Study Area	46	
Population	47	
Sample Size and Sampling Technique	47	
Data Collection and Data Collection Procedure		
Data Analysis Procedure		
Ethical Considerations		
Chapter Summary	54	
CHAPTER FOUR: RESULTS AND DISCUSSION		
Introduction	55	
Demographic Description of Respondents	55	
Objective one: To examine the level of Participation in Solid Waste		
Management Policy at the Local Governance Level		
Objective two: To assess the facilitating factors of Participation		

©University of Cape Coast https://ir.ucc.edu.gh/xmlui

Objective three: To Investigate the Challenges or Obstacles to Participation	
Objective four: Strategies to Overcome the Obstacles to Participation	
Discussions	74
Chapter Summary	
CHAPTER FIVE: SUMMARY, CONCLUSIONS AND	
RECOMMENDATIONS	
Introduction	80
Summary	80
Conclusions	84
Recommendations	85
Future Research	86
REFERENCES	87
APPENDICES	110
APPENDIX A: Questionnaire	111
APPENDIX B: Study Officials Interview Questions	123

NOBIS

LIST OF TABLES

Table		Page
1	Sample size allocation for the Study	48
2	Reliability Coefficient Score (Cronbach's alpha value) for Data	
	Collected during Pilot Study	52
3	Summary of Demographic Characteristics	56
4	The extent of participation in various local government levels by respondents	60
5	How often project or programmes on solid waste management are	e
	being organised in the communities or at the metropolitan level	62
6	How Often respondents participated in project or programme on	
	solid waste management in the community or at the metropolitan	l
	level	64
7	The extent the following factors drive/facilitate participation in	
1	the solid waste management policy making process at the local	
	governance level	66
8	The Obstacles Hindering Community Participation in the Solid	
	Waste Management Policy Making Process at the Local	
	Governance Level	69
9	Strategies that can be used to minimize their challenges faced in	
	their participation in the solid waste management policy	
	making process	72

LIST OF FIGURES

Figure		Page
1	Sanitation Challenges in Ghana	2
2	Eight Rungs on a Ladder of Citizen Participation	14
3	The Policy cycle	32
4	A Map of Cape Coast Metropolis	46
	MOBIS INTERIOR	

CHAPTER ONE

INTRODUCTION

In Ghana, about 12,710 tons of solid waste is generated daily, with only 10% collected and disposed of at designated dumping site (Miezah, Obiri-Danso, Kádár, Fei-Baffoe, & Mensah, 2015). Poor Solid Waste Management (SWM) is responsible for one of the heaviest disease burdens worldwide, particularly, Ghana and its existence are partially due to the failure of community members in the participation of SWM policy making process. Researchers, such as Mensah (2019), Adubofour (2010), Adubofour et al., (2013) and Dakpallah, (2011) have undertaken various works with regard to SWM improvement in the Ghana. None of these ascertained the issues of community members in the SWM policy making process at the local government level. This study analyze all the difficulties surrounding community engagement in the development of SWM policies in Ghana, with a focus on the Cape Coast Metropolis.

Background to the Study

The establishment of every governance system is for the purpose of serving the citizens. The service is mostly through the provision of life improving amenities and infrastructure. The local government is an administrative, executive, and legislative framework designed to aid in power decentralization, national integration, governance efficiency, and a belongingness at the local level (Salako & Ajibade, 2019). Local government is a kind of governance that ensures that people within a given territory of a country act collectively to ensure their welfare (Ndreu, 2016). People should be given the opportunity to "participate" in projects that touch their lives, rather

than being forced to do so. This is both a fundamental human right and a democratic ideal. Communities and individuals are involved in decisions that influence their lives through community involvement (Burns & Musa, 2016).

The issue of waste management is a test all through the world both in developed and developing nations like Ghana (Odonkor & Sallar, 2021). The management of municipal waste has been a tireless test to the government of most urban areas in developing nations, Ghana inclusive and a lot of money goes into the management of such massive volumes of solid waste. Developing nations are stood up to with issues of waste management on account of its negative effects on the general prosperity and environmental safety in urban domains (Shukor, Mohammed, Sani & Awang, 2011).



Figure 1: Sanitation Challenges in Ghana

Source: Azuliya (2018)

Consequently, solid waste should be properly figured out how to free the general prosperity and environmental security of its threat (Ogwueleka, 2009). Despite the fact that garbage is a general concern in the Cape Coast Metropolis nowadays, waste in the city is more of an urban issue than waste in the country, due to the fact that waste created in rural regions is more biodegradable and is used as fertilizer for farms for the most part (Gautam & Herat, 2000).

Regardless of this, Anschütz (1996) posits the prospect that, on rare occasions, a district will do a fantastic job of promoting community-based solid waste management. Districts can assist network-based strong waste frameworks in a variety of ways, including providing offices (gear, fertilizing soil destinations, and so on), the foundation of enactment, monetary assistance, and waste management advancement.

Community participation has shown to be significant in the current environment as in the case of SWM because the circumstances have produced similar outcomes, such as the government's unwillingness to address issues. The importance of community participation is recognized since it is widely known that including the community in a project such as waste management allows people to make decisions about their lives and the issues that affect them on a daily basis. It is ideal for development to start from the people who need them; it is the community's responsibility to know what they need to make their lives better. Thus, the formulation of programs for progress should come from the people who need it. Community participation is part of "people centred" or "human centric" principles (Reich, 2018).

The consequence of this is the generally high and considerable amount of the produced waste is by and large left uncollected. Because of this test, community involvement in solid waste management has turned out to be inescapable, as explained by the theory of ladder citizen participation. The

theory recognizes the requirement for efficient delivery of such a service through coordinated collective activities by those who share a common-pool resource or common-property group. Fundamental perception and studies have appeared with an efficient and arranged structure set up, communities can viably deal with their waste (Heiskanen, Johnson, Robinson, Vadovics, & Saastamoinen, 2010; Roseland, 2010). This starter perception uncovered that, as of now there exists certain practices by the family units towards dealing with their waste.

As a result, it has been claimed that a lack of effective SWM can cause environmental health concerns and have a detrimental influence on the environment that may extend beyond the town or municipality's geographical boundaries (Seik,1997). The poor are left to cope with the matter on their own because home garbage collection is only accessible in high and some middle-income neighbourhoods. As a result, garbage is thrown into surface drains, canals, and streams without discrimination, resulting in filthy and unsightly conditions in many sections of the city.

There is a lot of scholarly interest in Ghana that includes citizens or beneficiaries in local decision-making, especially when it comes to community development. Despite the fact that various federal statutes mandate public engagement in the decision-making process, methods to enable effective community participation are absent. The 1992 Constitution, for example, lays out how the government should interact with individuals and what role citizens should have in decision-making. The National Development Planning (System) Act of 1994 allows citizens to engage in the development planning process at all levels of development (Act 480). Citizens can also participate in

the management of their communities under the Local Government Act of 1993 (Act 462). This is not the case in the Cape Coast Metropolitan Area, where residents are rarely participate in solid waste management programs.

The approach being used in managing solid wastes in the Cape Coast Metropolis has been criticized by beneficiaries (community members) to be top-down approach. This is due to the lack of involvement of target beneficiaries which leads to misplaced interventions, lack of community ownership of projects and contribution to development. However, limited information on the general public's and non-governmental organizations' engagement in SWM in the Central region, particularly in the Cape Coast Metropolis, is available. As a result, community members must be the primary target group for any development initiatives or programs that touch their lives. It is therefore important to examine community participation issues with regards to Ghana's solid waste management policy making process at the local governance level in Cape Coast Metropolis.

Statement of the Problem

Solid waste management has always offered huge hurdles to municipal authorities in developing nations such as Ghana, due to inefficiencies in the system (Antwi, 2019). According to data collected by MMDAs in 2007/8, about 76 percent of homes continue to employ ineffective garbage collection and disposal techniques, with only 5% relying on house-to-house pickup (Amoah & Kosoe, 2014). The WHO listed Ghana as the sixth dirtiest country in the world in terms of sanitary standards in 2015, with over 7,000 children dying each year from diseases including cholera and diarrhoea (Smith-Asante, 2015). Investment in technical facilities by the government alone would not suffice to

fulfil the task of providing adequate sanitation services in communities; stakeholders in the communities must also be involved.

Poor sanitation caused by widespread open defecation and indiscriminate waste disposal has a significant health and social impact on communities, resulting in diarrhoea and cholera (Kar, 2005). The annual cost of inadequate sanitation in Ghana is estimated to be \$290 million, or 1.6 percent of the country's Gross Domestic Product (Water & Sanitation Program [WSP], 2012). Every year, around 13,900 Ghanaian adults and 5,100 children under the age of five die from diarrhoea, with approximately 90% of these deaths being caused by inadequate sanitation and hygiene. Despite the fact that these figures are alarming and pose a threat to the country's citizens' well-being, little effort has been put into preventing the threat of sanitation-related diseases until the 2014 cholera outbreak, which saw 17,000 cases and 150 deaths, the worst ever, following the 1982 outbreak in Ghana (Adubofour, Obiri-Danso, & Quansah, 2013; WSP, 2012). Following the 2014 cholera outbreak and other ailments caused by poor sanitation, the government declared the first Saturday of each month as National Sanitation Day (NSD).

For a long time, sanitation services were designed using a "Top-Down" strategy, in which well-intentioned authorities or political representatives at the national, regional, district, and/or municipal levels decided the requirements of communities, to the detriment of project recipients. As a result, obstacles have arisen in the implementation of numerous programs. The necessity to put community members at the center of the planning process for environmental cleanliness prompted the creation of community participation.

The household-centred environmental sanitation strategy (HCES) and the community-led total sanitation (CLTS) approach are two important community participatory sanitation techniques. In order to achieve the Sustainable Development Goals, the HCES was designed to give stakeholders at all levels, but especially at the family and neighbourhood level, the chance to participate in the development, implementation, and operation of urban environmental sanitation services (UESS). Similarly, the CLTS comprises enabling a process to encourage and empower rural people to avoid open defectation and instead build and use latrines, without relying on outside funding to acquire gear like pans and pipes (Kar, 2005). Although community engagement was a key component of Ghana's national goal in the 1990s, it has decreased over time.

The government of Ghana, through the Ministry of Local Government and Rural Development (MLGRD), has invoked the traditional communal spirit of collectively caring for the environment by establishing the National Sanitation Day (NSD) as a means of ensuring environmental cleanliness and dealing with the filth that has engulfed most parts of the country, particularly urban areas. On the first Saturday of each month, the NSD was established to clear mountains of waste from all refuse dumping locations across the country and to educate the public on proper garbage sorting practices (MLGRD, 2014).

Although numerous efforts on sanitation development have been conducted in Ghana (Adubofour, 2010; Adubofour et al., 2013; Dakpallah, 2011), community participation in the policy-making process for solid waste management at the local government level is quite limited. This study aims to analyze all the difficulties surrounding community participation in the

©University of Cape Coast https://ir.ucc.edu.gh/xmlui

development of solid waste management policies in Ghana, with a focus on the Cape Coast Metropolis.

Purpose of Study

The purpose of this study was to examine community participation issues with regards to Ghana's solid waste management policy making process at the local governance level in Cape Coast Metropolis.

Research Objectives

The objectives of this study are as follows;

- To examine the level of participation of community members in the solid waste management policy making process
- 2. To assess the factors that facilitates the participation of community members in the solid waste management policy making process
- 3. To investigate the challenges faced by community members in participating in solid waste management policy making
- 4. To explore some perceived strategies that can be used to minimise the challenges faced in their participation in the solid waste management policy making process

Research Questions

This study seeks to answer the following questions:

- 1. What is the level of participation of community members in the solid waste management policy making process?
- 2. What factors facilitate the participation of community members in solid waste management policy making process?
- 3. What are the challenges faced by community members in their participation of solid waste management policy making process?

4. What are some perceived strategies that can be used to minimise the challenges faced in their participation in the solid waste management policy making process?

Significance of Study

Literature is awash with evidence suggesting that community development is associated with community participation in decision making. Consequently, these findings and conclusions of this study will be important for MMDAs to know what variables are antecedents of community development and thereby create conditions necessary for the advancement of such antecedents and to reduce public attrition.

This study may also contribute to available literature on community participation, and community members' level of participation in solid waste management policies since there is little information relating to this issue in literature, both theory and practical. This study seeks to fill that gap. The study will give policy makers perspectives on how community engagement affects the development in the communities.

The study may also provide researchers, policy makers and the public with the participation mechanism through which they can make decisions for the development of policies and programmes at MMDAs. The study would also assist the top management at MMDAs to adopt the best practices that could help community members in their role in improving decision making process at the local government level.

Delimitations

The study's focus is confined to the Cape Coast Metropolis in Ghana's Central Region. It is worthy of note that there are lots of researches conducted

on sanitation, solid waste management systems and community participation in some developed and developing countries. Apart from the Environmental Health Officer at the Metropolis, the study was limited to members in the community's elected representative. The study also adopted the mixed method research approach to collect both quantitative and qualitative data sequentially. Geographically, the study was conducted in some selected towns in the Cape Coast Metropolis. The study was also limited to only Cape Coast and therefore could not be generalised to the whole country, Ghana.

Limitation of the Study

There were a number of limitations in this study. The main limitation observed is that, even though respondents were expected to respond to all questions related to the study, some of the respondents' responses may have been be influenced by their personal encounter with a particular with the authorities in charge of waste management in Cape Coast Metropolis. Their responses could therefore be biased towards such particular issue which would lead to response error. Also, even though the research was on community participation in SWM, only assembly members, unit committee members and some authorities in charge SWM were engaged. Because their number was so vast, sampling was necessary. As a result, the conclusion might be influenced by sample biases. However, every effort was taken to make sure the sample chosen was representative of the whole population. The researcher had no control over external circumstances that may alter the results, as with all surveys.

The study was based on the information revealed by the respondents in their questionnaire responses. As the case may be, in all social surveys involving the use of questionnaires, nevertheless, the best techniques were employed to ensure the validity and reliability of the study by cross checking some of the responses with some items on the questionnaire which were, themselves, a check mechanism and through literature and observation.

Nevertheless, the findings provided an insight into the community participation issues with regards to Ghana's solid waste management policy making process at the local governance level in Cape Coast Metropolis. The results should be interpreted with caution and should serve as an opportunity for further research into this emerging and important area in policy-making processes and may offer some support to the Cape Coast Metropolis at large.

Organisation of the Study

The work is divided into five chapters. The first chapter is the introduction. This chapter includes the study's background, problem statement, aims, relevance, research scope, and predicted constraints. The Literature Review is the second chapter. This chapter reviews what others have written on the topic considering the current research and breaks it down into its numerous components. It emphasizes community engagement, solid waste management, and the role of the community in the development of solid waste management policies in the Cape Coast Metropolis. The methodology chapter, which contains the strategy and methods utilized in the presentation of the research, is the third chapter. The research design, data sources, sampling techniques and size, data collection tools, and data processing procedures are all part of this. The results and discussion of the findings are presented in Chapter four, and the summary, conclusion, and recommendation are presented in Chapter five, the last chapter.

CHAPTER TWO

LITERATURE REVIEW

Introduction

The review of both theoretical and empirical models on community engagement and solid waste management policy in Ghana is the subject of this chapter. It examines existing theories about local involvement and shows how the community participation ladder theory promotes community participation in the development of solid waste management policies. The chapter begins with an overview of the Ladder of Citizen Participation theory as well as the concept of community participation. It examines Ghana's sanitation and waste management policies. It also analyzes the interrelationship between the principles and their analytical application in this study. It also covers the barriers and drivers that allow community participation and the development of solid waste management policies.

The Theoretical Review

The theory adopted for the study was the Ladder of Community Participation theory formulated by Arnestein (1969). According to Arnestein, the process of community participation varies in form and level, and is determined by the level of citizen authority supplied by the powerholders. The idea distinguishes between three types of community participation: a) non-participation, b) tokenism, and c) citizen power. The three primary typologies are divided into eight levels of participation in the community: Manipulation, therapy, information, consultation, placation, partnership, delegated power, and citizen power. Each type and degree correspond to the extent of the community's authority in determining the project's long-term viability. However, citizen

power (actual power) is when communities have full amount and direct control over the decision-making (Duţu, & Diaconu, 2017). Whereas tokenism (counterfeit power) is when the central government establishes a public image and does not obstruct democratic engagement (Tjahjono, Bisri & Ganis, 2014) and when the community is led to believe that public engagement is taking place, non-participation occurs. This occurs when the authority influences the populace rather than the other way around (Duţu, & Diaconu, 2017).

The theory of Ladder of Community Participation does not operate in a vacuum or in a stagnant society. Cultural reasons (ethics, norms, and obligations), Cognitive justifications (organizational linguistic skills and ideas), and Structural explanations (solutions available, resources available, and kind of reward desired) may all obstruct the theory's applicability and implementation (Nelson & Wright, 1995).

According to "the theory of Ladder of Citizenship Participation, there are two sides to community participation: powerholders and have-nots. The powerholders' side includes racism, paternalism, and hostility to power transfer. On the other side, among the have-nots are defects in the impoverished community's political socioeconomic infrastructure, opportunities and knowledge base (Choguill, 1996).

According to the notion, community participation is a power redistribution that allows impoverished people that are now excluded from the political and economic process to voluntarily participate in the future. It is a method in which the haves and have-nots work together to decide how information is exchanged, objectives and policies are set, tax resources are distributed, and programs are implemented. In a nutshell, it is the means by

which they may elicit considerable social reform, allowing them to benefit from the rich society (Haynes,1998). Power was required to influence the process' outcome. There is a substantial distinction, according to the theory, between going through the empty routine of participation and having genuine authority over the process' result. The following sentences clarify this difference: "I participate; you participate; he participates; we participate; they participate... They profit" (Arnstein,1969). The statements stress how participation without power transfer is a pointless and frustrating exercise for the vulnerable. Figure 2 depicts the Ladder of Citizen Participation theory in further detail.

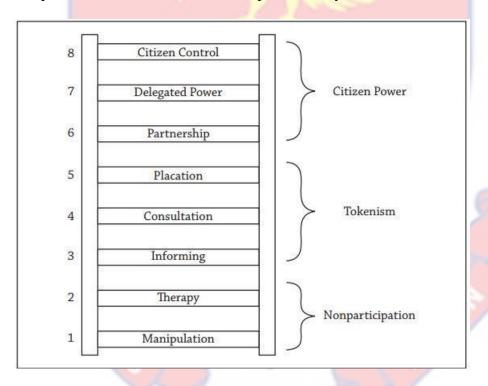


Figure 2: Eight Rungs on a Ladder of Citizen Participation Source: Arnstein (1969)

Non-participation is the lowest rung on the ladder. The rung is divided into two levels of involvement: (1) manipulation and (2) therapy. The non-participation rung denotes that there is no clear goal in mind to allow the community to engage in program development or execution. Many programs that have used this attempts to preserve and offer targeted services have failed,

according to evidence, instead of the local populations the intended beneficiaries have remained spectators instead of been executors (Botes & Rensburg, 2000). The rungs (3) informing and (4) consultation are the layers of "tokenism" that allow the have-nots to hear and have a voice and choice. The local community may be able to hear and be heard at this degree of tokenism. However, under these circumstances, the community lacks the capacity to ensure that their ideas and viewpoints are heard by the community's influential (Arnstein, 1969). In other cases, the elite group or powerful people in the community may try to seize control of the ideas for their personal gain.

Rung (5) placation is a higher level of tokenism since the ground rules allow have-nots to advise while still preserving the powerholders' ability to decide. Levels of community power rise up the ladder, with higher levels of decision-making clout. The community and traditional powerholders may establish a layer (6) collaboration, allowing them to discuss and participate in trade-offs. At the top of the hierarchy are (7) delegated power and (8) public control. At these levels, the community majority gets decision-making seats or complete management authority. The top rungs are characterized as genuine participation.

Limitations of the Arnstein's Model

The inconsistency of the criteria used to identify the forms of participation is Arnstein's classification's flaw. Between placation, consultation, informing, manipulation, and therapy, there is no difference in the locus of power; power remains in the hands of the authorities. These five types of participation are essentially descriptions of how authorities deal with the public (Sheng, 1989). Rifkin and Pridmore (2001) attacked Arnstein's community

participation ladder, claiming that it is more concerned with describing the process of participation than with explaining the many types of community participation.

One common critique of two-dimensional models is that (1) they cannot fully reflect the layered complexity or shifting power dynamics that are common in real-world participatory scenarios. and (2) lower levels are sometimes interpreted as generally negative (or worse than) and higher levels as universally positive (or better) whereas, in reality, lower levels can be good in some situations and higher levels can be bad in others.

In some cases (e.g., district administrative decisions about teacher and staff salaries), it may be perfectly appropriate to inform community members about already-made decisions, while in others (e.g., when citizens lack the specialized skills or expertise required for a given task), it may be perfectly appropriate to withhold control from citizens (e.g., managing public funds on a large project). The model's simplicity, however, is precisely what makes it useful as a conceptual tool, as Arnstein points out: "the ladder juxtaposes helpless individuals with the strong in order to underscore the underlying distinctions between them."

Arnstein also mentions a few more model flaws:

• "The justification for using such simplistic abstractions," Arnstein writes, "is that in most cases the have-nots really do perceive the powerful as a monolithic 'system,' and powerholders actually do view the have-nots as a sea of 'those people,' with little comprehension of the class and caste differences among them." Yet in reality "neither the have-nots nor the powerholders are homogeneous blocs. Each group

- encompasses a host of divergent points of view, significant cleavages, competing vested interests, and splintered subgroups."
- Arnstein points out that the ladder does not examine the "barriers" to genuine public involvement and empowerment: "these barriers can be found on both sides of the simple fence. Racism, paternalism, and hostility to power transfer are among the powerholders' concerns. On the have-nots' side, shortcomings in the impoverished community's political socioeconomic infrastructure and knowledge base, as well as challenges assembling a representative and responsible citizens' group in the face of futility, alienation, and distrust, are among them."
- world of people and programs, with less crisp and 'clean' distinctions between them." and that "Some of the traits used to exemplify each of the eight kinds may also apply to other rungs. Participation of the havenots in a program or on a planning staff, for example, might occur at any of the eight rungs and constitute either a valid or illegitimate feature of citizen participation. Powerholders can recruit impoverished people to coopt them, pacify them, or use their specific abilities and insights, depending on their motivations. In private, several mayors brag about how they hired militant black leaders to silence them while undermining their credibility in the black community."
- While citizen control looks to be at the top of the ladder and offers
 numerous benefits as a model of public participation, Arnstein points
 out a few possible drawbacks: "It promotes separatism; it fragments
 public services; it is more expensive and inefficient; it allows minority

group 'hustlers' to be just as opportunistic and dismissive of the poor as their white forefathers; it is incompatible with meritocracy and professionalism; it is incompatible with meritocracy and professionalism; and ironically, it might develop into a new computer game for the have-nots by denying them the financial means to achieve. The next seven rungs of the ladder have similar intricacies, as well as a variety of possible benefits and drawbacks.

The relevance of Arnstein's Model to the current study

The theory of Ladder of Community Participation is relevant in this study since many community development projects entail community or beneficiary participation (Smith,1998). The process of developing community sanitation policies is an important aspect of development. As a result, local community participation in solid waste management serves as a catalyst for community empowerment, which in turn influences policies and programs that benefit their or others' quality of life (Gamble & Weil, 1995). The theory recognizes the requirement for efficient delivery of such a service through organized collective activities by those who share a common-pool resource or common property group. In the current social, cultural, and policy framework, the theory is critical for assessing individuals, groups of people, and departments.

The Relevance of Arnstein's Model to the Society

Participatory governance approaches have been widely promoted in developing countries. They are considered to provide a range of public policy benefits, including enhanced accountability, government responsiveness, and public services (Speer, 2012). According to scholars in the field of citizen

participation, citizens who receive quality feedback and responsiveness when interacting with government through public participation programs are more likely to believe that they gain useful policy information that helps them better understand government agencies and community issues. Local engagement contributes to more responsive developmental activities, better delivery of public goods and services, better maintained community assets, and a more informed and active populace, according to Mansuri and Rao (2004). These benefits also include the function of participation as a way of delivering and receiving information (La Ferrara & Alesina, 1999). When a community participates, it simultaneously provides information about its choices while also receiving knowledge that may assist it in making the best decision possible.

According to Brett (2003), politicians prefer participatory community development initiatives since they fear losing power if poor services are given. In countries where the illiteracy rate is high and inhabitants do not understand their roles in decentralized systems, community involvement and participation may be confined to a few elite members of the community discussing concerns (Braimah & Filmua, 2011). Local community participation is supposed to bridge the gap between customers and service providers by allowing communities to better deliver information that represents their preferences and by utilizing local materials (Kim, 2008). According to Majale (2008), there is adequate data to illustrate the benefits of participation for long-term development if it is well-implemented and sustained.

Kumar (2002) listed some elements that he views to be advantages of people participating in development projects. To begin with, participation promotes efficient resource use as people work together to achieve a specific goal that affects their own lives. Second, participation boosts productivity. It helps people become more self-reliant and less reliant on others. People would not rely on the government to fix all of their problems, but would instead take proper steps to handle their issues. Furthermore, involvement aids in the distribution of benefits to the recipients. Finally, efficient operations can guarantee that resources are available for more thorough care of society's most vulnerable members.

As a result, participating in community development strengthens community ability to identify problems, establish plans, or implement interventions, and also monitor and evaluate programs and projects. It also aids in the measurement and analysis of the effects of development interventions, such as projects, programs, and outcomes, as well as providing feedback to stakeholders and the community.

The concept of Community Participation

Participation is a wide phrase that is used in a variety of disciplines and useful to a wide range of fields, with a wide range of meanings and interpretations (Heyd & Neef, 2004; Kumar, 2000; Sanoff, 2000; Midgley, 1986). Local participation is a growth strategy in which local beneficiary communities are given rights to engage in the project cycle's initiation, planning, execution, control, and monitoring in order to gain a better understanding of the development process and develop the necessary capabilities and self-confidence to keep the project off the ground (Koasa-ard et al., 1998). People's participation in the decision-making process, program implementation, sharing the benefits of development initiatives, and evaluation activities are all instances of participation (Cohen & Uphoff, 1980).

Members of a community participate in initiatives to solve their own issues, which is known as community involvement. Individuals and communities are involved in decisions that influence their lives through community involvement (Burns & Musa, 2016). The involvement of people in a community in the decision-making process, as well as community projects and development, can be defined as community participation.

Rather than being compelled to participate in initiatives that affect them, people should be given the chance to do so. This is seen as a fundamental human right as well as a democratic goal. Because people may be unfamiliar with their surroundings and new sanitary facilities, community participation is critical in sanitation projects. The grassroots or bottom-up approach to issue solving is reflected in community engagement, which is an important component of community development. Hosting open forums and discussions between community members and government officials or non-governmental groups involved in lobbying to submit suggestions for inclusion in policy formation and operational plan adjustments is what community involvement implies (DWAF, 2005).

Community participation can refer to any procedure that involves community members directly in decision-making and takes into account all of their feedback. The term "community participation" is not new in Ghana; it was first used in 1992 and was codified in the Ghanaian Constitution and the Local Government Act of 1993. The Metropolitan, Municipal, and District Assemblies were established by the Local Government Act 1993 (Act 462), which replaced PNDC Law 207, and the urban, zonal, and town councils and unit committees were established by L.I 1589. The main goal of the Act and

its subsidiary legislative instrument ... is to enable as many Ghanaians as possible to participate in decision-making processes that affect their lives (Korkor, 2003). The people's assemblies are made up of elected and appointed representatives who are supposed to consult the public on a regular basis, collect their ideas, and communicate them in the assembly's discussions, both at the committee level and at the general Assembly level (Act 462, 1993).

According to Nici and Wright (1997), the participatory approach to development arose from an understanding that the majority of development failures are caused by attempts to impose standard top-down programs and projects on diverse local realities where they do not fit or meet the needs of the local people. Mulwa (2008) went on to say that in poor countries, the top-down approach made initiatives unsustainable due to a lack of ownership. Ghana used decentralization to improve the efficiency, accountability, and responsiveness of its public sector to the demands of its inhabitants on a local level (Ayee, 2003).

As a result of the failure of the top-down approach, the bottom-up technique, which empowers local people, was employed in the design and execution of development programs. In the 1980s, this method of development became the standard. Opinion leaders, non-governmental organizations, women local leaders, the general public, and other stakeholders all have a stake in whatever is launched in the community participation in local initiatives by community people has the potential to influence, question, and transform the local economy for the better.

Barriers of Effective Community Participation

According to Kumar and Corbridge (2002), a fundamental obstacle impacting local people's participation in the policy-making process is the notion that they lack sufficient knowledge and skills to assume control of projects. This claim is backed up by Takyi, Emmanuel and Yussif (2013), Some argue that low stakeholder involvement and participation at the local level is due to a lack of knowledge and information flow. Furthermore, local government authorities perceived the empowerment of the local steering committee as a threat, accusing them of behaving as political party agents, hindering the community's full commitment and involvement (Wilcox, 2002; Addae-Boahene, 2007). Furthermore, the ideals of local empowerment ran counter to the "elite mentality" of local officials, which sees the rural public as unsophisticated and lacking in initiative to contribute to policy, presumably inherited from the colonial history According to Baku and Agyman (2002), the main obstacles to community participation are:

- Incorrect meeting timing;
- The government has handed communities responsibilities that are beyond their capacity;
- The failure of local governments to exchange information; and
- A widespread lack of enthusiasm among the locals due to a loss of interest in participating.

According to Takyi, Anin, and Asuo (2014), differences in levels of knowledge between local residents and government officials lead to distrust and marginalization, which has an influence on local community participation. A language barrier is another factor that inhibits local engagement. People in the

community are frequently excluded from the policy-making process when a government representative and the people in the community do not share the same language (Takyi, Anin and Asuo, 2014; Addae-Boahene, 2007).

Driving factors for Community Participation in Solid Waste Management Policy Process

People must understand when, how, and why they must contribute in order to be effective participants in any effort (Spieges, 1998). As a result, it is critical to first determine the locals' comprehension of policymaking and their attitudes toward participation in policymaking processes. Some of the things that determine their participation are inclusiveness, community awareness, communication and trust.

Inclusiveness

A healthy community values variety and recognizes that everyone has the right to be heard and participate in decisions that impact them. Poverty, literacy levels, disability, age, gender, and ethnicity are all barriers to involvement in communal decision-making. The community involvement approach seeks out and facilitates the participation of persons who are likely to be marginalized (Oakley and Marsden, 1991).

The community participation approach identifies and facilitates the participation of people who may be impacted. Every project necessitates the identification of these individuals and the facilitation of their participation (Kinyondi, 2008).

Community Awareness

Through knowledge exchange and debate, Kamuiru (2014) notes that awareness-raising aids in the breaking down of social, superstition, and other

barriers among community members. He points out that once these barriers are removed, people are able to express themselves more freely, both individually and collectively, and absorb the underlying need for development projects as well as the projected benefits. Citizens require information about the subject in order to share their ideas and participate in the public decision-making process. It is impossible to build a civic engagement process unless those who participate have a high degree of education and knowledge about the issue(s) (World Bank, 2004). Public education is a strategy for enacting a policy, instilling a mindset, and defining the role of good in society.

In order to tackle a problem that affects them, public education entails informing and encouraging a large number of persons. The development of an education campaign is the first and most significant phase in this process. A public education campaign is a means of informing a large number of persons about a problem in order to raise their awareness of it and, as a result, motivate them to change their behaviour. The process of creating a civic education campaign is complex but not difficult to plan. It takes time, usually three to twelve months (Osti, 2003).

According to Dukeshire and Thurlow (2002), rural inhabitants believe there are a dearth of information regarding government programs and services. There is a desire to learn about and have timely access to information regarding government programs and services. Community demonstration/practical training, constant communication and information sharing, participatory planning and monitoring, including regular assessments of progress and constraints, are all examples of ways to improve communities' analytical abilities and implementation capacity (Cleaver, 2001).

Sensitizing and boosting community awareness helps to foster community participation and a participatory strategy at the local level. Raising community awareness can assist people establish their interests, expertise, and understanding as a requirement for true community participation in the project management cycle (Mosse, 2001).

Communication

According to Kamuiru (2014), 5-10 percent of community people will initially favour and the 5-10 percent will reject a community effort. It is improbable that either opponents or supporters will change their minds. The quiet majority, or the remaining 80 percent, are uncertain, apathetic, or cynical about the initiative. Failure to enlist the silent majority on the winning side could result in widespread resistance and jeopardize the project. Various tactics can be utilized to get the support of this group, according to Community Development Society. They claim that this includes open public engagement, which has been shown to be a successful technique in the past It's a good idea to start consulting with the community right away. This contributes to the project's credibility, understanding, and support.

To gain community support for your project, make sure the community is adequately informed and, ideally, a part of the planning process from the start. Inviting the public to express their opinions and concerns about the project can improve community support and, as a result, the project's success. The community participation method provides individuals with the necessary information to engage in meaningful engagement (Kumar, 2002). The community participation method expresses the desire to participate and meets the requirements of the procedure needs of all participants.

Trust

Trust is the glue that holds organizations and communities together, according to Kamuiru (2014). Building trust among local community groups is recognized as a realistic method for organizations' and communities' economic success. He defines trust as the shared belief that no party involved in the exchange of ideas will take advantage of others. That is, if citizens in a community hold each other accountable for their acts over time, a foundation for trust can be established. He believes that involving community members in the creation and implementation of a program increases the likelihood of good transformation. The simple challenge is to recognize that community members must be able to trust one another in order to participate and make good decisions. When community members are involved in the planning and implementation of a program, it is more likely to result in good change. From the beginning, all partners must be actively appreciated.

According to Reid (2000), when approaching the community, some engagement leaders find it most useful to contact as many formal and informal leaders and groups as possible.

The most successful way for program and project formulators may be to identify and work with important stakeholders. As a result, they work with a smaller, more manageable group of community members to accomplish their goals. The number of people and organizations contacted as part of an engagement attempt is determined in part by the topic at hand, the engagement technique chosen, and whether the effort is mandatory or voluntary. To make an informed decision, the community must be informed of any potential for

harm as a result of its involvement with or endorsement of an effort (Yang, 2006).

The concept of policy making

Policy is a wide term that encompasses many distinct aspects. A purposeful set of principles to guide actions and create sensible outcomes is characterized as policy. A policy is a declaration of intent that is carried out through a process or protocol. A governing board inside a company usually adopts policies. Both subjective and objective decision-making can benefit from policies. Work-life balance policies, for example, are employed in subjective decision making to aid senior management with judgments that must be based on the relative merits of a variety of elements and are thus difficult to verify objectively. Policies to aid objective decision making, on the other hand, are generally operational in nature and can be objectively tested, such as a password policy (Althaus, Bridgman & Davis, 2020).

Government, public sector companies and groups, as well as people, are all instances of policy. Presidential executive orders, company privacy policies, and legislative rules of order are all examples of policy. Rules and laws are not the same as policy. While the law can force or prohibit some behaviors (for example, forcing the payment of income taxes), policy simply directs acts toward those that are most likely to accomplish a desired end.

The process of making major organizational choices, such as identifying multiple options such as programs or spending priorities and choosing among them based on their impact, is referred to as policy or policy analysis. Policies are a set of political, managerial, financial, and administrative processes designed to achieve certain objectives. A key accounting policy in

public corporate finance is one for a firm/company or industry that is deemed to have a strong subjective element and has a major influence on the financial reports.

Public policies are designed with a specific aim in mind: to achieve specified objectives and give answers to societal problems. More precisely, policies are official declarations of what it intends to do or not do, such as legislation, regulation, rule, decision, or order (Birkland, 2001).

Another commonly used concept is Wilson's (1973, 1989, 1995) typology, which states that the costs and benefits of a policy are either widely distributed or tightly concentrated. As a result, the policy implications of each of the four possible combinations are distinct. A government may encounter little or no resistance when both the costs and benefits of a proposal are widely shared, indicating that majoritarian politics is the most likely outcome. When a policy's costs and advantages are concentrated, a government may encounter resistance from competing interest groups, signaling interest-group politics, in which lobbying operations and strategic interaction among the parties involved dominate political processes. If expenses are concentrated and benefits are scattered, a government may encounter opposition from powerful interest groups. In this environment, the most likely outcome is entrepreneurial politics.

This means that policy change involves the presence of "political entrepreneurs" who are willing to propose and implement policies despite considerable popular resistance. When government expenditures are scattered and benefits are concentrated, a government is more likely to come across a relevant interest group that supports its efforts, leading to clientelist politics.

There are other more ways to characterize public policies, all of which include implicit assumptions about the policy-making process (Anderson, 2003). Another related idea is policy instrument analysis, which relates instrument choice — that is, whether to use voluntary, obligatory, or hybrid instruments – to the likelihood of policy opposition (Howlett & Ramesh, 2003). Opposition or acquiescence to policy by the policy's addressees is, of course, a crucial issue of public concern. Nonetheless, focusing more explicitly on political processes gives us a better knowledge of their causes and implications, which gives us greater analytical power in the examination of public policies. Examining the functions of the executive and legislative branches of government, whose interaction is at the heart of policymaking, is part of this politics approach. However, it also entails decision-making theories and the examination of public policy frameworks in order to comprehend how, in addition to political forces, social and economic interests impact policy content.

Thus, researching policymaking through the lens of comparative politics might improve our scientific understanding by providing us with effective tools for examining both the determinants and consequences of policy decisions. Opposition or acquiescence to policy by policy's addressees is, of course, a crucial matter of general policy. Nonetheless, focusing more explicitly on political processes gives us a better knowledge of their causes and implications, which gives us greater analytical power in the examination of public policies. Examining the functions of the executive and legislative branches of government, whose interaction is at the heart of policymaking, is part of this politics approach. However, it also entails decision-making theories and the examination of public policy frameworks in order to comprehend how,

in addition to political forces, social and economic interests impact policy content.

Analysing policy making as a process: the policy cycle

What distinguishes policymaking from other types of decisionmaking? Three distinct characteristics can be found. To begin with, policy is shaped by a number of restrictions, including a shortage of time and money, public opinion, and, of course, the constitution. Second, the existence of many policy procedures is required for policy-making. Governments are a collection of departments that overlap and compete, rather than a single entity. Finally, these decision-making and policy-making processes result in a never-ending cycle of decisions and policies (Jann & Wegrich, 2006). Previous policy decisions have an impact on current policy decisions, and today's policies may have "knock-on consequences" that lead to future policies (Newton & Van Deth, 2005). Given the nature of policy-making, it's helpful to conceive about it in terms of a process model, sometimes known as a policy cycle. It presents policy-making as a sequence of political processes, including (1) agenda setting, (2) policy development, (3) decision-making, (4) implementation, and (5) monitoring and assessment. At the outset of each policy cycle, a social problem is selected and placed on the policy agenda. After that, policy recommendations are made, from which one will be picked. The chosen policy is subsequently implemented in the following stage. Finally, the policy's consequences are evaluated.

This latter step feeds back into the first, meaning that the policy cycle never ends. This basic policy cycle model follows a sequential approach. Distinct political actors and institutions may be involved in different processes

in the real world at the same time. The policy cycle, on the other hand, is a valuable heuristic for breaking down policy-making into its constituent parts and explaining how policies are developed.

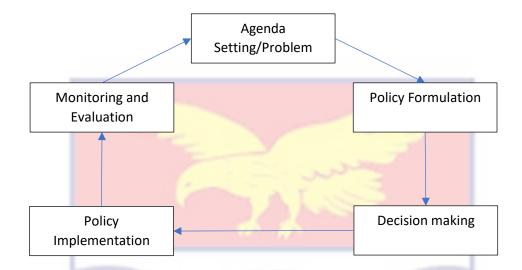


Figure 3: The Policy cycle

Source: Knill and Tosun (2008)

Agenda setting

The first step in policymaking is to identify a public problem that requires government involvement. There are several concerns, but only a handful will receive formal attention from legislators and executive branch officials. The policy agenda consists of the public issues that decision-makers select. Cobb and Elder (1972) identified the systemic agenda and the institutional agenda. A 'discussion agenda' results from the systemic agenda, which includes all societal concerns that demand public attention. On the other hand, the institutional agenda comprises a range of topics that decision-makers must consider. The institutional agenda, as a result, is a more specific and real 'action agenda' than the systemic agenda. Cultural, political, social, economic, and ideological factors all influence whether a topic is included on the agenda.

Policy formulation

The definition, debate, acceptance, or rejection of possible courses of action for dealing with policy challenges is the second phase of the policy cycle, policy creation. Policy development includes the establishment of policy objectives, as well as the selection of the most relevant policy tools and their settings (Hall, 1993). It occurs in the context of the technological and political constraints of governmental action. Political constraints might be either substantive or procedural. Substantive constraints pertain to the essence of the problem, whereas procedural constraints refer to the methods necessary to adopt a policy. These procedural restrictions are connected to institutional and tactical constraints (Howlett & Ramesh, 2003).

But, in general, 'policy creation emphasizes the interaction between the executive and legislative branches. Policy formulation, on the other hand, might be seen of as an informal dialogue between ministerial departments and interest groups (Jann & Wegrich, 2006). Interest groups play a significant role in policy development since they frequently collaborate with executive and legislative officials to construct a policy draft. When government institutions lack the time and manpower to deal with difficult and technical issues, interest groups may play an important role in drafting laws (Anderson, 2003).

Decision making

In contrast to the early stages of decision-making, government institutions decide whether a policy proposal will be adopted. The adoption of a policy choice is influenced by a number of factors. There are two sets of criteria that are quite significant. First, the requirement of obtaining majority support for a policy choice may reduce the number of feasible possibilities,

necessitating considerations of principles, party membership, constituency interests, public opinion, deference, and decision procedures (Anderson, 2003). Most members of parliament use party loyalty as a major criterion when making decisions (Bowler et al. 1999; Benedetto & Hix (2007)) for qualifications. As a result, a member of parliament's political allegiance is a key factor in determining whether or not a policy proposal will be accepted. However, it is important to remember that party cohesiveness in national legislatures differs greatly (Janda,1980). Another important choice factor is the estimated costs and benefits of a policy proposal for the constituency. A member of parliament is required to vote for a policy option if the benefits to the constituency exceed the negatives. Public opinion also has an impact on policy decisions, decision rules, values, and the sense of respect. However, policy adoption should be governed by negotiation and compromise in general, therefore incrementalism rather than rational models appears to be the most practical decision-making theory (Hayes, 2001).

Policy Implementation

Implementation is the process of putting new laws and initiatives into action. Policy is meaningless and ineffective unless it is adequately executed. As a result, how successfully bureaucratic entities carry out government directions determines policy success. Implementation appears to be an automatic continuation of the policy-making process at first glance. Despite this, there is often a large gap between the enactment of new law and its implementation, demonstrating that the link between decision-making and implementation is at best weak (Hill & Hupe 2005; Pressman & Wildavsky, 1973). However, many theoretical approaches to the study of implementation

have been developed, which Fischer and Miller (2017) split into three groups (Hill & Hupe, 2005) (1) Top-down models (Mazmanian & Sabatier, 1983; Bardach, 1977; Pressman & Wildavsky 1973) Policymakers' capacity to develop clear policy objectives and regulate the implementation process is emphasised; (2) Bottom-up models (Lipsky, 1971, 1980) consider local bureaucrats to be essential players in policy delivery and implementation to be a negotiation process between networks; (3) Hybrid models (Lipsky, 1971, 1980) consider local bureaucrats to be essential players in policy delivery and implementation to be a negotiation. An entity with appropriate resources that can translate policy objectives into an operational framework and is accountable for its actions is essential for successful implementation (Gerston, 2004).

However, the chance of successful implementation is determined by more than just policy formulation and instrument selection. Implementation efforts in federal systems, for example, may travel between levels of government as well as within levels of government (Gerston, 2004). When it comes to horizontal implementation, when a national legal act must be executed simply by an executive branch agency, the number of participants is kept to a minimum and implementation can go easily. However, vertical implementation, which requires multiple segments of the national government to interface with different levels at the subnational level, may be difficult.

Monitoring and Evaluation

A policy becomes a subject of review when it has been passed by the legislature and executed by the bureaucracy. The important question at this point is whether the decision-making process's outcome – a specific public policy – has met its objectives. Evaluation is frequently a formal component of

policy development, and it is typically carried out by specialists who have some understanding of the processes and objectives relevant to the topic under consideration (Gerston, 2004). Evaluation can be done in a variety of ways. In a broader sense, policies should be assessed for their efficiency (the use of the fewest resources to produce the greatest benefit) and effectiveness (achievement of the intended goals). Policy evaluation creates a feedback loop, allowing decision-makers to learn from each policy currently in place. This feedback loop discovers new issues and restarts the policy-making process, producing a never-ending policy cycle. This transforms policy assessment into a strong weapon in the policy-making process: it has the potential to reframe an issue that was previously assumed to be resolved by policymakers, but it also has the potential to result in the cancellation of public initiatives. Policy assessments can help to pave the path for policy learning and evidence-based policymaking in this regard (Sanderson, 2002).

The majority of government agencies attempt to assess their own policies and activities. Hearings and reports are the most typical types of evaluation. Another popular method of evaluation is the examination of citizen complaints. Occasionally, teams of high-ranking administrators or consultants visit sites to obtain impressionistic data on how policies are implemented, or government agencies collect data on policy output metrics themselves. In addition, governmental agencies evaluate the performance of certain policies by comparing them to professional standards in particular policy sectors. However, most policy evaluations are unsystematic and do not satisfy minimal condition stated by scientific evaluation research, e.g. before and after comparison (Dye, 2005). The necessity for rigorous policy assessment is

projected to expand since modern concern over the allocation of finite recourses makes it vital to evaluate the effectiveness of policy initiatives. In practice, policy evaluation presents assessors with various obstacles. Citizens and governments both have a tendency to perceive a policy's actual impact in a way that serves their own goals. Governments frequently avoid defining policy objectives precisely because doing so would expose politicians to criticism for clear failure (Jann & Wegrich, 2006).

The outcome of the evaluation procedure may also result in the cancellation of a policy. In theory, policy termination should be expected when a policy challenge is solved or when evaluation studies indicate a policy's dysfunctionality. Nonetheless, the empirical findings suggest that it is difficult to repeal a policy that has become entrenched inside a government (Bardach, 1976; Jann & Wegrich, 2006). As a result, termination should become more likely if a government is shocked, justifying harsh measures like economic crises (Geva-May, 2004). As a result, studies of policy termination are usually focused with the topic of why policies and programs persist (Jann & Wegrich 2006).

Highlights

- It's useful to think of policymaking as a collection of political actions that includes agenda setting, policy creation, decision making, policy implementation, and monitoring and evaluation.
- As we proceed from agenda setting to implementation, the number of actors participating diminishes. Evaluation is a formal part of policymaking that is frequently carried out by specialists.

The notion of policy termination has several intriguing implications,
 although it is still explored both conceptually and empirically.

Sanitation in Ghana

Ghana is facing significant challenges in fulfilling the issue of providing sufficient and better sanitation to both rural and urban inhabitants. Ghana's economic development has been accompanied by increased urbanization, placing a pressure on infrastructure and sanitary services (Mariwah, 2018).

Sanitation is a broad and complicated term that refers to a variety of actions aimed at promoting health, well-being, and a clean physical and natural environment. The scope of sanitation in the SWM includes several components, but in this thesis, the focus on sanitation has been limited to the collection and sanitary disposal of solid wastes. As a result, sanitation is defined in this study as the collection, disposal, and management of waste.

Pathogens are transmitted by feces and, to a lesser extent, pee due to poor sanitation (Hutton & Chase, 2016). Diarrhoea and other causes related with poor water, sanitation, and hygiene kill an estimated 842,000 people in low- and middle-income countries each year, with children under the age of five suffering the brunt of the burden (WHO 2018). Diarrhoea illnesses kill roughly 16 percent of children under the age of five in Africa and 25 percent of children under the age of five in Ghana, respectively (Alonso et al, 2011).

Aside the health dangers, poor sanitation results in significant financial and economic losses. According to the WSP (2012), Ghana's yearly economic loss owing to inadequate sanitation is US\$ 290 million, or 1.6 percent of GDP.

According to current data, Ghana's total access to basic sanitation is estimated to be 21 percent, with rural and urban coverage rates of 17 percent and 25 percent, respectively (GSS 2018). After the MDGs, there was a 6 percent increase, leaving the remaining 79 percent defenseless against the unavoidable consequences of poor sanitation. In Ghana, just one out of every five homes has access to improved sanitation (GSS 2018). Since January 2000, the National Environmental Sanitation Policy Coordinating Council (NESPoCC) has been in place to ensure that the National Sanitation Policy is implemented as quickly as possible. In general, the NESPoCC is in charge of coordinating policy and promoting effective communication and cooperation among the many agencies involved in environmental management in their districts.

General garbage management in Ghana is overseen by the Ministry of Local Government and Rural Development (MLGRD), which controls the decentralised Metropolitan, Municipal, and District Assemblies (MMDAs). The Ministry of Environment and Science oversees the Environmental Protection Agency (EPA), which has regulatory jurisdiction. The collection and eventual disposal of solid waste is the responsibility of the Metropolitan, Municipal, and District Assemblies' Waste Management Departments (WMDs) and Environmental Health and Sanitation Departments.

Empirical review

The empirical review focusses on four thematic areas, namely; community participation and SWM Policy Making Process; facilitative factors in SWM Policy Making Process Participation; challenges in SWM Policy Making Process Participation; and barrier reducing strategies in SWM Policy Making Process Participation.

Community Participation and SWM Policy Making Process

Marshall and Farahbakhsh (2013) have discussed many failures of SWM policies in developing countries. These problems require governments to trigger public participation in creating effective SWM. Community participation has been described as essential for maintaining a positive relationship with the public, improving service quality, and improving decisionmaking – all of which necessitate a shift in policy, money, and commitment (ODPM, 2002). Furthermore, it is claimed that community participation promotes responsibility, legitimacy, transparency, and empowerment (Bohman, 2005; Schillemans, 2008). Zakianis, Koesoemawardani, Fauzia, Asror and Ferliana (2018) aimed at increasing awareness about how to sort household waste by involving the stakeholders. They used the citizens participation activity using four stages, including advocacy, counselling for garbage collectors, counselling for households, and monitoring the waste sorting behaviour in households. They found that there was a significance difference in the level of understanding in households before and after the counselling. According to their results, almost half of the households started sorting their waste based on monitoring. This indicate that how important counselling and advocacy encourages participation. Again, they also found that participation levels have positive relationships with communities' environmental concerns. However, according to World Bank (2012), policy-making process should be participatory so as to empower the less privileged and also to improve on project transparency and accountability. Wasike (2010) asserts that participation empowering the poor by enabling them to contribute to decision making, promote social inclusion and sustained growth. He encourages participation in development projects such SWM as the people are able to not only enjoy development benefits but also stir the course of the said development.

Facilitative factors in SWM Policy-Making Process Participation

There are several factors that facilitate participation in SWM Policymaking process. Whether these factors would lead to favourable outcomes is dependent on other players and conditions. Elected politicians, government agencies, individuals, the local media, and non-governmental organizations are all significant 'actors' in community participation, according to Yang and Callahan (2007). Kamuiru (2014) notes that community awareness ensures the breaking down of social, superstition, and other barriers among community members. However, Brotosusilo, Nabila, Negoro and Utari (2020) in their study explained the relationship between individual participation in community activities, years of schooling, PCE, religiosity, and high personal involvement in SW disposal. They asserted that individuals' enthusiasm for in neighbourhood social activities such as SWM would raise their participation level. Again, their findings suggest that social empowerment is significantly and positively tied to community participation. This signals the assertion of McAllister (2015) which state that the number of social activities held in a community increases individual participation in waste management. However, this study focused on participation from the standpoint of public-sector executives, ignoring citizens' and representatives' perspectives. Copus (2010), in his study of how representatives' attitudes and willingness to participate affect participation effectiveness, highlights the flaws in this approach. He discovered, using survey data, that most politicians prefer to enact policies that their parties believe are right, rather than policies that constituents desire.

Challenges in SWM Policy Making Process Participation

Landemore (2012) indicated that for several reasons, many attempts to ensure community participation in policy making have not achieved the anticipated level or quality of community engagement. Several factors have hampered urban SWM participation. Dhokhikah, Trihadiningrum and Sunaryo (2015) explained that large population coupled with limited funds affect citizens' participation in SWM programs. There are no signage indicating that a particular location is a garbage collection place. Private initiatives done by SWM groups or management institutions are frequently the primary impediment to successful SWM. There is no plan integration or a holistic picture that connects various garbage programmes. Overlapping assignments are common, and the locations police may reach are dispersed unevenly. During the garbage collecting process, several difficult issues develop (the most important aspect of SWM). In Ethiopian cities, for example, waste separation is inadequate. Furthermore, the distance between waste disposal centres and residents' residences has an impact on homeowners' desire to collect SW and transport it to waste disposal centres (Bashkirova and Lessovaia, 2019).

Barrier reducing strategies in SWM Policy Making Process Participation

Some strategies have been proposed to reduce barriers affecting participation in SWM policy-making process. One of the strategies as explained by Permana, Towolioe, Abd Aziz and Ho (2015) is that there should be a continuously stimulation of change by the government. Local government should provide resources and facilities to support the solid waste policy participation programs (Malau, 2018). By this, Malau (2018) asserted that some structural challenges such as overlapping assignments which affect community

participation can be reduced. Yang and Ott (2016) investigated the impact of social norms on public involvement. Their research revealed that individuals might be driven not just by social norms, but also by monetary reward.

Summary

The review of both theoretical and empirical models on community participation and solid waste management policy in Ghana was the focus of this chapter. It examined previous theories on local participation and demonstrated how the citizen participation ladder hypothesis influenced community participation in the development of solid waste management policies. The chapter began with an examination of the Ladder of Citizen Participation theory as well as the concept of community participation. It covered Ghana's sanitation and solid waste management policies. The correlation between the concepts and their analytical application in this study was also examined. It also explored the barriers and drivers that facilitate community participation and the formulation of solid waste management policies.

NOBIS

CHAPTER THREE

RESEARCH METHODOLOGY

Introduction

This research study's third chapter will provide a full discussion of the research strategy and procedures. The rationale of this chapter is not only to get an in-depth understanding of the way the study was conducted but also to help the readers to appreciate the process followed by the researcher in choosing the suitable method to conduct the research. Thus, the chapter reflects the general process that constitutes the research design, research strategy, data collection methods and data analysis to ensure that they are consistent.

Considering this the first section of the chapter begins by discussing the kind of research design used and the rationales behind the use of such designs. The second section addresses issues concerning the methodology of the study and this includes: the methods adopted in this research for data collection, the study area and the justification for the choice of the area, the sampling techniques, ethical consideration, pretesting, and analysis techniques followed by a summary of the chapter

Research Design

Trochim (2000) defines a research design as "the glue that holds the research together." He highlights that the design is used to structure the study, illustrating how all of the study's major components work together to answer the key research question. Nwadinigwe (2005) emphasized the importance of design in research, stating that "basically, research design, as a crucial part of research, must be the most appropriate to approximately measure what is being

measured and collect the data that will validly lead to an equally valid conclusion."

Considering the nature of the research questions and objectives it was decided that both the quantitative and the qualitative research methods would be employed in this study. The underlying reasons for the use of the mixed method in this study were based on the various arguments that have been made in the literature by various experts. Clarke and Dawson (2000) and Gray (2009) noted that, depending on the nature of the research, researchers can combine several methodologies because deciding which one is superior or more valuable is challenging. Creswell, Fetters, and Ivankova (2004) contend that neither qualitative nor quantitative methods are sufficient in and of themselves to capture the trends and specifics of any situation. When both qualitative and quantitative data are used together, however, a more complete analysis is produced, and they complement each other. Johnson and Onwuegbuzi (2004) make the similar point about the logic of mixed methods research, claiming that it aids in the identification of patterns (induction), testing theories and hypotheses (deduction), and exposing and relying on the best set of explanations for understanding one's results (abduction).

Consequently, the study therefore adopted an embedded design. The design enables the collection and analysis of quantitative data in the first phase, the planning of a second phase based on the quantitative results in the second phase, and the collection and analysis of qualitative data in the second phase to strengthen or supplement the conclusions drawn from the first phase's quantitative results (Clark & Creswell, 2015). It allows for the

extension of evidence from one source to another or the challenge of evidence from another source.

Study Area

The Cape Coast Metropolitan is one of Ghana's 260 Metropolitan, Municipal and District Assemblies (MMDAs), and is part of the Central Region's 22 MMDAs. The city is the smallest metropolis in the country, covering only 122 square kilometers. It is situated in latitude 5°06'N and longitude 1° 15'W. It has a surface area of about 122 square kilometers. The Cape Coast Metropolitan Area is one of Ghana's oldest districts, with Cape Coast as its administrative headquarters. LI 1373 upgraded it to municipality status in 1987, and LI 1927 upgraded it to metropolitan status in 2007. The Metropolitan is bordered on the south by the Gulf of Guinea, on the west by the Komenda Edina Eguafo /Abrem Municipal, on the east by the Abura Asebu Kwamankese District, and on the north by the Twifo Hemang Lower Denkyira District. The Metropolis has a population of 169,894 people, with 82,810 men and 87,084 women, according to the 2010 population and housing census.

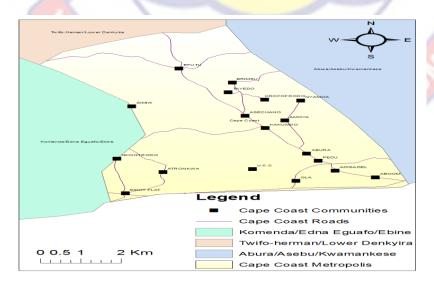


Figure 4: A Map of Cape Coast Metropolis

Source: Kwarteng, A (2017)

Population

After establishing the research questions, goals, and objectives in a social study, the researcher is expected to make a decision about the research population. Polit and Hungler (1999) define the population as the sum of all the objects, individuals, or members within a research that meet a set of criteria. A total of 67 assembly members were included in this study and 402 unit-committee members (Electoral Commission of Ghana, 2019 District Assembly Election). It also includes the Environmental Health Officer at the Metropolitan Assembly and a representative of Non-Governmental Organisations in Sanitation. In all, the population size of the study was 471 individuals.

Sample Size and Sampling Technique

If the study population is intricate and difficult to access, as it is in this study, the researcher can use sampling techniques, according to Bryman (2008). Bakeman (1992) defined a sample as: "the portion of the population that is selected for inquiry." It is a subset of the general public. The process of selection might be either probabilistic or non-probabilistic.

The sample size had to be decided before the sample was chosen for the investigation. This entails determining the minimum sample size required for accurate proportion estimation. The sample size computation took into account various combinations of precision, confidence, and variability. The sample size for the study was calculated using a precision level of 5, which represents a 95 percent confidence level for error reporting within the data gathered. The sample size was calculated using a simple proportions formula in this investigation. Yamane (1967) provided this formula, which provides a basic technique for calculating minimal sample size. The equation is shown below

$$n \ge \frac{N}{1 + N(e)^2}$$

Thus, the sample size equation is valid where n is the sample size, N is population size, e is the desired level of precision (0.05). When the formula is applied, we obtained a minimum sample size as:

$$n \ge \frac{N}{1 + N(e)^2} = \frac{471}{1 + 471(0.05)^2} = 217$$

Hence, the sample size for the study is 217 respondents (Table 1). The main factors that were considered in the allocation of the sample size were time, cost and resources available.

Table 1: Sample size allocation for the Study

	Population size	Sample Size
Assembly members	67	45
Unit Committee Members	402	170
includes the Environmental Health	1	1
Officer at the Metropolitan		/ -
Assembly		
Representative of Non-	1	1
Governmental Organisations in		
Sanitation		
Total	471	217

On the part of the quantitative which aimed at examine the level of participation of community members in the solid waste management policy making process different approach will be used. With this, it would be noted that covering the whole population in this case will not be easy as such a sampling technique will be needed. In light of this, and in accordance with Saunders et al. (2007) and Yin (2009), non-probability sampling (non-random sample) will be employed correctly in this case study. According to Burns &

Grove (2001), a non-probability sampling approach is used when not every member of the population has a chance of being included in the sample. For this study, convenience sampling and purposive sample were the most appropriate types of non-probability sampling since they maximize the chances of getting precise and reliable information regarding the topic under investigation (in this study the level of community participation).

This method assisted in the selection of participants who have the necessary knowledge and information on the issue. As a result, these volunteers were chosen based on their expert understanding of the study's topic. For the quantitative element of this study, a total of 215 respondents (45 assembly members and 170 unit-committee members) were chosen. The qualitative study included 16 respondents (including the Metropolitan Assembly's Environmental Health Officer, a representative of Non-Governmental Organizations in Sanitation, 5 assembly members, and 9 unit-committee members). The researcher used 16 respondents since it was the saturation point at which the researcher began to record comparable responses to previously obtained data.

Data Collection and Data Collection Procedure

In-Depth Interviews

In-depth interviews are evidence sources that are classified as qualitative approaches. In-depth interviews are commonly used to learn about human behavior, as well as their ideas and sentiments regarding a variety of topics (Schutt, 2006). According to Patton (2002), the interview approach is commonly used with a variety of people to understand their perspectives and responses to an event that cannot be openly viewed.

May (1997) defined the interview method as: "The fundamentals of interviews and interviewing are the method of continuing and generating discussions with people on a certain topic or range of themes, and the interpretations that social researchers make of the produced data."

Questionnaire (Survey)

A group of questions, including potentially some open-ended ones, from more strictly created scales or tests, according to Oppenheim (2001). Check lists, attitude scales, projective techniques, rating scales, and a number of other research methodologies may be included in a questionnaire. Closed-ended questions were included in the survey. Closed-ended surveys, according to Becker and Watts (1999), reduce time in terms of filling out, coding, and analyzing questionnaires. The primary instrument will be a questionnaire with questions that will demand both discrete and 5-point likert scale responses. Coding will be used for likert scale responses; for example, the response "Strongly disagree" will be coded as "1," "Disagree" will be coded as "2," "Neutral" will be coded as "3," "Agree" will be coded as "4", and "Strongly agree" will be coded as "5". In this study, the researcher delivered questionnaires to members of the Assembly and Unit Committee who agreed to take part in the research.

Pretesting

According to Williams (2003), a pre-test study must be conducted before actual fieldwork begins, and it should be conducted on the same sample of the research population.

Both the interview and the questionnaires needed to be pretested, according to Veal (1997) and Jennings (2003), because a pilot study is not only

useful in quantitative research but also in qualitative research. A pretest study was conducted in this study because it assisted the researchers in making appropriate modifications to the sequencing and wording of questions in interviews and questionnaires, as well as removing questions that were not useful or important to the study.

Two stages of pre-testing were conducted on the interview and questionnaire questions. To begin, my supervisor evaluated the interview and questionnaire questions to ensure that they were all appropriate and proper. Corrections were suggested and implemented. Second, the interview questions and questionnaire were put to a second round of testing. The researcher conducted pre-testing on non-sampled 20 Assembly and Unit committee members in the Cape Coast Metropolis.

The result of this indicated the instructions and scale items were clear to respondents. Also, after collecting the questionnaires, it was discovered that the respondents understood all of the questions and had no difficulty answering the questions.

NOBIS

Table 2: Reliability Coefficient Score (Cronbach's alpha value) for Data Collected during Pilot Study

No.	Construct	No. of	Cronbach's
		Items	Alpha
			Value
1	Level of participation in the solid waste	6	0.763
	management policy making process		0.703
2	Organisation of activities, project or programme		
	on solid waste management at community or	5	0.839
	metropolitan level		
3	Level of participation in project or programme on		
	solid waste management in community or at the	5	0.816
	metropolitan level		
4	Factors of Participation		
4a	Social-Political	4	0.711
4b	Trust	3	0.865
4c	Community Awareness	4	0.715
4d	Inclusiveness	3	0.704
5	Obstacles to Participation		
5a	Economic factors	4	0.783
5b	Socio-cultural factors	4	0.754
5c	Political factors	4	0.758
5d	Educational factors	3	0.780
6	Strategies to Overcome barriers to Participation		
6a	Economic Strategies	4	0.794
6b	Socio-cultural Strategies	3	0.732
6c	Political Strategies	3	0.785
6d	Educational factors	3	0.814

Considering the reliability of the questionnaire, the most commonly used statistic, the Cronbach's alpha coefficient with a minimum of .7 (De Vellis, 2012; Nunnally 1978; Tabachnick & Fidell, 2013) was adopted. Cronbach's

alpha values range from 0 to 1. All the computed alpha coefficients were greater than 0.70, thus, indicating an acceptable level of internal reliability (Bryman, 2008). Table 2 presents the results (Cronbach's alpha values) obtained for all the constructs of the study.

Data Analysis Procedure

To avoid any erroneous inferences, the data was assessed precisely and consistently. They were double-checked for content completeness and answer internal coherence. Microsoft Excel and the Statistical Package for Social Sciences (SPSS) Version 26.0 for Windows were used. The information was analyzed and organized into tables. The data was summarized using means, standard deviations, and frequencies. Thematic analysis was performed on the qualitative data. Data was recorded using an audio recorder and a digital voice recorder. Taking notes provided additional backup and context for the interviews. Following the recording, the verbatim transcription of the interview responses was started as soon as possible. The original interview of the completed verbatim transcription was listened to again to ensure that the researcher becomes familiar with the data for the purposes of analysis and interpretation. To get an overall and comprehensive picture of the content and context, the entire transcribed text and field notes were read first.

Ethical Considerations

Fraenkel and Wallen (2000) asserted that "it is important to keep confidential information collected from respondents". Respondents were satisfactorily informed prior to obtaining their answers to request their consent. The research's goals and intent were made known to the respondents. Consequently, the researcher received an introductory letter and used it if a

respondent needed to be sure of the intent of the study. The researcher explained the questions to the participants and offered a guarantee of anonymity and confidentiality that nowhere on the questionnaire will their names would be published. This also inspired respondents to bring out specific problems and suggestions with respect to the aims of the study.

Chapter Summary

This chapter presented a detailed description of the research design and methodology. This chapter reflects the general process that constituted the research design, research strategy, data collection methods and data analysis to ensure that they were consistent. The first section of the chapter began by discussing the kind of research design used and the rationales behind the use of such designs. The second section addressed issues concerning the methodology of the study and this included: the methods adopted in this research for data collection, the study area and the justification for the choice of the area, the sampling techniques, ethical issues considered, pretesting, and analysis techniques employed during the study.

NOBIS

CHAPTER FOUR

RESULTS AND DISCUSSION

Introduction

The data collected from respondents in the study is analyzed and discussed in this chapter. It begins with an examination of respondents' biographical information, followed by an examination of replies to the research question. The data was analyzed using descriptive statistics such as frequencies, percentages, means, and standard deviations. In all, 187 people responded to the questionnaires, resulting in an 86.98 percent response rate.

Demographic Description of Respondents

The first part of the analysis was to capture demographic information about the respondents. This allowed the researcher to compare and contrast the responses of the respondents. Information gathered included gender, age group, occupation, sectors respondents are working in, highest educational qualification, residence and roles respondents play in their respective communities.

From Table 3, majority of the respondents as represented by 135 (72.2%) were males whiles 52 (27.8%) respondents were females. Again, 49 (26.7%) of the respondents age ranges between 18 and 30 years, 50 (26.7%) of the respondents age ranges between 31 and 40 years, 65 (34.8%) of the respondents age were in the ranges of 41 to 50 years, 6 (3.2%) of the respondents age ranges between 51 and 60 years and 17 (9.1%) of the respondents' age was 60 years and above. These results show that the majority of the respondents were younger adults between the ages of 41 to 50 years.

Table 3: Summary of Demographic Characteristics

Variables	Subscale	Freq.	%
Gender	Male	135	72.2
	Female	52	27.8
Age Range (In years)	18 – 30	49	26.2
	31 - 40	50	26.7
	41 – 50	65	34.8
	51 – 60	6	3.2
	Above 60	17	9.1
Sector Respondents Are	ector Respondents Are Private Formal		28.9
Working In	Private Informal	45	24.1
	Public Sector	81	43.3
	Other	7	3.7
Highest Educational	No Formal Education	2	1.1
Qualification	Basic School Certificate	20	10.7
	Senior School Certificate	89	47.6
	National Diploma or	43	23.0
	Certificate	/ 0	
	Bachelor's Degree	25	13.4
	Post-Graduate Post-Graduate	8	4.3
	Native	80	42.8
	Non native	107	57.2
Roles Respondents Play in the	Unit Committee Member	135	72.2
Community	Assembly Member	24	12.8
	Traditional Leader	18	9.6
	NGO/Solid Waste Mgt Company	10	5.3

Source: Field Data, 2021.

With regards to the level of educational, majority of the respondents as represented by 89 (47.6%) had senior school certificate, 43 (23.0%) had national diploma or certificate, 20 (10.7%) of the respondents had basic school

certificate, 25 (13.4%) of the respondents had bachelor's degree whereas 2 (1.1%) of the respondents had no formal education. Also, 8 (4.3%) respondents had completed post graduate education. It was revealed that majority (57.2%) of the respondents were not born in the communities that they reside in. In relation to roles respondents play in the community, 135 (72.2%) of the respondents were unit committee members, 24 (12.8%) of the respondents were assembly members, 18 (9.6%) of the respondents represent traditional leaders, while 10 (5.3%) respondents represent NGO/ solid waste management company.

Objective one: To examine the level of Participation in Solid Waste Management Policy at the Local Governance Level

This part of the study explores the level of participation in the solid waste management policy making process. Specifically, it sought to ascertain the extent of participation in various local government levels by respondents. Given this prelude, respondents were asked to provide their response items on the questionnaire. The responses of the participants are shown in Table 4. From Table 4, 65.2% of the respondents have not participated in ensuring the sustainability of community Solid Waste Management programme/projects at the local government level. This also recorded the lowest mean score of 1.78 (SD = 1.21) indicating that it is least participated in terms of Solid Waste Management policy process. Again, that of monitoring of community Solid Waste Management programme/projects recorded a mean level of extent of 1.88 (SD = 1.22) with 55.1% of the respondents indicating no participation of such Solid Waste Management policy process and 23.5% of the respondents rarely participated. Moreover, that of the evaluation of community Solid Waste

Management programme/projects recorded a mean level of extent of 1.57 (SD = 1.12) with 73.3% of the respondents indicating no participation of such Solid Waste Management policy process and 11.8% of the respondents rarely participated. A mean level of extent of participation of 1.90 (SD = 1.11) was recorded for the identification of Solid Waste Management programme/projects as 47.6% of the respondents indicating no participation of such Solid Waste Management policy process and 28.3% of the respondents rarely participated. Again, that of Solid Waste Management programme/projects implementation recorded a mean level of extent of participation of 4.24 with a standard deviation of 1.01. In addition, 50.8% of the respondents indicating high participation of such Solid Waste Management policy process and 8.6% of the respondents rarely participated.

The implications of the results suggest that community members do not take part in decision making regarding solid waste management in Ghana. Members of the communities are only presented with policies on sanitation and laws to comply with without being engaged on how the policies are drawn. Community members only participate in the implementation of the policies which have been drawn by the technocrats, all other processes are carried out by these technocrats. These findings are evidenced by results of Boholm, Corvellec and Karlsson (2012) and Landemore (2012). In the findings of Landemore (2012), he indicated that for several reasons, many attempts to ensure community participation in policy making have not achieved the anticipated level or quality of community engagement. This can also be attributed to the first rung of Arnstein's ladder which is non-participation. Rather community members are informed of the policies and are told what to

do to achieve the end results, thus it is during the execution stage that members of the public are really involved.



Table 4: The extent of participation in various local government levels by respondents

		No Pa	rticipat	ion	Verv H	ighly		
Variables	No Participation Very Highly Participation			Mean	Std. Dev.			
		1	2	3	4	5		
1. Solid Waste Management programme/project	ts implementation	2.1	8.6	3.2	35.3	50.8	4.24	1.01
2. The identification of community's Solid Was programme/projects	te Management	47.6	28.3	16.6	1.6	5.9	1.90	1.11
3. The monitoring of community Solid Waste N	Ianagement programme/projects	55.1	23.5	4.3	12.8	4.3	1.88	1.22
4. The sustainability of community Solid Waste programme/projects	e Management	65.2	7.5	15.5	7.5	4.3	1.78	1.21
5. Evaluation of community Solid Waste Mana	gement programme/projects	73.3	11.8	3.7	7.0	4.3	1.57	1.12

Source: Field Data, 2021.

This part of the study explores the level of participation in the solid waste management policy making process. Specifically, it sought to ascertain how often project or programmes on solid waste management are being organized in their community or at the metropolitan level. Given this prelude, respondents were asked to provide their response items on the questionnaire.

The responses of the participants are shown in Table 5 and 6.

An interview with an officer from one of the local NGO in waste management explained:

"We are consulted mostly at the national level not at the local level. At the local level, except there are issues or challenges that is when we meet".

An officer at the Metropolitan level said:

"The policy formulation is at the ministerial level, we don't formulate policies at the MMDAs we only implement government policies, all that we do at our level is the bye-laws to govern our activities".

An assembly member added:

"For bye-laws, I know the assembly members are part of drawing it so if the assembly man represents the community members, that means the community is involved just as the MPs represents us at the national level. So we are aware and even have copies of the bye-laws, we cannot involve each member of the community".

Table 5: How often project or programmes on solid waste management are being organised in the communities or at the metropolitan level

Variables			No	ever	Every time (%)			Mean	Std. Dev.
		* *		2	3	4	5		
1.	Occasional Community clean-up exercise su	uch as during festivals,	0.1	<i>5</i> 2	26.4	10.7	20.5	2.56	1 221
	holidays, etc.	100	9.1	5.3	36.4	18.7	30.5	3.50	1.231
2.	Communal labour		9.1	4.3	31.6	34.2	20.9	3.53	1.142
3.	Clean-up exercise on National Sanitation Da	ay	9.1	0.0	45.5	24.6	20.9	3.48	1.104
4.	Sensitization of the public or the community	on cleaning of the	15.5	9.1	37.4	21.9	16.0	3 14	1.249
	environment		13.3		37.1	21.)	10.0	3.11	1.21)
5.	Faith base (e.g., Christian groups, Muslim g	roups, etc.) clean-up	24.6	10.2	54.5	9.6	1.1	2.52	1.002
	exercise		24.0	10.2	34.3	9.0	1.1	2.32	1.002
		MAG							

Source: Field Data, 2021.

The result shows that the respondents recorded a mean score of 3.48 (SD = 1.104) for Clean-up exercise on National Sanitation day. Again, that of Communal labour recorded a mean level of extent of 3.53 (SD = 1.142). Moreover, that of Occasional Community clean-up exercise such as during festivals, holidays, etc. recorded a mean level of extent of 3.56 (SD = 1.231). A mean level of extent of 2.52 (SD = 1.002) was recorded for Faith base (e.g., Christian groups, Muslim groups, etc.) clean-up exercise. That of Sensitization of the public or the community on cleaning of the environment recorded a mean level of extent of 3.14 (SD = 1.249).

One of the assembly members quoted:

"At the assembly level, some of these policies are not formulated there, mostly it comes from the local government ministry, the assembly are only implementers of the policies so we do what we can".

An environmental officers said:

"We only implement the policies and we need to let the people know what is in the policy. Environmental officers only educate the community members about the policies and how we think we can achieve them."

NOBIS

Table 6: How Often respondents participated in project or programme on solid waste management in the community or at the metropolitan level

Variables		7 =	ighly		G. 1				
					cipatio	n (%)		Mean	Std. Dev.
			1	2	3	4	5		
1.	Communal labour		13.4	4.3	25.1	33.7	23.5	3.50	1.272
2.	Sensitization of the public or the community environment	y on cleaning of the	13.4	8.6	39.6	24.1	14.4	3.18	1.190
3.	Clean-up exercise on National Sanitation D	ay	22.5	8.6	28.9	25.1	15.0	3.02	1.358
4.	Occasional Community clean-up exercise s	uch as during festivals, holidays,	21.4	6.4	36.4	26.7	9.1	2.96	1.248
5.	Faith base (eg, Christian groups, Muslim gr	oups, etc) clean-up exercise	39.0	21.4	27.8	7.5	4.3	2.17	1.154

Source: Field Data, 2021.

The result shows that the respondents recorded a mean score of 3.02 (SD = 1.358) for Clean-up exercise on National Sanitation day. Again, that of Communal labour recorded a mean level of extent of 3.50 (SD = 1.272). Moreover, that of Occasional Community clean-up exercise such as during festivals, holidays, etc. recorded a mean level of extent of 2.96 (SD = 1.248). A mean level of extent of 2.17 (SD = 1.154) was recorded for Faith base (e.g., Christian groups, Muslim groups, etc.) clean-up exercise. That of Sensitization of the public or the community on cleaning of the environment recorded a mean level of extent of 3.18 (SD = 1.190).

Objective two: To assess the facilitating factors of Participation

This part of the study explores the factors that would drive/facilitate respondents to participate in the solid waste management policy making process. Specifically, it sought to ascertain the extent the factors that drive or facilitate participation in the solid waste management policy making process at the local governance level. Given this prelude, respondents were asked to provide their response items in the questionnaire. The responses of the participants are shown in Table 7.

NOBIS

Table 7: The extent the following factors drive/facilitate participation in the solid waste management policy making process at the local governance level

		Very	Low]	Extent .	Very		Ct-1	
Factor	rs ·		I	Extent (%)			Mean	Std. Dev.
		1	2	3	4	5		Dev.
Socio-	Political							
1.	When there is innovation in the community participation in solid waste management policy making process	0.0	9.1	21.9	49.2	19.8	3.69	0.819
2.	When there is effective implementation of a policy and reform	0.0	0.0	23.0	42.8	26.2	4.03	0.733
3.	When there is adequate funds for the participation process	17.1	6.4	18.7	36.4	21.4	3.59	1.203
4.	When there is use of laws and regulations	1.1	0.0	40.1	43.9	15.0	3.69	0.782
Trust								
1.	When there is trust and confidence	0.0	3.2	16.0	57.8	23.0	3.92	0.688
2.	When the community can support effective implementation of a solid waste management project/programme	9.1	0.0	17.1	65.8	8.0	3.87	0.602
3.	When community can own solid waste management infrastructure	8.0	9.1	33.7	31.6	17.6	3.63	0.905
Comm	nunity Awareness							
1.	When awareness on community participation in solid waste management policy making process is raised	0.0	0.0	23.0	57.2	19.8	3.88	0.604
2.	Health concerns related with solid waste management	0.0	4.3	38.0	41.7	16.0	3.58	0.717
3.	When there is capacity building and training	0.0	9.1	28.3	37.4	25.1	3.68	0.89
Inclus	iveness							
1.	When community is involved in the solid waste management policy making process	0.0	1.1	7.5	63.6	27.8	4.11	0.577
2.	When community can assist in the maintenance of solid waste management infrastructure	0.0	6.4	45.5	29.4	18.7	3.48	0.791
3.	When community members are willing to participate	8.0	8.0	21.9	37.4	24.6	3.85	0.916

Source: Field Data, 2021.

The result shows that the respondents recorded a mean score of 3.59 (SD = 1.203) for the level of extent that When there is adequate funds for the participation process. Again, that of When community members are willing to participate recorded a mean level of extent of 3.85 (SD = 0.916). Moreover, that of When there is use of laws and regulations recorded a mean level of extent of 3.69 (SD = 0.782). A mean level of extent of 3.58 (SD = 0.717) was recorded for Health concerns related with solid waste management. That of When community can assist in the maintenance of solid waste management infrastructure recorded a mean level of extent of 3.48 (SD = 0.791). Again, that of When there is trust and confidence recorded a mean level of extent of 3.92 (SD = 0.688). Additionally, that of When there is capacity building and training recorded a mean level of extent of 3.68 (SD = 0.890). In addition, a mean level of extent of 3.63 (SD = 0.905) was recorded for When community can own solid waste management infrastructure. When there is innovation in the community participation in solid waste management policy making process recorded a mean level of extent of 3.69 (SD = 0.819). Again, that of When awareness on community participation in solid waste management policy making process is raised recorded a mean level of extent of 3.88 (SD=0.904). Again, that of When community is involved in the solid waste management policy making process recorded a mean level of extent of 4.11 (SD = 0.577). When the community can implementation of a support effective solid waste management project/programme recorded a mean level of extent of 3.87 (SD=0.602). When there is effective implementation of a policy and reform recorded a mean level of extent of 4.03 (SD=0.733) was obtained.

A quote from one of officers at CCMA:

By this finding, a conclusion is drawn that socio-political, trust, community awareness and inclusiveness are factors that drive or facilitate the participation

"The people feel they are not part of the policy, it is being imposed on them".

in the solid waste management policy making process at the local governance

level.

Objective three: To Investigate the Challenges or Obstacles to

Participation

This part of the study explores the obstacles hindering community participation in the solid waste management policy making process at the local governance level. Specifically, it sought to ascertain the extent the following seems as obstacles or barrier to community participation in the solid waste management policy making process at the local governance level. The responses of the participants are shown in Table 8.

NOBIS

Table 8: The Obstacles Hindering Community Participation in the Solid Waste Management Policy Making Process at the Local Governance Level

			NI ₀₄ A I	Dami an	Dartua	1 A T)i		
01 4 1			Not A I	ot A Dairiei.		Extremely A B			
Obstacles					(%)		Mean		Std. Dev.
				2	3	4	5		D 0 1 1 .
Economic an	nd Political Barriers								
1. Polit	ticization of issues concerning waste manag	ement	7.0	0.0	2.1	19.3	71.7	4.49	1.064
2. Wea	k legal framework to support community p	articipation	0.0	7.5	7.5	29.4	55.6	4.33	0.908
3. Polit	tical Interference in the solid waste manage	ment policy making process	7.0	1.1	13.4	19.3	59.4	4.23	1.162
4. Deci	sion makers' fear of losing influence and p	ower	5.3	1.1	14.4	25.7	53.5	4.21	1.080
5. Lack	of funds to support community participation	on	8.0	1.1	5.3	37.4	48.1	4.17	1.131
6. Char	nge in leadership	1001	15.0	9.1	12.8	27.8	35.3	3.59	1.428
7. Mult	tiple authorities across levels of governmen	t	0.0	18.7	38.5	32.6	10.2	3.34	0.898
Cultural Ba	rriers			7					
1. Diffe	erence in culture		39.6	27.3	10.2	5.3	17.6	2.34	1.481
2. Lang	guage barrier		60.4	22.5	13.9	0.0	3.2	1.63	0.949
3. Resis	stance to change		13.4	5.3	15.5	34.2	31.6	3.65	1.333
4. Lack	of citizens' awareness on solid waste man	agement issues	3.7	18.2	10.7	32.1	35.3	3.77	1.216
	capacity to engage in consultation		8.0	9.6	19.8	43.9	18.7	3.56	1.141
	of citizens' concern on solid waste manag	ement issues	7.5	13.4	29.4	28.9	20.9	3.42	1.177
Proximity B		2.0							
-	iculty to reach out to certain type of commu	unity members	17.1	26.2	8.6	20.3	27.8	3.16	1.500
	c of time	157	29.4	6.4	15.0	24.6	24.6	3.09	1.574
3. Geog	graphical distance from decision-making ce	entres	38.0	10.7	7.5	29.9	13.9	2.71	1.553
•	of community participating in decision ma		4.3	16.0	10.7	26.2	42.8	3.87	1.246

Source: Field Data, 2021

The result shows that the respondents recorded a mean score of 3.09 (SD = 1.574) for lack of time. Again, difficulty to reach out to certain type of community members recorded a mean level of 3.16 (SD = 1.500). Moreover, geographical distance from decision-making centres recorded a mean level of 2.71 (SD = 1.553). A mean level of 4.17 (SD = 1.131) was recorded for lack of funds to support community participation. That of difference in culture recorded a mean level of 2.34 (SD = 1.481). Again, that of resistance to change recorded a mean level of extent of 3.65 (SD = 1.333). Additionally, that of language barrier recorded a mean level of 1.63 (SD = 0.949). In addition, a mean level of extent of 4.33 (SD = 0.908) was recorded for weak legal framework to support community participation. Decision makers' fear of losing influence and power as factor recorded a mean level of 4.21 (SD = 1.080). Again, that of change in leadership recorded a mean level of 3.59 (SD=1.428). Again, that of multiple authorities across levels of government recorded a mean level of extent of 3.34 (SD = 0.898). Lack of community participating in decision making on solid waste management recorded a mean level of 3.87 (SD=1.246). Lack of citizens' awareness on solid waste management issues recorded a mean level of 3.77 (SD=1.216) was obtained. That of low capacity to engage in consultation recorded a mean level of 3.56 (SD=1.141). That of lack of citizens' concern on solid waste management issues recorded a mean level of 3.42 (SD=1.177). For assembling of maintenance organization structure a mean level of 2.78 (SD=1.10) was recorded. On the issue of political interference in the solid waste management policy making process, a mean level of 4.23 (SD=1.162) was recorded. Furthermore, that of politicization of issues concerning waste management recorded a mean level of 4.49 (SD=1.064) was obtained.

One officers at CCMA quoted:

"Being aware is different from your attitude towards it so the problem now is attitude. We have used the bye-laws to sanction and prosecute some people. We arrest them, take them to court, fine them, they pay and come back to continue".

A local NGO in waste management Officer said:

"For me, it is attitude because I have been part of the people who do education, using one-on-one, media. The attitude of the community towards waste management is very poor".

One respondent added that the day chosen for clean up exercises is not convenient. Another also said that lack of awareness of any programme from the Metropolitan authorities to engage community members on such policy formulation is a very big hinderance. Again, lack of inclusiveness in waste management policy formulation since one does not hold any position in the community is also an hinderance.

Objective four: Strategies to Overcome the Obstacles to Participation

This part of the study explores some strategies that can be used to minimize their challenges faced in their participation in the solid waste management policy making process. Specifically, it sought to ascertain the extent the following strategies help to minimize the challenges faced in the participation of solid waste management policy making process in your locality. The responses of the participants are shown in Table 9.

Table 9: Strategies that can be used to minimize their challenges faced in their participation in the solid waste management policy making process

Variables		Very I		tent tent (%)	Very F	High	Mean	Std.
	A.	1	2	3	4	5		Dev.
1. Solid waste management should be part of education	curriculum at all levels of	0.0	1.1	6.4	16.0	76.5	4.69	0.624
2. Educating of citizens on solid waste manag	ement issues	0.0	3.2	3.2	34.8	58.8	4.50	0.702
Community participation in solid waste ma by law	nagement should be backed	0.0	4.3	10.2	29.4	56.1	4.38	0.829
4. Decision makers should have confidence in	the participation processes	0.0	3.2	8.6	50.3	36.9	4.23	0.73
5. There should be capacity building for comr	nunity members to engage	0.0	2.1	8.6	56.1	33.2	4.21	0.688
6. Continuity in leadership		11.2	4.8	6.4	29.9	46.5	3.96	1.329
7. Provision of funds to support community p	articipation	0.0	1.1	33.7	35.8	29.4	3.95	0.824
8. Reaching out to all types of community me means	mbers using appropriate	3.2	9.1	16.0	38.5	33.2	3.91	1.071
9. Identifying appropriate time for solid waste	management activities	3.2	5.3	25.7	36.9	28.9	3.83	1.012
10. Single authority for solid management activ	vities	16.6	10.7	32.1	29.4	11.2	3.09	1.239
11. Communication should consider diversity i	n language	1.1	38.5	34.2	15.0	11.2	2.98	1.022
12. Developing solid waste management progracultures	ammes to suit different	21.4	29.4	7.5	36.4	5.3	2.75	1.305
13. Provision of means of transportation to dec	ision- <mark>making centre</mark> s	33.2	15.0	44.9	5.3	1.6	2.27	1.043

Source: Field Data, 2021.

The result shows that the respondents recorded a mean score of 3.83 (SD = 1.012) for the level of extent that identifying appropriate time for solid waste management activities. Again, that of reaching out to all types of community members using appropriate means recorded a mean level of extent of 3.91 (SD = 1.071). Moreover, that of provision of means of transportation to decision-making centres recorded a mean level of extent of 2.27 (SD = 1.043). A mean level of extent of 3.95 (SD = 0.824) was recorded for provision of funds to support community participation. That of developing solid waste management programmes to suit different cultures recorded a mean level of extent of 2.75 (SD = 1.305).

Again, communication should consider diversity in language recorded a mean level of extent of 2.98 (SD = 1.022). Additionally, that of community participation in solid waste management should be backed by law recorded a mean level of extent of 4.38 (SD = 0.829). In addition, a mean level of extent of 4.23 (SD = 0.730) was recorded for decision makers should have confidence in the participation processes. Suitable maintenance procedure and process as factor recorded a mean level of extent of 3.96 (SD = 1.329). Again, Single authority for solid management activities recorded a mean level of extent of 3.09 (SD=1.239). Also, Educating citizens on solid waste management issues recorded a mean level of extent of 4.50 (SD = 0.702). There should be capacity building for community members to engage recorded a mean level of extent of 4.21 (SD=0.688). Solid waste management should be part of curriculum at all levels of education recorded a mean level of extent of 4.69 (SD=0.624) was obtained.

A quote from one officer at CCMA:

"Once we are practicing the decentralization system of governance the powers should be given to the district assemblies so that they can formulate their own policies, programmes and manage their waste in their own way".

A local NGO in waste management Officer said:

"We should move away from giving the responsibility of waste management to the local government at least we should look at the polluter-pay-principle that whoever pollutes the environment he should be prepared to pay".

One respondent added that community members should be fined if not involved in communal labour. Another also said that people should be educated on habit of disposal. Again, one of the respondents added that there should be reintroduction of sanitary inspectors into the system for monitoring and apprehending of perpetrators. Also, ample time should be given for notice.

A quote from one of the respondents:

"There should be efficient law enforcement regime. Law should be enforced with no discrimination of offenders and it should show signs of work, like imprisonment of the offenders. Again, sensitize members of the community should be taken serious".

Discussions

The study aims at examining community participation issues with regards to Ghana's solid waste management policy making process at the local governance level in Cape Coast Metropolis. Local beneficiary communities are provided chances to engage in the inception, planning, execution, control, and monitoring of a project cycle through community involvement. Participation of community members in the solid waste management policy making process, according to Burns and Musa (2016), is defined as people of a community

participating in initiatives and policies to address their own sanitation concerns. Individuals and communities are involved in the decision-making process for solid waste management policies that have an impact on their life. This study revealed that such involvement in solid waste management policy making process is on the low side. This is evidence by majority of respondents not able to participate in sustainability of community solid waste management programme/projects (65.2% of no participation), solid waste management programme/projects implementation (2.1% of no participation and 50.8% of high participation), identification of community's solid waste management programme/projects (47.6% of no participation) and monitoring of community solid waste management programme/projects (55.1% of no participation). It is also supported with low level of participation recording means ranging between 1.90 to 1.57 participatory level on a scale of 5, except for policy implementation recording a high level of participation with a mean level of 4.24.

To be successful participants in any activity, individuals must understand when, how, and why they must contribute (Spieges, 1998). As a result, elements that promote community members' engagement in the development of solid waste management policies are critical for successful community participation. The major factor that was found to drive or facilitate participation was the inclusiveness (mean=4.11). This finding as confirmed by Oakley & Marsden, 1991 that 'a healthy community cherishes diversity and acknowledges that everyone has the right to be heard and participate in choices that affect them.' Poverty, illiteracy, handicap, age, gender, and ethnicity are all obstacles to community decision-making. People that are likely to be marginalized are sought out and helped to participate in the community

involvement method. Every initiative, according to Kinyondi (2008), needs the identification of these people and the encouragement of their involvement.

Another factor found was trust and confidence (mean=3.92) just as proclaimed by Kamuiru (2014) that, building trust is the glue that holds organizations and communities together. Kamuiru added that, trust is a shared belief that no party involved in the exchange of ideas will take advantage of others. Trust is becoming a major issue in public resources management. Rahn and Rudolph (2002) revealed numerous community development project benefits associated with having high levels of public trust, including the ability to gain compliance with local communities and encourage positive beliefs for beneficiaries. If citizens in a community hold each other accountable for their acts over time, a foundation for trust can be established. Another factor is the level of awareness (mean=3.88). Awareness-raising assists in the breaking down of social, superstitious, and other barriers among community members through information sharing and discussion. Citizens require information on the topic in order to express their opinions and participate in public decisionmaking. It is hard to create a civic engagement process unless individuals involved have a high level of education and understanding of the issue(s).

In the findings, it was revealed that the obstacles that hindering community participation in the solid waste management policy making process at the local governance level were politicization of issues concerning waste management (mean=4.49), weak legal framework to support community participation (mean=4.33), political interference in the solid waste management policy making process (mean=4.23), decision makers' fear of losing influence and power (mean=4.21), lack of funds to support community

participation (mean=4.17), lack of community participating in decision making on solid waste management (mean=3.87), lack of citizens' awareness on solid waste management issues (mean=3.77), resistance to change (mean=3.65) and change in leadership (mean=3.56). Politicians' interference in community development projects is geared to gain and maintain their popularity. This finding contrasts with the study of Kumar and Corbridge (2002), who concluded that a fundamental obstacle impacting local people's participation in the policymaking process is the notion that they lack sufficient knowledge and skills to assume control of projects. However, according to Baku and Agyeman (2002), the primary barriers to community engagement were improper meeting timing, local government inability to communicate information, and a general tepid attitude among residents due to a lack of interest in participating. Local empowerment ideas ran contrary to local authorities' "elite mentality," which regards the rural population as uneducated and lacking in initiative to contribute to policy, a mindset inherited from colonial past. In most cases, the local government officials accused the steering committee of acting as agents of political parties, preventing full commitment and engagement from the local community.

Again, the perceived strategies that can be used to minimise the challenges faced in the participation of community members in the solid waste management policy making process were solid waste management should be part of curriculum at all levels of education (mean=4.69), educating of citizens on solid waste management issues (mean=4.50), community participation in solid waste management should be backed by law (mean=4.38), decision makers should have confidence in the participation processes (mean=4.23),

there should be capacity building for community members to engage (mean=4.21), continuity in leadership (mean=3.96), provision of funds to support community participation (mean=3.95), reaching out to all types of community members using appropriate means (mean=3.91), identifying appropriate time for solid waste management activities (mean=3.83) and single authority for solid management activities (mean=3.09). Other strategies that were revealed but have low impact were communication should consider diversity in language (mean=2.98), developing solid waste management programmes to suit different cultures (mean=2.75) and provision of means of transportation to decision-making centres (mean=2.27).

Participatory governance techniques have been widely promoted in developing countries. They are considered to offer several public policy benefits, such as enhanced accountability and better public services. When a community participates, it provides information about its preferences and receives data that can assist it in making the best decision possible. People would not rely on the government to solve all their problems, but would instead take appropriate actions to address them (Speer, 2012). When citizens connect with government through public participation initiatives, they are more likely to believe that they are receiving relevant policy information. People who participate grow more self-reliant and rely less on others. People would not rely on the government to solve all their problems, but instead would take appropriate actions to address their concerns. It also helps with the evaluation and measurement of development programs. Community participation results in improved delivery of public goods and services, better maintained community assets, and a more educated and engaged population.

Chapter Summary

The data collected from respondents in the study has been analyzed in this chapter. It began with an examination of respondents' bio data (which were the respondents' background was based on their sex, age group, level of education and so on), followed by an analysis of responses to the research questions. A sample size of 187 cases was returned at the end of the survey. Descriptive data analysis including frequencies, percentages, mean, and standard deviation using SPSS version 26, were used for the analysis. Various constructs in the research were investigated. The constructs were on level of participation, drivers or facilitators of community participation, obstacles to community participation and strategies to overcome obstacles to community participation.

CHAPTER FIVE

SUMMARY, CONCLUSIONS AND RECOMMENDATIONS

Introduction

This chapter summarizes the study's key findings. A basic conclusion is also offered based on all of the evidence. Recommendations or suggestions that may assist improve community participation in Ghana's solid waste management policy making process at the local governance level in Cape Coast Metropolis based on the results and conclusions presented. Finally, the chapter concludes with a suggestion for future study directions in the topic under consideration.

Summary

The primary purpose of this study was to examine community participation issues with regards to Ghana's solid waste management policy making process at the local governance level in Cape Coast Metropolis. The secondary purposes were to (1) examine the level of participation of community members in the solid waste management policy making process, (2) assess the factors that facilitates the participation of community members in the solid waste management policy making process, (3) investigate the challenges faced by community members in participating in solid waste management policy making, and (4) explore some perceived strategies that can be used to minimise the challenges faced in their participation in the solid waste management policy making process.

The study was to provide researchers, policy makers and the public with the participation mechanism through which they can make decisions for the development of policies and programmes at MMDAs. The study was also to assist the top management at MMDAs to adopt the best practices that could help community members in their role in improving decision making process at the local government level.

A total of 187 respondents were randomly sampled for the study. Questionnaire was employed as instrument for collecting data. The study used IBM SPSS version 26 to analyse the data. Statistical techniques used for the study were frequencies, percentages, means and standard deviations. The study revealed some key issues which are crucial to improving community participation with regards to Ghana's solid waste management policy making process at the local governance level in Cape Coast Metropolis. These key findings were presented under the various research objectives.

- The study revealed that majority of the respondents were unit committee
 members, followed by assembly members, traditional leaders, and those
 in NGO/ solid waste management company.
- 2. Majority of the respondents age were in the ranges of 41 to 50 years, followed by those in age ranges between 31 and 40 years, 18 and 30 years, 60 years and above and 51 and 60 years. This shows that most of the respondents are within the youthful age.
- 3. The study revealed that majority of respondents do not participate in sustainability of community Solid Waste Management programme/projects (49.2% of no participation), Solid Waste Management programme/projects implementation and evaluation (47.1% of no participation), provision of local content in Solid Waste programme/projects Management execution (46.5% of no participation), identification of community's Solid Waste Management

programme/projects (39.6% of no participation) and monitoring of community Solid Waste Management programme/projects (35.8% of no participation). This is supported with low level of participation recording means ranging between 2.09 to 2.53 participatory level on a scale of 5.

- 4. Majority of the respondents added that faith base clean-up exercise (54.5%), clean-up exercise on national sanitation day (45.5%), clean-up exercise during festivals, holidays and so on (36.4%), sensitization of the public or the community on cleaning of the environment (37.4%) and Communal labour (31.6%) are organised occasionally. On the average, clean-up exercise during festivals, holidays, and so on have the high level of frequency of organisation as compared to the others, while faith base clean-up exercise turn to be on the lower side. However, when it comes to participation, it was on the moderate side with mean ranging from 2.17 to 3.50 on a scale of 5.
- 5. Factors that drive or facilitate participation were inclusiveness (mean=4.11), effective implementation of policy and reform (mean=4.03), trust and confidence (mean=3.92), level of awareness (mean=3.88), support from community (mean=3.87), willingness on the side of the community (mean=3.85), use of law and regulation (mean=3.69), innovations (mean=3.69), capacity building and training (mean=3.68) and ownership of solid waste management infrastructure by the community (mean=3.63).
- 6. Again, it was revealed that the obstacles hindering community participation in the solid waste management policy making process at

the local governance level were politicization of issues concerning waste management (mean=4.49), weak legal framework to support community participation (mean=4.33), political interference in the solid waste management policy making process (mean=4.23), decision makers' fear of losing influence and power (mean=4.21), lack of funds to support community participation (mean=4.17), lack of community participating in decision making on solid waste management (mean=3.87), lack of citizens' awareness on solid waste management issues (mean=3.77), resistance to change (mean=3.65) and change in leadership (mean=3.56).

7. Moreover, the strategies suggested by the respondents to be used to minimize the challenges faced in the participation in the solid waste management policy making process were solid waste management should be part of curriculum at all levels of education (mean=4.69), educating of citizens on solid waste management issues (mean=4.50), community participation in solid waste management should be backed by law (mean=4.38), decision makers should have confidence in the participation processes (mean=4.23), there should be capacity building for community members to engage (mean=4.21), continuity in leadership (mean=3.96), provision of funds to support community participation (mean=3.95), reaching out to all types of community members using appropriate means (mean=3.91), identifying appropriate time for solid waste management activities (mean=3.83) and single authority for solid management activities (mean=3.09). Other strategies that were revealed but have low impact were communication should

consider diversity in language (mean=2.98), developing solid waste management programmes to suit different cultures (mean=2.75) and provision of means of transportation to decision-making centres (mean=2.27).

Conclusions

A range of conclusions may be derived from the study's findings. It was identified that the level of participation of community members in the solid waste management policy making process is very low as majority do not participate in the solid waste management programme/projects implementation, execution, monitoring and evaluation processes. Again, solid waste management activities like clean-up exercise on national sanitation day, clean-up exercise during festivals, holidays and so on, sensitization of the public or the community on cleaning of the environment, communal labour are organised occasionally with moderate level of participation of the community members.

It was identified that the factors that facilitates the participation of community members in the solid waste management policy making process were inclusiveness, effective implementation of policy and reform, trust and confidence, level of awareness, support from community, willingness on the side of the community, use of law and regulation, innovations, capacity building and training and ownership of solid waste management infrastructure by the community.

The challenges faced by community members in participating in solid waste management policy making were politicization of issues concerning waste management, weak legal framework to support community participation, political interference in the solid waste management policy making process,

decision makers' fear of losing influence and power, lack of funds to support community participation, lack of community participating in decision making on solid waste management, lack of citizens' awareness on solid waste management issues, resistance to change and change in leadership.

Finally the perceived strategies that can be used to minimise the challenges faced in their participation in the solid waste management policy making process were inclusion of solid waste management as part of curriculum at all levels of education, educating of citizens on solid waste management issues, community participation in solid waste management should be backed by law, decision makers should have confidence in the participation processes, there should be capacity building for community members to engage, continuity in leadership, provision of funds to support community participation, reaching out to all types of community members using appropriate means, identifying appropriate time for solid waste management activities and single authority for solid management activities.

Recommendations

Based on the results and conclusions of this study, a variety of measures might be implemented to ensure that community engagement in Ghana's solid waste management policy making process at the local governance level improves. The following recommendations are made:

1. The study recommends that management of the assembly should be trust worthy in carrying out their duties and promises on the various projects in the community. This will build the trust and confidence the community members have in their representative to enhance community participation in the solid waste management policy making process.

2. Again, the study recommends that the Metropolitan assembly should take the sensitization and education of the general public serious. This will help increase the level of participation of community members. The assembly should also strategies to engage the community thorough in the solid waste management policy making process, so when laws are enforced, people would adhere to it.

Future Research

Further studies should be conducted to examine factors related to ineffective implementation of solid waste management policies. Further study to examine the direct influence of the independent variables on the ineffective implementation of solid waste management policies with community participation being an intervening variable should be recommended to buttress fully the existing policies guiding the solid waste management policy making process as this is lacking in the present study. This study can be replicated in other areas where features of solid waste management policy making process may vary. It can also be extended to cover the whole country, Ghana.

NOBIS

REFERENCES

- Addae-Boahene, A. (2007). Ghana: aid effectiveness and the education sector: implications for civil society. *Accra: Alliance*.
- Adubofour, K., Obiri-Danso, K., & Quansah, C. (2013). Sanitation survey of two urban slum Muslim communities in the Kumasi metropolis, Ghana. *Environment and Urbanization*, 25(1), 189-207.
- Adubofour, M. (2010). The relationship between perceived ethnic discrimination and ethnic identity exploration as mediated by ethnic identity crisis. Unpublished Master's thesis, University of Tromsø, Norway
- Alesina, A., & La Ferrara, E. (1999). Who trusts others?. *Journal of public economics*, 85(2), 207-234.
- Alonso, P. L., Brown, G., Arevalo-Herrera, M., Binka, F., Chitnis, C., Collins, F., ... & Tanner, M. (2011). A research agenda to underpin malaria eradication. *PLoS Med*, 8(1), e1000406.
- Althaus, C., Bridgman, P., & Davis, G. (2020). The Australian policy handbook:

 A practical guide to the policy-making process. Routledge.
- Amoah, S. T., & Kosoe, E. A. (2014). Solid waste management in urban areas of Ghana: issues and experiences from Wa. *Journal of Environment Pollution and Human Health.* 2 (5). 110-117.
- Anderson, T. (2003). Getting the mix right again: An updated and theoretical rationale for interaction. *The International Review of Research in Open and Distributed Learning*, 4(2).

- Anschütz, J. (1996). Community-based solid waste management and water supply projects: problems and solutions compared. *Urban Waste Expertise Programme (UWEP), Community Participation in Waste Management* (UWEP Working Document No, 2). Netherlands Agency for International Cooperation (DGIS).
- Antwi, E. O. (2019). Collection of Municipal Soild Waste in Ghana: a case of Public-Private-Partnership in Accra Metropolitan Assembly.

 Unpublished master's thesis. Vaasan Ammattikorkeakoulu University of Applied Sciences. Vaasa, Finland.
- Aref, F., & Ma'rof, R. (2009). Assessing the Level of Community Participation as a Component of Community Capacity Building for Tourism Development. *European Journal of Scientific Research*, 8(1), 68-75.
- Aref, F., & Redzuan, M. (2009). Assessing the Level of Community

 Participation as a Component of Community Capacity Building for

 Tourism Development. *Journal of Scientific Research*, 28(3), 443-450.
- Arnstein, S. R. (1969). A ladder of citizen participation. *Journal of the American Institute of planners*, 35(4), 216-224.
- Arnstein, S. R. (1969). A ladder of citizen participation. *Journal of the American Institute of planners*, 35(4), 216-224.
- Arnstein, S.R. (1969). A ladder of citizen participation. *Journal of the American Institute of planners*, 35(4), 216-224.
- Axelrod, J., & Reisine, T. D. (1984). Stress hormones: their interaction and regulation. *Science*, 224(4648), 452-459.

- Ayee, J., & Crook, R. (2003). Toilet wars: urban sanitation services and the politics of public-private partnerships in Ghana (Working paper series, 213). Brighton: IDS.
- Bachrach, P., & Baratz, M. S. (1962). Two faces of power. *The American political science review*, 56(4), 947-952.
- Baku, Joshua J. K., & Dominic K. Agyeman. (1997). Effects of Community

 Participation on Access and Quality of Education in Four African

 Countries: The Ghana Experience. Paris: UNESCO.
- Bamberger, M., & Prinz, B. (1986). Determination of heat transfer coefficients during water cooling of metals. *Materials Science and Technology*, 2(4), 410-415.
- Bardach, E. (1976). Policy termination as a political process. *Policy Sciences*, 7(2), 123-131.
- Bardach, E. (1977). The implementation game: What happens after a bill becomes a law. MIT Press. MA: Cambridge.
- Bauer, D. J. (2006). Computational tools for probing interactions in multiple linear regression, multilevel modelling, and latent curve analysis. *Journal of educational and behavioural statistics*, 31(4), 437-448.
- Baumgartner, F. R., & Jones, B. D. (1991). Agenda dynamics and policy subsystems. *The journal of Politics*, 53(4), 1044-1074.
- Becker, R., Saalfeld, T., Döring, H., & Hallerberg, M. (2004). Patterns of

 Parliamentary Behaviour: Passage of Legislation Across Western

 Europe. Routledge.

- Benson, D. L., Schnapp, L. M., Shapiro, L., & Huntley, G. W. (2000). Making memories stick: cell-adhesion molecules in synaptic plasticity. *Trends in cell biology*, *10*(11), 473-482.
- Biller, R. P. (1976). On tolerating policy and organizational termination: Some design considerations. *Policy Sciences*, 7(2), 133-149.
- Birkland, T. A. (2001). Scientists and coastal hazards: opportunities for participation and policy change. *Environmental Geosciences*, 8(1), 61-67.
- Black, D. (1948). On the rationale of group decision-making. *Journal of political economy*, 56(1), 23-34.
- Bohman, J. (2005). *Critical theory*. Retrieved from https://plato.stanford. edu/entries/critical theory/?utm_source=mandiner&utm_medium=link &utm_campaign=mandiner_202108#Bib
- Boholm, Å., Corvellec, H., & Karlsson, M. (2012). The practice of risk governance: lessons from the field. *Journal of risk research*, 15(1), 1-20.
- Botes, L., & Van Rensburg, D. (2000). Community participation in development: nine plagues and twelve commandments. *Community development journal*, 35(1), 41-58.
- Bovens, M., Schillemans, T., & Hart, P. T. (2008). Does public accountability work? An assessment tool. *Public administration*, 86(1), 225-242.
- Braimah, I., & Filmua, N. (2011). Community Ownership and Management of Water and Sanitation Facilities: Issues and Prospects in the Nadowli District of the Upper West Region of Ghana. *Journal of Sustainable Development in Africa*, 13(3), 74-87.

- Braimah, I., Amponsah, O., & Asibey, M. O. (2016). The effectiveness of the local management systems of rural water facilities for sustainable service delivery: a case study of the Sekyere East District, Ghana. Sustainable Water Resources Management, 2(4), 405-418.
- Bräuninger, T., Debus, M., & Müller, J. (2009, April). Estimating hand-and computer-coded policy positions of political actors across countries and time. In *Conference of the Midwest Political Science Association*, *Chicago*. pp. 2-5.
- Brett, J. (2003). Australian liberals and the moral middle class: From Alfred Deakin to John Howard. Cambridge University Press.
- Brotosusilo, A., Nabila, S. H., Negoro, H. A., & Utari, D. (2020). The level of individual participation of community in implementing effective solid waste management policies. *Global Journal of Environmental Science and Management*, 6(3), 341-354.
- Buchanan, J. M. (1962). The relevance of Pareto optimality. *Journal of conflict* resolution, 6(4), 341-354.
- Burns-Lynch, B., & Musa, E. B. (2016). An empirical study of the relationship between community participation, recovery, and quality of life of individuals with serious mental illnesses. *The Israel journal of psychiatry and related sciences*, 53(1), 46.
- Choguill, M. B. G. (1996). A ladder of community participation for underdeveloped countries. *Habitat international*, 20(3), 431-444.
- Cleaver, F. (1999). Paradoxes of participation: questioning participatory approaches to development. *Journal of International Development: The Journal of the Development Studies Association*, 11(4), 597-612.

- Cleaver, F. (2001). Institutional bricolage, conflict and cooperation in Usangu, Tanzania. *IDS bulletin*, 32(4), 26-35.
- Cobb, R., Ross, J. K., & Ross, M. H. (1976). Agenda building as a comparative political process. *The American political science review*, 70(1), 126-138.
- Cohen, J. M., & Uphoff, N. T. (1980). Participation's place in rural development: seeking clarity through specificity. *World development*, 8(3), 213-235.
- Cohen, M. D., March, J. G., & Olsen, J. P. (1972). A garbage can model of organizational choice. *Administrative science quarterly*, 1-25.
- Copus, C. (2010). The councillor: governor, governing, governance and the complexity of citizen engagement. *The British Journal of Politics & International Relations*, 12(4), 569-589.
- Corbridge, S., & Kumar, S. (2002). Community, corruption, landscape: tales from the tree trade. *Political Geography*, 21(6), 765-788.
- Creswell, J. W., & Clark, V. L. P. (2017). Designing and conducting mixed methods research. Sage publications.
- Dakpallah, T. A. G. (2011). Slum improvement in Ghana: The study of Aboabo and Asawase in Kumasi. Unpublished Doctoral's dissertation, Department of Planning, College of Architecture and Planning, Kwame Nkrumah University of Science and Technology, Kumasi Ghana
- Danz principle, (2009). From the religious a priori to intending the absolute:

 Reflections on the methodological principles in Otto and Tillich against the backdrop of their historical problematic. *HTS Theological Studies*, 69(1), 1-4.

- Dapilah, A. (2011). Community participation in the provision of quality basic education in the Lawra district of the upper west region. Unpublished Doctoral's dissertation, University of Cape Coast, Cape Coast, Ghana.
- Dasgupta, P., & Mäler, K. G. (1990). The environment and emerging development issues. *The World Bank Economic Review*, 4(suppl_1), 101-132.
- Davis, G. F., & Marquis, C. (2005). Prospects for organization theory in the early twenty-first century: Institutional fields and mechanisms. *Organization science*, 16(4), 332-343.
- DeLeon, P. (1978). Public policy termination: An end and a beginning. *Policy Analysis*, 369-392.
- Dhokhikah, Y., Trihadiningrum, Y., & Sunaryo, S. (2015). Community participation in household solid waste reduction in Surabaya, Indonesia. *Resources, Conservation and Recycling*, 102, 153-162.
- Döring, H. (1995). Parliaments and majority rule in Western Europe.

 Frankfurt: Campus. pp. 223-246.
- Downs, A. (1957). An economic theory of political action in a democracy. *Journal of political economy*, 65(2), 135-150.
- Dukeshire, S. and Thurlow, J. (2002). *Challenges and Barriers to Community**Participation in Policy Development. Retrieved from:

 http://www.ruralnovascotia.ca/documents/policy/challenges%20and%2

 *Obarriers.pdf. Date accessed 13 March 2021.
- Dunleavy, J. E., & Dunleavy, G. W. (1991). *Douglas Hyde: a maker of modern Ireland*. University of California Press.

- Dunleavy, P. (1991). Democracy in Britain: A health check for the 1990s. *British Elections & Parties Yearbook*, *I*(1), 26-47.
- Duţu, A., & Diaconu, M. (2017). Community participation for an open public administration: Empirical measurements and conceptual framework design. *Cogent Business & Management*, 4(1), 1287980.
- DWAF (2005) The Development of a National Water Resources Classification

 System (Inception report). Department of Water Affairs and Forestry,

 Pretoria, South Africa.
- Dye, S. F. (2005). The pathophysiology of patellofemoral pain: a tissue homeostasis perspective. *Clinical Orthopaedics and Related Research*, 436, 100-110.
- Elder, C. D., & Cobb, R. W. (1983). *The political uses of symbols*. Longman Publishing Group.
- Essuman, A. A., & Ringdal, K. (2002). *A multilevel analysis of rural-urban inequalities in basic education in Ghana*. RC28 Spring Meeting in Brno-Czech Republic.
- Fabbrini, S., & Donà, A. (2003). Europeanisation as Strengthening of Domestic Executive Power? The Italian Experience and the Case of the Legge Comunitaria. *Journal of European Integration*, 25(1), 31-50.
- Ferrer, L. (1988). Skin lesions in canine leishmaniasis. *Journal of Small Animal Practice*, 29(6), 381-388.
- Fischer, F., & Miller, G. J. (Eds.). (2017). *Handbook of public policy analysis: theory, politics, and methods*. Routledge.

- Foddy, M., & Crundall, I. (1993). A field study of social comparison processes in ability evaluation. *British journal of social psychology*, 32(4), 287-305.
- Fung, A. (2015). Putting the public back into governance: The challenges of citizen participation and its future. *Public Administration Review*, 75(4), 513-522.
- Gautam, R., & Herat, S. (2000). Environmental issues in Nepal and solving them using the cleaner production approach. *Journal of Cleaner Production*, 8(3), 225-232.
- Gerston, L. N. (2004). Immigration in California: Conflict, Confluence, and Controversy. *Mediterranean Quarterly*, 15(4), 57-71.
- Geva-May, I. (2004). Riding the wave of opportunity: Termination in public policy. *Journal of Public Administration Research and Theory*, 14(3), 309-333.
- Green-Pedersen, C. (2007). The growing importance of issue competition: The changing nature of party competition in Western Europe. *Political studies*, 55(3), 607-628.
- Grossman, S. J., & Hart, O. D. (1983). Implicit contracts under asymmetric information. *The Quarterly Journal of Economics*, 123-156.
- Haas, P. M. (1992). Introduction: epistemic communities and international policy coordination. *International organization*, 1-35.
- Hall, P. A. (1993). Policy paradigms, social learning, and the state: the case of economic policymaking in Britain. *Comparative politics*, 275-296.
- Hammond, K. J. (1990). Case-based planning: A framework for planning from experience. *Cognitive science*, 14(3), 385-443.

- Hammond, T. H., & Knott, J. H. (1996). Who controls the bureaucracy?:

 Presidential power, congressional dominance, legal constraints, and bureaucratic autonomy in a model of multi-institutional policymaking. *The Journal of Law, Economics, and Organization*, 12(1), 119-166.
- Harriet, T., Poku, K., & Emmanuel, A. K. (2013). An assessment of traffic congestion and its effect on productivity in urban Ghana. *International Journal of Business and Social Science*, 4(3).
- Harvey, P., & Reed, B. (2004). Rural water supply in Africa: Building blocks for handpump sustainability. WEDC, Loughborough University.
- Hayes, B. (2001). Empirical tests of the gradual learning algorithm. *Linguistic* inquiry, 32(1), 45-86.
- Haynes, T. W., Hedetniemi, S., & Slater, P. (1998). Fundamentals of domination in graphs. CRC press.
- Heiskanen, E., Johnson, M., Robinson, S., Vadovics, E., & Saastamoinen, M. (2010). Low-carbon communities as a context for individual behavioural change. *Energy Policy*, 38(12), 7586-7595.
- Heyd, H., & Neef, A. (2004). Participation of local people in water management: Evidence from the Mae Sa watershed, northern Thailand.

 Intl Food Policy Res Inst.
- Hille, P. (2006). 'It's the Bureaucracy, Stupid' The Implementation of the Acquis Communautaire in EU Candidate Countries, 1999-2003. *European Union Politics*, 7(4), 531-552.
- Hillier, L., & Foddy, M. (1993). The role of observer attitudes in judgments of blame in cases of wife assault. *Sex Roles*, 29(9-10), 629-644.

- Hoek-Smit, M. C. (1982). Subsidizing Housing Finance for the Poor Marja C. Hoek-Smit.
- Howlett, M. and M. Ramesh (2003). Studying Public Policy: Policy Cycles and Policy Subsystems, Toronto, Oxford University Press
- Hupe, P., & Hill, F. (2005). Serving many masters: Public accountability in private policy implementation. *Governance*, *31*(2), 299-319.
- Hutton, G., & Chase, C. (2016). The knowledge base for achieving the sustainable development goal targets on water supply, sanitation and hygiene. *International journal of environmental research and public health*, 13(6), 536.
- Jain, V., Chari, R., Maslovitz, S., Farine, D., Bujold, E., Gagnon, R., ... & Sanderson, F. (2015). Guidelines for the management of a pregnant trauma patient. *Journal of Obstetrics and Gynaecology Canada*, 37(6), 553-571.
- Janda, L. H., & O'Grady, K. E. (1980). Development of a sex anxiety inventory. *Journal of Consulting and Clinical Psychology*, 48(2), 169.
- John, J. P. (2006). Towards IP geolocation using delay and topology measurements. In *Proceedings of the 6th ACM SIGCOMM conference on Internet measurement* (pp. 71-84).
- Jones, B. D., & Baumgartner, F. R. (2004). Representation and agenda setting. *Policy Studies Journal*, 32(1), 1-24.
- Kamuiru, J. K. (2014). Factors Influencing Community Participation in Project
 Planning In Kenya. A Case Study of Mbucana Water Dam Project,
 Kiambu County. Strategic Journal of Business & Change Management,
 1(2).

- Kar, T. K. (2005). Stability analysis of a prey-predator model incorporating a prey refuge. Communications in Nonlinear Science and Numerical Simulation, 10(6), 681-691.
- Karl, T. (2000). An introduction to trends in extreme weather and climate events: observations, socioeconomic impacts, terrestrial ecological impacts, and model projections. *Bulletin of the American Meteorological Society*, 81(3), 413-416.
- Kilasim, S. J. (2016). Local Participation and Sustainable Community Water

 Management in Peri-Urban Areas of the Greater Accra Region,

 Ghana (Doctoral dissertation, University of Ghana).
- Kim, H. S. (2008). Culture and social support. *American psychologist*, 63(6), 518.
- Kim, H., & Zakour, M. (2017). Disaster preparedness among older adults:

 Social support, community participation, and demographic characteristics. *Journal of Social Service Research*, 43(4), 498-509.
- Kingdon, J. B., & Ferland, G. J. (1995). Collisional effects in He I: an observational analysis. *The Astrophysical Journal*, 422(2), 714.
- Knill, C., & Tosun, J., (2008), *Policy Making, Working Paper 01/2008*,
 University of Konstanz, Germany: Also published as: Christoph
 Knill/Jale Tosun: Policy Making. In: Daniele Caramani (ed.),
 Comparative Politics. Oxford University Press, 2008, pp. 495-519
- Koasa-ard, M., Rayanakorn, K., Cheong, G., White, S., Johnson, C. A., & Kangsin, P. (1998). Toward public participation in Mekong river basin development:(Final Report). *Natural Resources and Environment*

- Programme. Bangkok. Thailand Development Research Institute (TDRI).
- Korkor, J. Y. (2003). Course Manual for District Assembly Memebers. *Aspirants, Kwame Nkrumah University for*.
- Koul, O. N. (1997). *Kashmiri: A cognitive-descriptive grammar*. Psychology Press.
- Kumar, S. (2002). Does "participation" in common pool resource management help the poor? A social cost–benefit analysis of joint forest management in Jharkhand, India. *World Development*, *30*(5), 763-782.
- Kumar, V. (2000). *International marketing research* (pp. 225-226). Upper Saddle River, NJ: Prentice Hall.
- Kwarteng, A. (2017). Changing Pattern of Estate Housing Development in the

 Cape Coast Metropolis. Retrieved from https://www.researchgate.

 net/publication/320677400_CHANGING_PATTERN_OF_ESTATE_

 HOUSING_DEVELOPMENT_IN_THE_CAPE_COAST_METROPO

 LIS/figures
- Latham, R. A. (1956). The development, structure and growth pattern of the human mid-palatal suture. *Journal of anatomy*, 108(Pt 1), 31.
- Laver, M., & Hunt, W. B. (1992). *Policy and party competition*. Routledge, New York
- Lipsky, M. (1971). Street-level bureaucracy and the analysis of urban reform. *Urban affairs quarterly*, 6(4), 391-409.
- Lowi, T. J. (1972). Four systems of policy, politics, and choice. *Public administration review*, 32(4), 298-310.

- Majale, M. (2008). Employment creation through participatory urban planning and slum upgrading: The case of Kitale, Kenya. *Habitat International*, 32(2), 270-282.
- Malau, B.S.L. (2018). Penutupan TPA Cipayung di Depok Direncanakan Tahun Depan. Warta Kota.
- Mansuri, G., & Rao, V. (2004). Community-based and-driven development: A critical review. *The World Bank Research Observer*, 19(1), 1-39.
- Marczyk, G., DeMatteo, D., & Festinger, D. (2005). Essentials of research design and methodology. John wiley & sons, Inc..
- Marin, B., & Mayntz, R. (1991). *Policy networks: Empirical evidence and theoretical considerations*. Frankfurt a. M.: Campus Verlag.
- Mariwah, S. (2018). Sanitation: the neglected Siamese twin of water in achieving the millennium development goals (MDGs) in Ghana. *GeoJournal*, 83(2), 223-236.
- Marsden, D., & Oakley, P. (1991). Future issues and perspectives in the evaluation of social development. *Community Development Journal*, 26(4), 315-328.
- Martin, B. C., & Richards, M. B. (1995). Mitochondrial portraits of human populations using median networks. *Genetics*, *141*(2), 743-753.
- Mathbor, G. M. (1990). People's participation in Upazila rural development activities: Problems and prospects. *Dhaka, Bangladesh: Social Science Research Council, Ministry of Planning, Government of Bangladesh.*
- Mayntz, R. (1977). Struktur und Leistung von Beratungsgremien: Ein Beitrag zur Kontingenztheorie der Organisation. *Soziale Welt*, 28(H. 1/2), 1-15.
- Mayntz, R. (1979). Regulative Politik in der Krise? (pp. 55-81). Campus Verl..

- Mazey, S., & Richardson, J. (2001). Institutionalizing promiscuity:

 Commission-interest group relations in the European Union. *The*institutionalization of Europe, 71-93.
- Mazmanian, D. A., & Sabatier, P. A. (1983). *Implementation and public policy*.

 Scott Foresman.
- McAllister, J. (2015). Factors influencing solid-waste management in the developing world. Unpublished Master's thesis. Department of Environment and Society, Utah State University.
- McCombs, M. (2004). A look at agenda-setting: Past, present and future. *Journalism studies*, 6(4), 543-557.
- McCombs, M. E., & Shaw, D. L. (1972). The agenda-setting function of mass media. *Public opinion quarterly*, *36*(2), 176-187.
- Meier, P. (2000). Apoptosis in development. Nature, 407(6805), 796-801.
- Midgley, J., Hall, A., Hardiman, M., & Narine, D. (1986). Community participation, social development and the state. Methuen.
- Miezah, K, Obiri-Danso, K., Kádár, Z., Fei-Baffoe, B. & Mensah, M. Y. (2015)

 Municipal solid waste characterization and quantification as a measure towards effective waste management in Ghana. *Waste Manag*.
- Mills, C. W. (1956). The Power Elite. [On the Ruling Groups in the United States.]. Oxford University Press.
- Mosse, D. (2001). 'People's knowledge', participation and patronage:

 operations and representations in rural development (pp. 16-35). Zed

 Books.
- Mueller, D. C. (2003). Public choice III. Cambridge University Press.

- Mulwa, F. W. (2008). *Demystifying participatory community development* (4th ed.). Nairobi: Zapf Chancery Publishers.
- Munck, G. L. (2001). The regime question: Theory building in democracy studies. *World Politics*, 119-144.
- Nanda, S., Rivas, A., Trochim, W., & Deshler, J. (2000). Emphasis on validation in research: A meta-analysis. *Scientometrics*, 48(1), 45-64.
- Ndreu, A. (2016). The definition and importance of local governance. *Social* and *Natural Sciences Journal*, 10(1).
- Nelson, N., & Wright, S. (1995). *Power and participatory development: Theory and practice*. ITDG Publishing.
- Nickson, A., & Vargas, C. (2002). The limitations of water regulation: The failure of the Cochabamba concession in Bolivia. *Bulletin of Latin American Research*, 21(1), 99-120.
- Nwadinigwe, I. P.. (2005). The impact of emotional intelligence on academic achievement of senior secondary school students in Lagos,

 Nigeria. *Journal of Emerging Trends in Educational Research and Policy Studies*, 3(4), 395-401.
- Oakley, P. (1995). People's participation in development projects (Vol. 7).

 Oxford: Intrac.
- Odonkor, S. T., & Sallar, A. M. (2021). Correlates of household waste management in Ghana: implications for public health. *Heliyon*, 7(11), e08227.
- Ogwueleka, T. (2009). Municipal solid waste characteristics and management in Nigeria. *Journal of Environmental Health Science & Engineering*, 6(3), 173-180.

- Penner, G. B., Aschenbach, J. R., Gabel, G., & Oba, M. (2006). Evaluation of a continuous ruminal pH measurement system for use in noncannulated small ruminants. *Journal of animal science*, 87(7), 2363-2366.
- Permana, A. S., Towolioe, S., Abd Aziz, N., & Ho, C. S. (2015). Sustainable solid waste management practices and perceived cleanliness in a low income city. *Habitat International*, 49, 197-205.
- Pralle, S. B. (2006). *Branching out, digging in: Environmental advocacy and agenda setting*. Georgetown University Press.
- Pressman, J. L., & Wildavsky, A. B. (1973). How great expectations in Washington are dashed in Oakland. University of California: Berkeley, LA, USA.
- Pretty, J. N. (1995). Regenerating agriculture: policies and practice for sustainability and self-reliance. Earthscan Publications.
- Quartey, S. M., & Awoyemi, M. O. (2002). Research methodology in education. *K* "N: AB Ltd. Accra, Ghana
- Rahman, M. A. (1993). People's Self-development. *Perspectives on Participatory Action Research*, 315-335.
- Rapoport, A., Chammah, A. M., & Orwant, C. J. (1996). *Prisoner's dilemma: A study in conflict and cooperation* (Vol. 165). University of Michigan press.
- Reich, D. (2018). Who we are and how we got here: Ancient DNA and the new science of the human past. Oxford University Press.
- Reid, N. (2000). The theory of the design of experiments. CRC Press.
- Rifkin, S. B., & Pridmore, P. (2001). Partners in planning: information, participation and empowerment. London: Macmillan.

- Roseland, M. (2010). Bridging sustainability and the social economy:

 Achieving community transformation through local food initiatives.

 Critical Social Policy, 31(2), 308-324.
- Salako, O. A., & Ajibade, O. E. (2019). Analysing accountability and transparency as major tools for local government administration in Nigeria: A study of Yewa south local government. *Journal of Public Administration, Finance and Law*, 15, 78-87.
- Samah, A. A., & Aref, F. (2009). People's participation in community development: A case study in a planned village settlement in Malaysia. *World Rural Observations*, 1(2), 45-54.
- Sandelowski, M. (2010). What's in a name? Qualitative description revisited. *Research in nursing & health*, 33(1), 77-84.
- Sanderson, E. W., Jaiteh, M., Levy, M. A., Redford, K. H., Wannebo, A. V., & Woolmer, G. (2002). The human footprint and the last of the wild: the human footprint is a global map of human influence on the land surface, which suggests that human beings are stewards of nature, whether we like it or not. *BioScience*, *52*(10), 891-904.
- Sanoff, A. P. (2000). Creating a masterpiece at Olin College. *ASEE Prism*, 10(1), 20.
- Schafft, K. A., & Greenwood, D. J. (2003). Promises and dilemmas of participation: Action research, search conference methodology, and community development. *Community Development*, *34*(1), 18-35.
- Schattschneider, E. E., & Pearson, S. A. (2017). *Party government: American government in action*. Routledge.

- Schillemans, T. (2008). Accountability in the shadow of hierarchy: The horizontal accountability of agencies. *Public Organization Review*, 8(2), 175.
- Seik, F. T. (1997). Recycling of domestic waste: early experiences in Singapore. *Habitat International*, 21(3), 277-289.
- Sheng, Y. P., & Villaret, C. (1989). Modeling the effect of suspended sediment stratification on bottom exchange processes. *Journal of Geophysical Research: Oceans*, 94(C10), 14429-14444.
- Shepsle, K. A., & Bonchek, M. S. (1997). Analyzing Politics: Rationality. *BEHAVIOR*, and *Institutions*, 308.
- Shepsle, K. A., & Weingast, B. R. (1987). The institutional foundations of committee power. *The American Political Science Review*, 85-104.
- Shukor, F. S. A., Mohammed, A. H., Sani, S., & Awang, M. (2011). A review of the success factors for community participation in solid waste management. Paper presented at the Proceeding of International Conference on Management (ICM, 2011). Penang, Malaysia. WSP, 2012
- Silverman, M. M. (2006). Warning signs for suicide: Theory, research, and clinical applications. *Suicide and Life-Threatening Behavior*, 36(3), 255-262.
- Simon, H. A. (1955). A behavioral model of rational choice. *The quarterly journal of economics*, 69(1), 99-118.
- Smith, V. L. (1998). The two faces of Adam Smith. *Southern economic journal*, 2-19.

- Smith-Asante. E. (2015). *Ghana world's 7th dirtiest country*. Retrieved from https://www.graphic.com.gh/features/features/ghana-world-s-7th-dirtiest-country.html
- Speer, J. (2012). Participatory governance reform: a good strategy for increasing government responsiveness and improving public services?. *World development*, 40(12), 2379-2398.
- Stone, P. (2005). Reinforcement learning for robocup soccer keepaway. *Adaptive Behavior*, 13(3), 165-188.
- Takyi, H., Anin, E. K., & Asuo, Y. K. (2014). The challenges of effective community participation in district education strategic planning and implementation process in the Salaga Town Council of Ghana.


 International Journal of Business and Social Research, 4(2), 40-49.
- Takyi, H., Emmanuel, K. A., & Yussif, K. A. (2013). The level of stakeholder's participation in the district education strategic planning towards quality basic education: the case of salaga town council of Ghana. *International Journal of Humanities and Social Science*, 3(14), 95-102.
- TARIFE, C. E. (1973). ECONOMIC COMMISSION FOR LATIN AMERICA.
- Taylor, J. B. (2007). *Housing and monetary policy* (No. w13682). National Bureau of Economic Research.
- Thomas, J. (1993). Doing critical ethnography (Vol. 26). Sage.
- Timmermans, A., & Scholten, P. (2006). The political flow of wisdom: science institutions as policy venues in The Netherlands. *Journal of European Public Policy*, *13*(7), 1104-1118.

- Tjahjono, H., Bisri, M., & Ganis, E. (2014). Public participation towards the formulation of environment-friendly city policy in Tulungagung. *Int J Appl Soc*, 4(3), 74-81.
- Trevor, J. L., Lykke, K. R., Pellin, M. J., & Hanley, L. (1998). Two-laser mass spectrometry of thiolate, disulfide, and sulfide self-assembled monolayers. *Langmuir*, *14*(7), 1664-1673.
- Truman, D. B. (1951). The governmental process: Political interests and public opinion.
- Tsebelis, G. (1995). Decision making in political systems: Veto players in presidentialism, parliamentarism, multicameralism and multipartyism. *British journal of political science*, 289-325.
- Tsebelis, G., Money, J., & Jeannette, G. M. (1997). *Bicameralism*. Cambridge University Press.
- Uphoff, N., & Langholz, J. (1998). Incentives for avoiding the tragedy of the commons. *Environmental Conservation*, 251-261.
- Van Deth, J. & Newton, A. (Eds.). (2007). Citizenship and involvement in European democracies: A comparative analysis (Vol. 17). Routledge.
- Veenstra, T. T., Lammerink, T. S., Elwenspoek, M. C., & van den Berg, A. (1999). Characterization method for a new diffusion mixer applicable in micro flow injection analysis systems. *Journal of Micromechanics and Microengineering*, 9(2), 199.
- Walgrave, S., & Van Aelst, P. (2006). The contingency of the mass media's political agenda setting power: Toward a preliminary theory. *Journal of communication*, 56(1), 88-109.

- Wasike, W. W. (2010). The role of participatory communication in poverty alleviation: A case of fours CBOs in Korogocho. Unpublished master's thesis. Daystar University, Nairobi.
- Wegrich, K., & Jann, W. (2006). Theories of the policy cycle. *Handbook of public policy analysis*, 43-62.
- Weil, M., & Gamble, D. N. (1995). Community practice models. *Encyclopedia* of social work, 1, 483-494.
- Weingast, B. R., Shepsle, K. A., & Johnsen, C. (1981). The political economy of benefits and costs: A neoclassical approach to distributive politics. *Journal of political Economy*, 89(4), 642-664.
- Weyland, K. (2004). Neoliberalism and democracy in Latin America: A mixed record. *Latin American Politics and Society*, 46(1), 135-157.
- Whitmore, E., & Wilson, M. (1997). Accompanying the process: Social work and international development practice. *International Social Work*, 40(1), 57-74.
- Wildavsky, A. B. (1964). Politics of the budgetary process. *AGRIS*. pp 201-209 Wilson, S. S. (1973). Bicycle technology. *Scientific American*, 228(3), 81-91.
- Windhoff-Héritier, A. (1980). "Policy "und "Politics "–Wege und Irrwege einer politikwissenschaftlichen Policy-Theorie. *Politische Vierteljahresschrift*, 24(4), 347-360.
- Wisdom, J., & Creswell, J. W. (2013). Mixed methods: integrating quantitative and qualitative data collection and analysis while studying patient-centered medical home models. *Rockville: Agency for Healthcare Research*

- World Bank. (2012). *Local and community driven development*. Washington, DC: The World Bank.
- Yang, F., & Ott, H. K. (2016). What motivates the public? The power of social norms in driving participation with oragnisations. *Public Relations Review*, 42(5), 832–842.
- Yang, K., & Callahan, K. (2007). Citizen involvement efforts and bureaucratic responsiveness: Participatory values, stakeholder pressures, and administrative practicality. *Public administration review*, 67(2), 249-264.
- Yang, W., Lee, J. Y., & Nowotny, M. (2006). Making and breaking nucleic acids: two-Mg2+-ion catalysis and substrate specificity. *Molecular cell*, 22(1), 5-13.
- Yebra, J. M. (2003). A vueltas con la caducidad en los procedimientos sancionadores. *Rev. Juridica de Castilla & Leon*, 1, 213.
- Zakianis, Z., Koesoemawardani, P., Fauzia, S., Asror, M. M., & Ferliana, E. (2018). The citizens' participation of household solid waste management and monitoring of household solid waste separation in Kelurahan Abadijaya, Kecamatan Sukmajaya, Depok. ASEAN J. of Community Engagement. 2(2).

NOBIS



APPENDIX A

UNIVERSITY OF CAPE COAST

COLLEGE OF HUMANITIES AND LEGAL STUDIES

SCHOOL OF BUSINESS

DEPARTMENT OF MANAGEMENT

QUESTIONNAIRE

I am an MPhil student of University of Cape Coast, who is conducting an academic research on the Topic: "Community Participation in Solid Waste Management Policy Making Process at the Local Government Level in Ghana". The purpose of this research is to examine community participation issues with regards to Ghana's solid waste management policy making process at the local governance level in Cape Coast Metropolis. The information you provide is mainly for academic purposes. I therefore assure you of total confidentiality and anonymity. Please be informed that participation in this study is voluntary.

Thank you

Roseline Nketsiah-Essuon

MPhil Public Policy and Management Student

NOBIS

Please answer the following questions by ticking (\checkmark) in the relevant box or writing in the space provided.

SECTION A: PROFILE OF THE RESPONDENT AND THE FIRM

SECTION A. I	ROPILE OF TI	IE KESI ON	DĽ	MI AND	1111	L I'IIXIVI		
1. What is you	ır gender?			1		2		
			ľ	Male	Female			
2. Please, ho	w old are you?			· .	/	3/4		
18 – 30	31 - 40	41 – 50		51 – 60)	Above	60	
			4 5					
1	2	3	4 5					
3. What is your	occupation?							
Occupation				Tick	k On	e		
Unemployed	mployed							
Student	ıdent							
Employed	loyed							
Self-employed		9				_	4	
Other, please sp	ner, please specify				5			
7	1			P	7	7	<	
4. If working, v	what sector are y	ou in?					7	
Sector		_		Tick	On	e		
Public Sector	10						1	
NGO						/	2	
Private formal	ate formal			THIS D			3	
Private Informa	al	AATA]		4	

Other, please specify

5

5 XXII	1:1	1: 6: 0					
	our highest qu	alification?					
Qualificatio	n		Tic	k One			
No Formal E	Education				1		
Basic Schoo	l Certificate				2		
Senior Schoo	ol Certificate				3		
National Dip	oloma or Certi	ficate			4		
Bachelor's D	Degree and abo	ove			5		
				100			
C 1771	C .1	• • • • • • • • • • • • • • • • • • • •		. N. f			
6. What is na	ame of the con	nmunity you st	ay in Cape Co	past Metropolis?			
7. Please, h	ow long (year	s) have you liv	ed or stayed in	n the community	?		
1-4	5-8	9 -12	13 – 16	Above 16			
1	2	3	4	5			
1	2						
8. Are you a	native of the	community?	7 //				
Response			Tic	k One			
Yes		100			1		
No	100			0/ 7	2		
Don't Know				6	3		
			/				
0 1111 1 0	1 0 11						
		category do be			1		
Classification	ommittee Mem	a la con	110	k One	1		
		ibei			2		
As all Assell	nbly Member		A		3		
		lid Wasts					
	NGO (into So	nu waste		П	4		
Management		ya in the			<i>E</i>		
A member of community	f a Youth Gro	up in ine		Ш	5		
•	e community			П	6		
TAO TOLE III III	c community			_	l O		

Section B: Participation in solid waste management policy at the Local Governance level

10. This section of the questionnaire explores your level of participation in the solid waste management policy making process.

Please indicate your level of participation using the Likert scale provided below:

- 1 = No Participation
- 2 = Rare Participation
- 3 = Moderate Participation
- 4 = High Participation
- 5 = Very High Participation

To what extent do you participate in the following at the local government level?

	1				
Activities	\			_	
The identification of community's Solid	1	2	3	4	5
Waste Management programme/projects				7	
The monitoring of community Solid Waste	1	2	3	4	5
Management programme/projects	4			5	\setminus
The sustainability of community Solid Waste	1	2	3	4	5
Management programme/projects					
Solid Waste Management	1	2	3	4	5
programme/projects implementation					
Provision of local content in Solid Waste	1	2	3	4	5
Management programme/projects execution					
Evaluation of community Solid Waste	1	2	3	4	5
Management programme/projects					

- 11. How often does the following activities, project or programme on solid waste management been organised in the community or at the metropolitan level?
- 1 = Never(N),
- 2 = Almost never (AN),
- 3 = Occasionally/Sometimes (OS),
- 4 = Almost every time (AT),
- 5 = Every time (ET).

Response	1	2	3	4	5
Clean-up exercise on National Sanitation day	1	2	3	4	5
Communal labour	1	2	3	4	5
Occasional Community clean-up exercise	1	2	3	4	5
such as during festivals, holidays, etc					
Faith base clean-up exercise	1	2	3	4	5
Sensitization of the public or the community	1	2	3	4	5
on cleaning of the environment	1				

- 12. How often have you participated in the following project or programme on solid waste management in community or at the metropolitan level?
- 1 = No Participation
- 2 = Rare Participation
- 3 = Moderate Participation
- 4 = High Participation
- 5 = Very High Participation

Response	1	2	3	4	5
Clean-up exercise on National Sanitation day	1	2	3	4	5
Communal labour	1	2	3	4	5
Occasional Community clean-up exercise	1	2	3	4	5
such as during festivals, holidays, etc					
Faith base clean-up exercises	1	2	3	4	5
Voluntary Sensitization of the public or the	1	2	3	4	5
community on cleaning of the environment					

Section C: Factors of Participation

13. This section of the questionnaire explores the factors that drive/facilitate your participation in the solid waste management policy making process.

Please indicate the level of extent using the Likert scale provided below:

- 1 = Very Low Extent (VLE),
- 2 = Low Extent (LE),
- 3 = Moderate Extent (ME),
- 4 = High Extent (HE),
- 5 = Very High Extent (VHE).

To what extent do the following factors drive/facilitate your participation in the solid waste management policy making process at the local governance level?

Factors of Participation	1				
Social-Political			7		
When there is innovation in the community	1	2	3	4	5
participation in solid waste management policy	_/		(~	
making process			1		
When there is effective implementation of a policy	1	2	3	4	5
and reform	X				
When there is adequate funds for the participation	1	2	3	4	5
process					
When there is use of laws and regulations	1	2	3	4	5
Trust					
When there is trust and confidence	1	2	3	4	5

When community can own solid waste management	1	2	3	4	5
infrastructure					
When community can assist in the maintenance of	1	2	3	4	5
solid waste management infrastructure					
Community Awareness					
Health concerns related with solid waste	1	2	3	4	5
management		Ĵ			
When awareness on community participation in	1	2	3	4	5
solid waste management policy making process is	3				
raised					
When there is capacity building and training	1	2	3	4	5
When there is rise of awareness on solid waste	1	2	3	4	5
management risks			ď		
Inclusiveness			/		
When community members are willing to participate	1	2	3	4	5
When community is involved in the solid waste	1	2	3	4	5
management policy making process					
When the community can support effective	1	2	3	4	5
implementation of a solid waste management	1	ý			
project/programme					

Section D: Obstacles to Participation

14. This section of the questionnaire explores the obstacles hindering community participation in the solid waste management policy making process at the local governance level.

Please indicate the level of barrier using the Likert scale provided below:

- 1 = Not a Barrier (1B),
- 2 = Slightly of a Barrier (2B),
- 3 =Somewhat of a Barrier (3B),
- 4 = Moderately a Barrier (4B),
- 5 = Extremely a Barrier (5B).

To what extent do the following are obstacles or barrier to community participation in the solid waste management policy making process at the local governance level?

Obstacles to Participation	4	9		7	
Economic factors	-			X	
Lack of time	1	2	3	4	5
Difficulty to reach out to certain type of community members	1	2	3	4	5
Geographical distance from decision-making centres	1	2	3	4	5
Lack of funds to support community participation	1	2	3	4	5
Socio-cultural factors					
Difference in culture	1	2	3	4	5
Resistance to change	1	2	3	4	5

Language barrier	1	2	3	4	5
Weak legal framework to support community	1	2	3	4	5
participation					
Political factors					
Decision makers' fear of losing influence and	1	2	3	4	5
power		7/3	- ,		
Change in leadership	1	2	3	4	5
Multiple authorities across levels of government	1	2	3	4	5
Lack of community participating in decision making on solid waste management	1	2	3	4	5
Educational factors	4				
Lack of citizens' awareness on solid waste	1	2	3	4	5
management issues			Ŋ		
Low capacity to engage in consultation	1	2	3	4	5
Lack of citizens' concern on solid waste management issues	1	2	3	4	5

15. What other challenge(s) do you face in participating in solid waste
management policy making
L MOBIS

Section E: Strategies to overcome the obstacles to Participation

16. This section of the questionnaire explores some strategies that can be used to minimize their challenges faced in their participation in the solid waste management policy making process.

Please indicate the level of extent using the Likert scale provided below:

- 1 = Very Low Extent (VLE),
- 2 = Low Extent (LE),
- 3 = Moderate Extent (ME),
- 4 = High Extent (HE),
- 5 = Very High Extent (VHE).

To what extent can the following strategies help to minimize the challenges faced in you participation in the solid waste management policy making process in your locality.

Strategies to Overcome barriers to				ý	
Participation		5	<i></i>		
Economic Strategies	ڒ				
Identifying appropriate time for solid waste	1	2	3	4	5
management activities					
Reaching out to all types of community	1	2	3	4	5
members using appropriate means					

Provision of means of transportation to	1	2	3	4	5
decision-making centres					
Provision of funds to support community	1	2	3	4	5
participation					
Socio-cultural Strategies					
Developing solid waste management	1	2	3	4	5
programmes to suit different cultures	-	_	Ĵ		
Communication should consider diversity in	1	2	3	4	5
language					
Community participation in solid waste	1	2	3	4	5
management should be backed by law					
Political Strategies	C			J	
Decision makers should have confidence in the	1	2	3	4	5
participation processes				7	
Continuity in leadership	1	2	3	4	5
Single authority for solid management activities	1	2	3	4	5
Educational factors				8	7
Educating of citizens on solid waste	1	2	3	4	5
management issues					
There should be capacity building for	1	2	3	4	5
community members to engage					
Solid waste management should be part of	1	2	3	4	5
curriculum at all levels of education					

17. What other strategy (ies) do you proposed to help minimize the challenges
faced in your participation in the solid waste management policy making
process in your locality
Thank you for your cooperation
A LUMBAN NORIS

APPENDIX B

STUDY OFFICIALS INTERVIEW QUESTIONS

- 1. Please give a brief biography of yourself. What is your highest education attained? How long have you been working in the assembly?
- 2. What national legislation or policy and bylaws exist to regulate solid waste management in this municipal area?
- 3. Do you know how these laws are made? Top down/bottom up.
- 4. Does the average citizen know about the laws of waste management or follow them? If NO, Why?
- 5. Are offenders of these laws prosecuted? If yes, how are they prosecuted?
- 6. Do you know of the community participation and awareness program for environmental sanitation? What are the goals of this plan for solid waste management?
- 7. Are the goals for the community participation and awareness program being realized? If so, what are some achievements/challenges?
- 8. How are individuals, households, communities engaged or involved in waste management?
- 9. Are there community-based organizations or NGOs that provide any source of assistance towards solid waste collection, transport or disposal?
- 10. Are there any annual, quarterly or monthly review on waste management implementation and enforcement data available for cape coast?
- 11. Why is waste still a big problem within Ghana despite having implementation plans like the community participation and awareness program?

- 12. What can be done to make the community participation and public awareness program effective to promote sustainable solid waste management?
- 13. Overall, how is waste management program "community participation and awareness" funded?
- 14. In your opinion as a government official, who is most responsible for waste management?
- 15. Is there any comment you will want to give with respect to managing waste in your area and the country as a whole?

