$See \ discussions, stats, and \ author \ profiles \ for \ this \ publication \ at: \ https://www.researchgate.net/publication/276182829$ 

# Duration Correlates of Nasal Consonants in Akan

Article · March 2011

CITATIONS		READS	
2		201	
1 author:			
Lawrence Bosiwa University of Cap			
16 PUBLICATIONS			
SEE PROFILE			
Some of the authors of th	is publication are also working on these related projects:		
Project Acoustic Phone	tics View project		

Project METAPHORIC EXTENTION View project

# Duration Correlates of Nasal Consonants in Akan

#### Lawrence Bosiwah

Abstract - The study examines the duration of Akan nasal consonants at different word positions. In all, 70 speakers were recorded, ten from each of the seven Akan communities, made up of five males and five females. The subjects were asked to repeat the words presented in a carrier frame "Dse {key word} anaa?" [DSI...anaa] three times, which were recorded and analyzed using Kay Elemetrics Computerized Speech Laboratory (CSL) model 4500 software. The study reveals that the bilabial nasal [m]has the longest duration, followed by the alveolar nasal [n], the velar nasal [n] and the palatal nasal [n] respectively. At different word-positions, the duration at word-initial is longer than word-medial and word-final, as that of word-medial is also longer than word-final!

Key Words - Akan, acoustics, duration, nasals, spectrographic analysis

## I. INTRODUCTION

Akan, which belongs to the Kwa language family spoken in Ghana and some parts of Côte d'Ivoire in West Africa, is a tonal language. The language has several dialects such as Akuapem, Asante, Akyem, Fante, Wassa, Bono, Kwahu, Akwamu, Assin, Twifo, Denkyira, Agona, Bremang, and Adanse. The speakers occupy the middle and the southern parts of Ghana. This comprises Western, Central, Eastern, Brong-Ahafo, Ashanti Regions of Ghana and some parts of Volta Region and Côte d'Ivoire. From the linguistic point of view, Akan falls into two main divisions, the Fante (also known as Fantse or Mfantse) and Twi, (see Ward, 1967). The term "Twi" is now used as a label for the varieties of Akan spoken in such areas as Akuapem, Akwamu, Akyem, Assin, Twifo, Asante, Denkyira, Kwahu, and while "Fante" is spoken along the coast between Bono. Sekondi-Takoradi in the Western Region and Accra in the Greater Accra Region of Ghana (see Boadi, 1997). Slightly more than 45 percent of Ghanaians speak Akan as their first language (see Akpanglo-Nartey 2006:2). The Ahanta, Nzema, Sefwi, Aowin, Effutu, Awutu, Senya, Anum, Larteh, and Kyerepong, speak Akan as their second language. "It is also widely spoken as a second language especially in the state capital, Accra, and all the regional capitals, for trade and commerce", (Boadi, 1997:3).

1. This paper was extracted from the author's M.Phil thesis submitted to the Department of Applied Linguistics, University of Education, Winneba, Ghana.

It was supported by Carnegie Grant B7693 and TALIF grants UEWS/001/2004/ and UEWR/4/004/2006.

2. Currently, the author is a lecturer in the Department of Ghanaian Languages and Linguistics, University of Cape Coast, Ghana (email: bosilaw75@yahoo.com)

The major issue is that, due to its tonality, it is sometimes very difficult to determine a sound change whether it is as a result of tone or duration, especially when it comes to the use of nasals at word-medial position. For instance, in Akan, the word *ama /ama/* meaning 'so that' is negated by lengthening the nasal sound to become, *amma /am:a/ 'so that not'*. Now the guestion is, is it the tone effect or duration that brings about the changes? This is a preliminary study to establish the duration of Akan singleton nasals acoustically. The areas selected for the study include Fante, Agona, Akuapem, Asante, Akyem and Bremang.

# **II.PROCEDURE FOR THE STUDY**

#### A. Subjects

Ten adult indigenous speakers were selected between ages 30 and 64 – comprising five males and five females from each of the seven selected communities. The researcher chose adults who had stayed in the various communities almost all their life time and could speak the indigenous dialects without any influence of other dialects.

#### B. Data Collection

The target syllables are NV, VNV, and CVN, with C =/b/, V=/a/ or [0]/ and N=/m, n, n, n/. The subjects were asked to repeat the words prepared on a carrier frame "Ose {key word} anaa?" [Js1....anaa] (S/he says...?), three times, which were recorded and analyzed. Sentences containing the target nasal on a twoinch by three cards were written in Fante, Asante Twi and Akuapem Twi, and presented to the speakers to read. Iguae, Gomua, Agona, and Bremang read Fante; Asante and Akyem Twi read Asante Twi, while Akuapem speakers read Akuapem Twi. Four additional stimuli were added to the beginning and the end of the list in order to eliminate 'beginning' and 'end' effects, (See Rebecca Akpanglo-Nartey 2006: 24. The speakers repeated each sentence three times in the corpus, which constitute eight tokens per target nasal per sub-dialect area, (see Table 1). In all, 24 tokens of each nasal phoneme per dialect per seven dialects per 10 speakers constituting 1680 tokens were analyzed. The speakers were asked to read the carrier sentences as natural as possible. The gloss was given in English for easy

identification and pronunciation and to avoid ambiguity. The sounds were recorded and analyzed. The recording of the speakers were done using a Sony DPC V.O. R. IC digital recorder ICD – MS525. The recording was done in a relaxed and informal atmosphere. The digital recorder was placed about  $45^{\circ}$ , 4 centimeters away from their mouth. This was to reduce noise.

Table 1 Akan word list

WORD	IPA	ENGLISH
	TRANSCRIPTION	GLOSS
⊃man	[ɔman]	country
nkwan	[ŋkʷan/ŋkʷaŋ/ŋkʷaɪ]	soup
ma	[ma]	give
na	[na]	mother
nya	[ɲa]	get
ama	[ama]	so that
ana	[ana]	did it?
onya	[ona]	he/she gets
bam	[bam]	embrace
ban	[ban / baŋ /baĩ /]	fence
nam	[nam]	fish
ampa	[ampa]	true

## C. Measurements

The nasal consonants were digitized using Kay Elemetrics Computerized Speech Laboratory (CSL) model 4500 software at a sampling rate of 11025 Hz, filter order 12, pre emphasis 0.900, <500 bandwidth, frame count -360 msec, using Blackman window with a frequency range between 0 Hz and 5,900 Hz for all the nasal sounds at various distributions. CSL is an instrument which analyzes speech sounds into sound waves. It produces a graphic display of a speech sample, which is conventionally referred to as spectrograms. Time is shown along the horizontal axis and the frequency (Hz) along the vertical axis. The amplitude of the frequency at any point is indicated by the intensity of the darkness at that particular point and it is indicated in Hertz (Hz) on the vertical axis. (Also, see Rebecca Akpanglo-Nartey, 2006 and Gbegble, 2006).

Measuring the duration of nasals, the green curser was put at the onset and the red at the end of the sound. Before the figures were recorded, the sound was played back and listened to. This was to make sure the right sound was measured. Figure 1 and 2 show how the duration measurements were done.

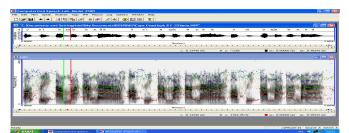


Fig. 1 a waveform (top box) and spectrogram (bottom box) of Iguae Fantse female speaker showing the duration of [m] in [551 ama anaa] in three repetitions

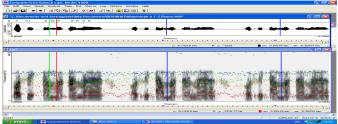


Fig. 2 a waveform (top box) and spectrogram (bottom box) of Akyem Twi male speaker showing the duration of [m] in [551 ama anaa] in three repetitions

## II. RESULTS

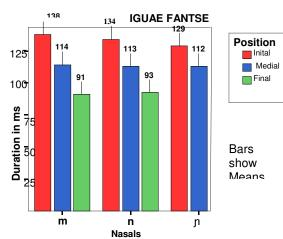
#### Iguae Fantse

Table 2 below shows the result of nasal duration of Iguae Fantse at word positions measured in milliseconds (ms). It was found out that at word initial [m] is 138 ms, [n], 134 ms and [n] 129 ms. At word medial, [m] is 114 ms, [n] 113 ms, and [n] 112 ms. At word final [m] is 91 ms, and [n] 93 ms. It was also found out in Iguae Fantse that at word-initial and word-medial, [m] is higher than [n] as [n] is also higher than [n]. At the word-final [n] is higher than [m]. It is also realized that [m] at word-initial is 138 ms word-medial 114 ms and word-final 91 ms. The wordinitial, medial, and final of [n] are 134 ms, 113 ms and 93 ms respectively. The word initial and word-final of [n] are 129 ms, and 112 ms respectively. All the results in Iguae Fantse show that the initial sounds are higher than medial, as the medial is also higher than word-final. See also Fig. 3 below.

 Table 2 showing nasal durations in milliseconds at different

 word positions for Iguae Fantse speakers

	Word Position	m	n	ր
se	Initial	138	134	129
lguae Fantse	Medial	114	113	112
Igua	Final	91	93	



114 108 GOMUA 103 Position 📕 Initial 100 Medial Final Duration in ms 20 50 52 Bars show ō m n 'n Nasals

Fig. 3 bar charts showing nasal duration at different word positions for Iguae Fantse speakers

Gomua Fantse

Table 3 below shows the result of nasal duration of Gomua Fantse at word positions measured in milliseconds (ms). It was found out that at word initial [m] is 114 ms, [n], 108 ms and [n] 104 ms. At word medial, [m] is 103 ms, [n] 97 ms, and [n] 98 ms. At word final [m] is 77 ms. Nothing was recorded at [n] at word-final position because there is no occlusion. It was also found out in Gomua Fantse that at word-initial, [m] is higher than [n] as [n] is also higher than [n]. At word-medial [n] has the lowest duration as [m] has the highest. All the nasals have the duration at word-initial being the highest, followed by the word-medial. All the results show that the initial sounds are higher than medial, as the medial is also higher than word-final. See also Fig. 4 below.

Table 3 showing nasal durations in milliseconds at differentword positions for Gomua Fantse speakers

	Nasal Duration in milliseconds							
	Position	m	n	ր				
intse	Initial	114	108	104				
Gomua Fantse	Medial	103	97	98				
G	Final	77						

Fig. 4 bar charts showing nasal duration at different word positions for Gomua Fantse speakers

# Akuapem Twi

Table 4 shows the result of nasal duration of Akuapem Twi at word positions measured in milliseconds (ms). It was found out that at word initial [m] is 120 ms, [n], 115 ms and [n] 117 ms. At word medial, [m] is 104 ms, [n] 102 ms, and [n] 102 ms. At word final [m] is 90 ms, and [ŋ] 98 ms. In Akuapem, [n] changes to [ŋ] at word-final position. It was also found out in Akuapem Twi that at word-initial position, [n] has the lowest duration as [m] has the highest. At word-medial, [m] is higher than [n], which has equal duration with [n]. At the word-final [ŋ] is higher than [m]. It was also realized that at word positions the duration at word-initial is higher than the medial and final respectively. See also Fig. 5 below.

 Table 4 showing nasal durations in milliseconds at different word positions for Akuapem Twi speakers

	Nasal Duration in milliseconds					
Twi	Word	m	n	ŋ	ր	
	Position					
Ibei	Initial	120	115		117	
Akuapem	Medial	104	102		102	
$\mathbf{A}$	Final	90		98		

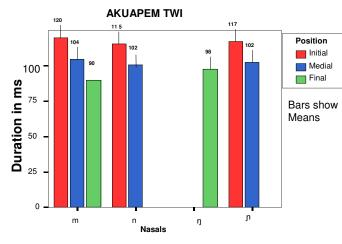


Fig. 5 bar charts showing nasal duration at different word positions for Akuapem Twi speakers

## **Agona Dialect**

Table 5 below shows the result of nasal duration of Agona at word positions measured in milliseconds (ms). It was found out that at word initial [m] is 110 ms, [n], 102 ms and [n] 101 ms. At word medial, [m] is 98 ms, [n] 98 ms, and [n] 94 ms. At word final [m] is 82 ms, and [ŋ] 81 ms. It was also found out in Agona that at word-initial position, [m] has the highest duration, followed by [n], and [n]. At word-medial, [m] and [n] have the same duration, but higher than [n]. This could be that during the production of [n] at word-medial, some speakers stressed on the sound, therefore lenghetening it. At word-final [m] is slightly higher than [n]. It was also realized that at word positions the duration at word-initial is higher than the word-medial and word-final respectively. This shows that there is a sound modification or sound change due to the environment in which it occurs. The sounds in different environments are in complemently distribution. See also Fig. 6

Table 5 showing nasal durations in milliseconds at differentword positions for Agona speakers

	nds				
ect	Word	m	n	ŋ	ր
Agona Dialect	Position				
a D	Initial	110	102		101
gon	Medial	98	98		94
Ā	Final	82		81	

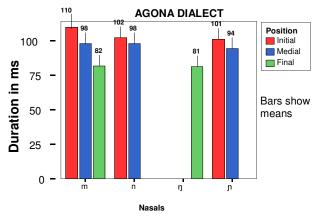


Fig. 6 bar charts showing nasal duration at different word positions for Agona speakers

# **Bremang Dialect**

Table 6 below shows the result of nasal duration of Bremang at word positions measured in milliseconds (ms). It was found out that at word-initial and word-medial [m] has the highest duration, followed by [n], as [n] records the lowest duration. At the word-final [ŋ] is higher than [m]. It is also realized that the nasals at word-initial have the highest duration, followed by word-medial and word-final respectively. See also Fig. 7

 Table 6 showing nasal durations in milliseconds at different word positions for Bremang speakers

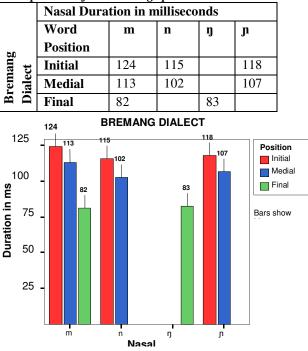


Fig. 7 bar charts showing nasal duration at different word positions for Bremang speakers

Asante Twi

# Canadian Journal on Scientific & Industrial Research Vol. 2, No. 3, March 2011

Table 7 below shows the result of nasal duration of Asante Twi at word positions measured in milliseconds (ms). It was found out that at word-initial [n] is higher than [m] and [n], which have equal duration. At word-medial [m] has the highest duration, followed by [n], as [n] records the lowest duration. It is also realized that the nasals at word-initial have the highest duration, followed by word-medial and word-final respectively. See also Fig.8.

 Table 7 showing nasal durations in milliseconds at different word positions for Asante Twi speakers

	Nasal Duration in milliseconds					
	Word	m	n	ր		
Ti	Position					
	Initial	105	105	106		
Asante	Medial	103	99	100		
A	Final	86				

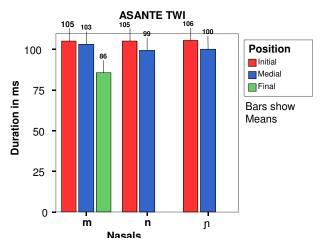


Fig.8 bar charts showing nasal duration at different word positions for Asante Twi speakers

## Akyem Twi

Table 8 below shows the result of nasal duration of Asante Twi at word positions measured in milliseconds (ms). It was found out that at word-initial, word-medial and word-final, [m] has higher duration than [n] and [n] respectively. It is also realized that the nasals at word-initial have the highest duration, followed by word-medial and word-final respectively. See also Fig. 9 below.

 Table 8 showing nasal durations in milliseconds at different word positions for Akyem Twi speakers

m	Nasal Duration in milliseconds				
kyem	Position	m	n	ր	
A	Initial	134	129	133	

Medial	119	114	121
Final	91		

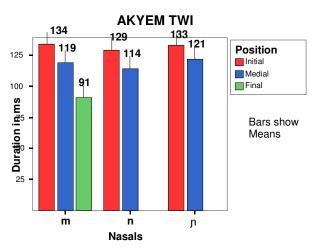


Fig. 9 bar charts showing nasal duration at different word positions for Akyem Twi speakers

### Akan

Table 9 below shows the result of nasal duration of Akan at word positions measured in milliseconds (ms). It was found out that at word-initial, [m] has the highest duration. The alveolar nasal [n] is also higher than [n]. At word-medial [m] has the highest duration, as [n] has the lowest. At word-final, [n] (based on Iguae Fantse alone) has highest duration as [m] has the lowest duration. It was also found that the nasals at word-initial have the highest duration, followed by word-medial and wordfinal respectively. See also Fig. 10

 Table 9 showing nasal durational values in milliseconds at

 different word positions for Akan speakers

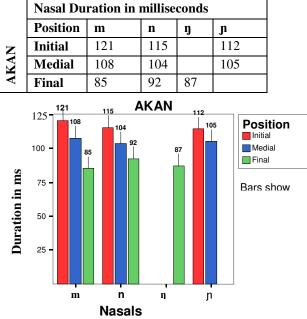


Fig. 10 bar charts showing nasal duration at different word positions for Akan speakers

## IV. GENERAL DISCUSSIONS

The study shows that bilabial nasal [m] occurs at word-initial, word-medial and word-final positions in all dialects of Akan (see also Schachter and Fromkin 1968, Dolphyne 1988, Boadi 1997, and Abakah 2005. In terms of duration, it is realized that [m] has the longest duration than all the other Akan nasals (See Table 9 and Fig. 10). Again, the duration of [m] at word-initial, is the longest as that of word-final is the shortest of all nasals. The reason could be that at the word-final the nasal is unreleased. This is also identified in almost all the Akan nasals. The alveolar nasal [n] occurs in word-initial, word-medial and word-final positions in Iguae Fantse only. The rest of the Akan dialects, it occurs at word-initial and word-medial positions. The duration of [n] is longer than [n] but shorter than [m]. It is also identified that [n] at word-initial has longer duration than that of word-medial, which is also longer than that of word-final positions. Palatal nasal [n] in Akan occurs in word-initial and word-medial, but does not occur in word-final position. Again, word-initial has longer duration than that of word-medial. The velar nasal [ŋ] does not occur at prevocalic or intervocalic positions. It occurs at word-initial or word-medial when it is followed by velar stops. At the word-final position, it was realized that Akuapem, Agona and Bremang dialects use [n], especially at the CVN stem (where 'N' is an alveolar nasal)

#### ACKNOWLEDGMENT

I thank Prof. J. N. Akpanglo-Nartey, former head, Department of Applied Linguistics, University of Education, Winneba, Ghana and a current Vice-President (Institutional Effectiveness) at Regent University College of Science and Technology and the immediate past Rector of the Zenith University College both in Accra, for his constant guidance, his challenging questions, and his insightful remarks, during my training at the M. Phil and undergrate levels. I am also grateful to Dr. J. B. A. Afful, head, Department of Communication Studies, University of Cape Coast, Ghana for his invaluable assistance as my mentor in the university. I have not forgotten Prof. Kofi Agyekum, Department of Linguistics, University of Ghana, Legon, and Prof. Lawrence K. Owusu-Ansah, Dean, Faculty of Arts, University of Cape Coast, all in Ghana, for their immense contribution.

# REFERENCES

 Abakah, E. N., (2005) "Phonological analysis of word-final consonants in Akan". Africa & Asia, No 5, pp 47-65.

- [2] Akpanglo-Nartey, J. N., (2006) "Application of Phonetics in Language Education in Ghana" UEW – PAL, Papers in Applied Linguistics, No. 1 – 2006, 1-8.
- [3] Akpanglo-Nartey, Rebecca A., & Jonas N. Akpanglo-Nartey, (2006): "An Acoustic Description of the English of Ghana". Paper presented at the UEW, 2<sup>nd</sup> Applied Linguistics Conference, on November 7-11, 2006.
- [4] Aoyama, Katsura (n.d) "Acoustic analysis on geminate consonants in Guinaang Bontok" <u>http://www.ling.hawaii.edu/afla/AbAoyama.htm</u>. Retreived: 20/6/2007.
- [5] Boadi, L. A. (1997): *Forms and Meaning in Akan*, Department of Linguistics, University of Ghana, Legon. Manuscript
- [6] Botinis A., Christofi, M. Themistocleous, C. and Kyprianou, A. (2004): "Duration correlates of stop consonants in Cypriot Greek".
  Proceedings, FONETIK 2004. Dept. of Linguistics, Stockholm University.
- [7] Byrd, Dani. (1993): 54,000 American Stops. UCLA Working Papers in Phonetics, 83, 97-116
- [8] Dolphyne, Florence A. (1988a) "The Languages of Ghana" In: *International African Institute*. (Edited by M. E Kropp Dakubu). KPI Limited, 11 New Fetter Lane, London EC4P 4EE
- [9] Dolphyne, Florence A. (1988b): *The Akan (Twi-Fante) Language, Its Sound Systems and Tonal Structure.* Accra: Ghana University Press.
- [10] Faluschi, Simone and Maria-Gabriella Di Benedetto (2001): "Acoustic Analysis of Singleton and Geminate Affricates in Italian". WEB-SLS, the European Journal of Language and Speech
- [11] Fujimura, Osamu. (1962): "Analysis of Nasal Consonants". *The Journal of the Acoustical Society of America*, 34(12), 1865-1875.
- [12] Fujimura, Osamu, and Donna, E., (1997- 99):
  "Acoustic Phonetics". In: *The Handbook of Phonetic Science (Eds)*. Hard castle, W. J. and Laver, J.B. Blackwell, Oxford & Cambridge
- [13] Fusheini, Abdul- Rahman (2006): A spectrographic analysis of Dagbani vowels. M. Phil. Thesis. UEW – PAL, Papers in Applied Linguistics, No. 1 – 2006, 175-274
- [14] Gbegble, Nada (2006): A spectrographic analysis of Ewe vowels. M. Phil Thesis. UEW – PAL, Papers in Applied Linguistics, No. 1 – 2006, 94-174

- [15] Hagiwara, Robert (May 2006): Monthly Mystery Spectrogram. Linguistics Department University of Manitoba Winnipeg, Manitoba CANADA R3T 5V5)
- [16] Idemaru, Kaori & Guion, Susan (2006): "An acoustic and perceptual investigation of the geminate and singleton stop contrast in Japanese". *The Journal of the Acoustical Society of America*, Volume 119, Issue 5, p. 3244.
- [17] Kaiser, Ed (1997): "Introduction to Spectrogram Reading". PST Structure of Spoken Language: Spectrogram Reading Nikos Drakos, Computer Based
- [18] Ladefoged, Peter (1964): A Phonetic Study of West African Languages. Cambridge: Cambridge University Press.
- [19] Lambacher, Stephen G. (1995): *No Title*, <u>The</u> <u>University of Aizu. http://www.u-aizu.ac.jp/</u>
- [20] Wells, J.C. (1962): A Study of Formants of Pure Vowels of British. Placed in the J. C. Wells's home page on 2001.
- [21] Welmers, William E. (1946): "A descriptive grammar of Fante", Language, 22.3, Supplement. In Ladefoged, Peter (1964): A Phonetic Study of West African Languages. Cambridge: Cambridge University Press.



# BIOGRAPHY

Mr. Lawrence Bosiwah was born in Abura Nkwantanan in the Central Region of Ghana on 20<sup>th</sup> July, 1969. He holds M.Phil in Applied Linguistics, University of Education, Winneba (UEW) in Ghana.

Currently, he is a lecturer in the Department of Ghanaian Languages and Linguistics, University of Cape Coast, Ghana. His research interest includes Acoustic Phonetics, Sociolinguistics, Linguistics of the Ghanaian Languages, and School Curriculum.

He is a member of the Linguistics Association of Ghana. He was one of the presenters at the 17<sup>th</sup> Annual Conference of the American Association for Teaching and Curriculum at St. Louis, MI, USA from 7-9, October, 2010. At USA, he gave public lecture and series of guest lectures at Grand Valley State University.