

RESEARCH ARTICLE

# Household Air Pollution from Solid Fuel Use and Risk of Adverse Pregnancy Outcomes: A Systematic Review and Meta-Analysis of the Empirical Evidence

Adeladza K. Amegah<sup>1,2,3,5</sup>, Reginald Quansah<sup>1,6</sup>, Jouni J. K. Jaakkola<sup>1,2,3,4</sup>\*

1. Center for Environmental and Respiratory Health Research, Faculty of Medicine, University of Oulu, Oulu, Finland, 2. Public Health, Institute of Health Sciences, University of Oulu, Oulu, Finland, 3. Medical Research Center Oulu, University of Oulu and Oulu University Hospital, Oulu, Finland, 4. Respiratory Medicine Unit, Oulu University Hospital, Oulu, Finland, 5. Public Health, Department of Biomedical and Forensic Sciences, University of Cape Coast, Cape Coast, Ghana, 6. School of Public Health, University of Ghana, Legon, Ghana

\*Jouni.jaakkola@oulu.fi



## COPEN ACCESS

Citation: Amegah AK, Quansah R, Jaakkola JJK (2014) Household Air Pollution from Solid Fuel Use and Risk of Adverse Pregnancy Outcomes: A Systematic Review and Meta-Analysis of the Empirical Evidence. PLoS ONE 9(12): e113920. doi:10.1371/journal.pone.0113920

Editor: Tim S. Nawrot, Hasselt University, Belgium

Received: June 15, 2014 Accepted: October 31, 2014 Published: December 2, 2014

Copyright: © 2014 Amegah et al. This is an open-access article distributed under the terms of the Creative Commons Attribution License, which permits unrestricted use, distribution, and reproduction in any medium, provided the original author and source are credited.

Data Availability: The authors confirm that all data underlying the findings are fully available without restriction. All relevant data are within the paper and its Supporting Information files.

Funding: This work was funded by Academy of Finland Medical Research Council grant No. 266314. The funder had no role in study design, data collection and analysis, decision to publish, or preparation of the manuscript.

Competing Interests: The authors have declared that no competing interests exist.

# Abstract

Background: About 41% of households globally, mainly in developing countries rely on solid fuels for cooking with consequences for fetal growth and development. Previous reviews were limited in scope, assessing only two outcomes (birth weight, stillbirth). With important evidence accumulating, there is a need to improve the previous estimates and assess additional outcomes. We conducted a systematic review and meta-analysis to evaluate the quality and strength of available evidence on household air pollution (HAP) and the whole range of adverse pregnancy

Methods: PubMed, Ovid Medline, Scopus and CINAHL were searched from their inception to the end of April 2013. All epidemiological study designs were eligible for inclusion in the review. The random-effects model was applied in computing the summary-effect estimates (EE) and their corresponding 95% confidence interval (CI).

Results: Of 1505 studies screened, 19 studies satisfied the inclusion criteria. Household combustion of solid fuels resulted in an 86.43 g (95% CI: 55.49, 117.37) reduction in birth weight, and a 35% (EE=1.35, 95% CI: 1.23, 1.48) and 29% (EE=1.29, 95% CI: 1.18, 1.41) increased risk of LBW and stillbirth respectively. Conclusion: Combustion of solid fuels at home increases the risk of a wide range of adverse pregnancy outcomes. Access to clean household energy solutions is the surest way to combat HAP and mitigate their adverse effects.



## Introduction

Globally, 41% of households, mainly in developing countries in Asia and sub-Saharan Africa rely on solid fuels (coal and biomass) as their primary cooking fuel [1]. Combustion of solid fuels in simple household cookstoves emits considerably large amounts of health-damaging airborne pollutants including particulate matter (PM), carbon monoxide (CO) and polycyclic aromatic hydrocarbons (PAHs) [2] with poor ventilation of households often exacerbating the problem. Household air pollution (HAP) from solid fuel use was attributed to 4.5 million deaths globally in 2012, almost all in low and middle income countries [3]. There is also strong evidence linking household solid fuel use with acute respiratory infections in children, chronic obstructive pulmonary disease and lung cancer later in life [4–7]. Epidemiologic evidence linking ambient air pollution exposure with adverse pregnancy outcomes has been accumulating worldwide over the last two decades with several studies [8-12] also attempting to summarize the available evidence. There is however very limited evidence linking HAP exposure from solid fuel combustion with adverse pregnancy outcomes in spite of the widespread projection of HAP as the most important environmental exposure for pregnant women in developing countries.

The subject matter was reviewed previously by Pope et al. [13] and Misra et al. [14] albeit limiting the scope to only two outcomes; birth weight and stillbirth. Both studies provided evidence of an increased risk of low birth weight (LBW) and stillbirth with solid fuel use. Pope et al. [13] however pointed to limitations in the extent and quality of available evidence at the time of their study. With regards to Misra et al. [14] work, in spite of it being quite recent, it consisted of the very same studies previously reviewed by Pope and co-workers. A recent review proposing intervention estimates for child survival outcomes linked to HAP [15] attempted to update the estimates of Pope and co-workers and reported only one new eligible study on LBW with no new evidence on stillbirth found. A significant number of important new evidence has accumulated since Pope et al. [13] review which Bruce et al. [15] did not capture in their revised estimate. In such a rapidly evolving area these developments call for improving the previous estimates and assessing additional pregnancy endpoints. Also timely evaluation of methods and results of existing studies should help inform and improve the design of future studies. We therefore conducted a systematic review and meta-analysis of all studies examining the relations between solid fuel use at home and pregnancy outcomes to evaluate the quality and strength of the available evidence, and to identify gaps in knowledge and propose future research priorities.

#### **Methods**

We conducted and report the study in accordance with the PRISMA (Preferred Reporting Items for Systematic Reviews and Meta-Analyses) guidelines [16].



Table 1. Search words.

Exposure		Outcomes
MeSH terms	Free text words	MeSH terms
"indoor air pollution"	"household air pollution"	"pregnancy outcome"
biofuels	"household fuel"	"birth weight"
biomass	"domestic fuel"	"low birth weight"
coal	"cooking fuel"	"premature birth"
wood	"cooking smoke"	"premature infant"
charcoal	"solid fuel"	"fetal growth retardation"
cooking	firewood	"fetal development"
	"crop residue"	"gestational age"
	"biomass fuel"	"small for gestational age"
	"biomass smoke"	"fetal mortality"
	"wood fuel"	"fetal death"
	"wood smoke"	"perinatal mortality"
	"charcoal smoke"	stillbirth
		"embryo loss"
		"spontaneous abortion"
		"congenital abnormalities"
		"neural tube defects"

doi:10.1371/journal.pone.0113920.t001

## Search Strategy and Selection Criteria

We searched PubMed, Ovid Medline, Scopus and CINAHL from their inception to the end of April, 2013 with no language restrictions imposed. Medical Subject Heading (MeSH) terms and free text words were used to identify relevant studies from the databases. The search words applied are provided in Table 1. The search process combined the exposure and outcome terms systematically. Two independent investigators (AKA and RQ) initially screened the articles for eligibility based on the title and abstract. Articles were considered for inclusion if they were (a) original studies, (b) conducted in a human population and (c) investigated the relation between any of the exposures and outcomes listed in Table 1. Selected articles were retrieved in full and further assessed for eligibility. Studies were included if they either, (a) reported mean estimates for birth measurements among exposed and unexposed groups or mean differences between the two groups, or (b) reported effect estimates for the relation between an exposure and an outcome, or proportion of cases of any outcome among exposed and unexposed groups. We also reviewed the reference list of all included studies, and the three previous reviews [13-15] to identify additional eligible studies.



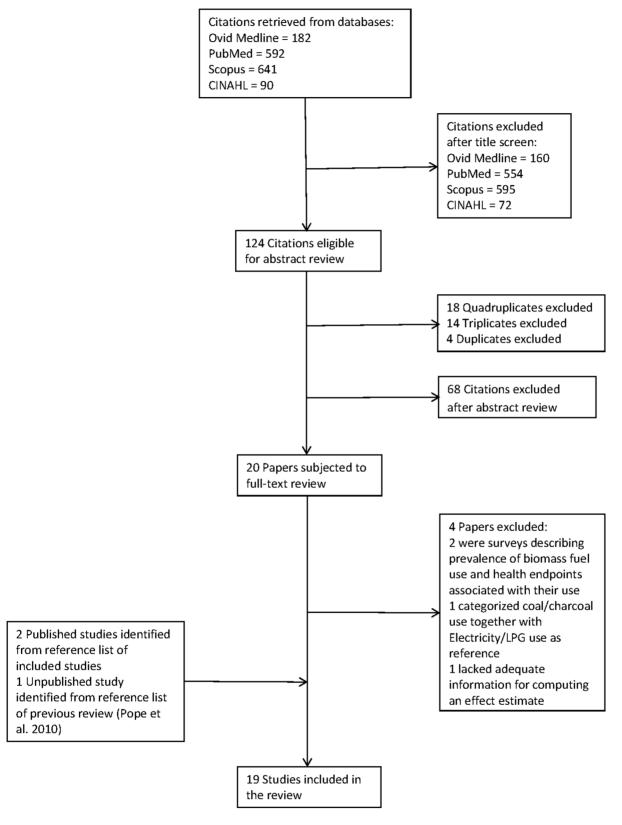


Figure 1. Flowchart of search strategy and selection of studies for inclusion in review.

doi:10.1371/journal.pone.0113920.g001



Quality score 9/9 9/9 4/6 6// 8/6 6/8 0.4, 126) Unadjusted OR<sup>a</sup>: 1.21 (95% CI: 0.88, 1.66) (95% CI: -376, 10) Unadjusted OR<sup>a</sup>: 1.12 Cl: -301, 61), Maternal recall 183 g Adjusted mean differ-175 g (95% CI: -300, Adjusted mean differ-1.49 (95% CI: 1.25, 1.77), PTB 1.43 (95% Adjusted B: All births 95% CI: 1.05, 1.97), (95% CI: 0.81, 1.54) CI: 1.11, 1.84), SGA ence: 63 g (95% CI: 1.31), Stillbirth 1.34 (95% CI: 0.76, 2.36) 95% CI: 1.10, 3.20) 95% CI: 1.11, 3.14) holders 120 g (95% Adjusted OR: LBW 1.77 (95% CI: 1.20, 2.50), Stillbirth 1.90 ence 104.5 g (95% CI: -140.1, -68.9) 1.21 (95% CI: 1.11, Adjusted RR: LBW Adjusted OR: 1.86 Biomass fuel 1.44 -50), Health card Adjusted B: 82 g Effect estimate Adjusted OR: -uel mix 1.19 -170, 9)p > 0.05Adequacy of confounding Yes Yes Yes Yes 2 9 BW, LBW, PTB, SGA, Stillbirth LBW, Stillbirth, Miscarriage BW, LBW Outcome BW, LBW BW. LBW Stillbirth Interview. Main cookother types of housepractices and kitchen ing fuel used (wood, NG). applied (open fire or Interview. Main and NG) at time of interpregnancy. Cooking combustion method pregnancy and any household cooking hold cooking fuels, cooking fuel (wood changes since the view, during index wood or coal was Interview. Type of Interview. Type of Interview. Type of cooking fuels and chimney stove) if ventilation ascerand fuel mixing Interview. Main cooking fuel ascertained Exposure tained. nsed fuels Prospective cohort Prospective cohort Cross-sectional Cross-sectional Cross-sectional Retrospective cohort Design Rural and urban Rural and urban Nationwide Nationwide Rehri Goth, Pakistan Semi-rural Setting Rural Tamil Nadu, South India Sindh province, Southern Pakistan Province, Western Quetzaltenango Guatemala Zimbabwe Location India Siddiqui, 2008 (25) Siddiqui, 2005 (32) Mishra, 2004 (31) First author, Year (Reference No.) Mishra, 2005 (21) Tielsch, 2009 (22) Boy, 2002 (24)

 Fable 2.
 Characteristics of included studies.



Cont.	
4	
Table	

Quality	2/9	6/2	5/6	6/9	6/9	6/9	6/9
Effect estimate	Adjusted OR (Biofuel): LBW 3.73 (95% CI: 1.14, 12.1), PTB 1.59 (95% CI: 0.41, 6.18), Adverse perinatal outcome 2.54 (95% CI: 1.06, 6.11) Adjusted OR (Gas + Biofuel): LBW 1.66 (95% CI: 0.45, 5.99), Adverse perinatal outcome 1.40 (95% CI: 0.54, 3.60)	Adjusted B: 89 g (95% CI: -27, 204) Adjusted OR: 0.74 (95% CI: 0.33, 1.66)	Adjusted OR: 1.21 (95% CI: 1.06, 1.32) Adjusted mean difference 39.9 g (SD 13.4)	Unadjusted mean difference: BW 99.1 g (95% $\mathrm{Cl^a}$ . 4.1, 194.1), Birth length 0 cm ( $\rho$ > 0.05)	Unadjusted OR: Miscarriage 1.12 (95% CI: 0.70, 1.77), Premature labour 1.07 (95% CI: 0.76, 1.52)	Adjusted Matched OR: 2.3 (95% CI: 1.2, 4.7) Adjusted β: 186 g (95% CI: -354, -19)	Unadjusted OR: Cooking 1.9 (95% CI: 1.4, 2.6), Heating 1.7 (95% CI: 0.2, 19.1)
Adequacy of confounding control	Yes	2	Yes	No confound- ing control but excluded cer- tain category of mothers	No confound- ing control but excluded cer- tain category of mothers	Yes	Yes (in dose- response ana- lysis). No con- founding con- trol in main analysis
Outcome	LBW, PTB, Adverse perinatal outcome (LBW and PTB com- bined)	BW, LBW	BW, LBW	BW, Birth length	Premature labour, Miscarriage	BW, LBW	Neural tube defect
Exposure assessment	Interview. Type of cooking fuel, fuel mixing, cooking practices, and kitchen ventilation ascertained	48-hour CO levels measured. Actual stove type (chimney stove, open fire) used in pregnancy ascer- tained.	Interview. Main household cooking fuels	Interview. Exposure to smoke from heating fuels (wood, coal)	Interview. Exposure to smoke from heating fuels (wood, coal)	Interview. Exposure to wood fuel smoke from cooking	Interview. Primary cooking and heating fuels, cooking and heating practices, kitchen location, and housing ventilation ascertained.
Design	Matched case-control	Randomized controlled trial	Cross-sectional	Prospective cohort	Prospective cohort	Matched case-control	Population-based matched case-control
Setting	Urban	Rural	Nationwide	, Urban	. Urban	Urban	Rural
Location	Abancay and Huancavelica Districts, Peru	Guatemala	India	Nis and Niska Banja, Serbia	Nis and Niska Banja, Serbia	Gaza Strip	Shanxi Province, China
First author, Year (Reference No.)	Yucra, 2011 (23)	Thompson, 2011 (17)	Sreeramareddy, 2011 (19)	Stankovic, 2011a (29)	Stankovic, 2011b (34)	Abusalah, 2012 (27) Gaza Strip	Li, 2011 (26)



Quality score	2/6	9/4	2/6	6/9	2/9
Effect estimate	Adjusted OR: Biomass fuels 1.24 (95% CI: 1.04, 1.48), Kerosene 1.51 (95% CI: 1.08, 2.12), Coal 1.57 (95% CI: 1.03, 2.41), Solid fuels <sup>b</sup> 1.28 (95% CI: 1.09, 1.51) Unadjusted mean difference: Biomass fuels 78.1 g (95% CI: -100.4, 55.7), Kerosene 106.5g (95% CI: -152.5, 59.4), Coal 110 g (95% CI: -152.5, 59.4), Coal 110 g (95% CI: -188.5, 31.5), Solid fuels <sup>b</sup> 88.78 (95% CI: -188.5, 31.5), Solid fuels <sup>b</sup> 88.78 (95% CI: -25.13, 152.43)	Adjusted PR: Kerosene 1.36 (95% CI: 1.10, 1.67), Wood 1.24 (95% CI: 1.08, 1.41), Other 1.23 (95% CI: 1.05, 1.44), Solid fuels <sup>b</sup> 1.24 (95% CI: 1.12, 1.37)	Adjusted RR: Charcoal 1.41 (95% CI: 0.62, 3.23), Charcoal & LPG 1.09 (95% CI: 0.41, 2.93) Adjusted β: Charcoal 243 g (95% CI: -496, 11), Charcoal & LPG 109 g (95% CI: -406, 188)	Adjusted OR: 1.5 (95% CI: 1.0, 2.1)	Unadjusted OR: Term LBW 1.23 (95% CI <sup>a</sup> : 1.01, 1.49), Preterm LBW 1.49 (95% CI <sup>a</sup> : 1.23, 1.81), All cases <sup>a</sup> 1.35 (95% CI: 1.15, 1.58) Adjusted esti- mates not reported.
Adequacy of confounding control	s <sub>e</sub> ,	, ves	s A	Yes	erm Yes
Outcome	F BW, LBW	Stillbirth	BW, LBW	o Stillbirths	ο Term and preterm LBW
Exposure assessment	Interview. Type of primary household fuel	Interview. Type of cooking and lighting fuel	Interview. Cooking fuel (charcoal, LPG) used during pregnancy, fuel mixing, cooking practices, kitchen ventilation, and garbage burning at home ascertained.	Interview. Exposure to Stillbirths cooking smoke.	Interview. Exposure to cooking smoke.
Design	Cross-sectional	Cross-sectional	Cross-sectional	Case-control	Case-control
Setting	Nationwide	Nationwide	Urban	ırn Urban	ern Urban
Location	India	India	Accra, Ghana	Ahmedabad, Western Urban India	Ahmedabad, Western Urban India
First author, Year (Reference No.)	Epstein, 2013 (18)	Lakshmi, 2013 (20)	Amegah, 2012 (28)	Mavalankar, 1991 (33)	Mavalankar, 1992 (30)

Table 2. Cont.



Table 2 Cont

First author, Year (Reference No.) Location Samaraweera, 2010 Colombo, Sri Lanka Urban (35)	Setting nka Urban	Design Case-control	Exposure assessment Outcome Interview. Exposure to Miscarriage cooking smoke from (Trimester-specifirewood use in a kitchen without a chimney	Outcome Miscarriage (Trimester-specific)	Adequacy of confounding control	Quarter estimate   Sco   Unadjusted OR: First 5/9   trimester 2.10 (95%   Cl. 0.90, 4.87).   Adjusted OR (Second   trimester): 3.83 (95%   Cl. 1.50, 9.90) All	Quality score 5/9
						cases <sup>a</sup> 2.54 (95% CI: 1.39, 4.63)	

BW: birth weight; CI: confidence interval; CO: carbon monoxide; LBW: low birth weight; LPG: liquefied petroleum gas; OR: odds ratio; PR: prevalence ratio; PTB: preterm birth; RR: risk ratio; SD: standard deviation; SGA: small for gestational age.

<sup>a</sup>Computed from data reported in manuscript.

<sup>b</sup>Combined estimate for the individual effect estimates reported using fixed-effects model.

doi:10.1371/joumal.pone.0113920.t002



## Data Extraction and Quality Assessment of Studies

Data from eligible studies were extracted independently by two investigators (AKA and RQ) onto a form. Disagreements during synthesis of the data extracted were resolved through discussion with the third investigator (JJKJ) serving as an adjudicator. We contacted authors for clarifications where needed. Methodological quality of the included studies was assessed by using the original Newcastle-Ottawa scale (NOS, maximum of 9 stars) for case control and cohort designs, and an adapted NOS (maximum of 6 stars) for cross-sectional designs. In evaluating the adequacy of confounding control in the included studies, we put together a shortlist of core confounders that needed to be adjusted for in the analysis. The shortlist included maternal age and obstetric history, maternal nutrition and anthropometry, socioeconomic status, and active and passive smoking.

#### Statistical Analysis

We anticipated heterogeneity between the studies due to differences in study design, and geographical settings and populations studied. We therefore applied the random-effects model which accounts for both within and between study heterogeneity in computing the summary-effect estimates. With regards to studies providing multiple effect estimates (e.g. wood, coal and other solid fuels), we first combined the effect estimates using fixed-effects model and applied the single effect estimate in the overall meta-analysis. We quantified heterogeneity using the Cochran Q ( $X^2$ ) test and the  $I^2$  statistic with a value>50% deemed to indicate substantial heterogeneity. Forest plots were also visually assessed. We explored possible sources of heterogeneity by conducting subgroup analysis and metaregression. We conducted sensitivity analysis by limiting the analysis to high quality studies; 7 or more stars on the original NOS for case-control and cohort studies, and 6 stars on the adapted NOS for cross-sectional studies. Publication bias was investigated by visually inspecting funnel plots for asymmetry, and applying the Begg's and Egger's tests. We accounted for publication bias using the trim and fill method. Analyses were conducted using Stata version 9.0 (Stata Corporation, College Station, TX, USA).

#### **Results**

A flowchart of the study selection process is depicted in <u>Figure 1</u>. A total of 19 studies were included in the review.

#### Characteristics of Included Studies

The characteristics of included studies are presented in <u>Table 2</u>. Seven studies employed a cross-sectional design, of which five analyzed nationwide demographic and health survey (DHS) data. Cohort design was applied by five studies, of which four were undertaken prospectively. One study was a randomized



Table 3 Summary-offect actim	ates (EE) for the relation of solid fuel use with a	dvarea pragnancy outcomes
iable 3. Summary-enect estim		averse pregnancy outcomes.

		Random-effects	model	Heterogeneity			
Outcome	No. of studies	EE	95% CI	Cochran X <sup>2</sup>	p value	<i>I</i> <sup>2</sup> (%)	
Birth weight	10	-86.43	-117.37, -55.49	15.73	0.073	42.8	
LBW	12	1.35	1.23, 1.48	15.46	0.163	28.8	
Stillbirth	5	1.29	1.18, 1.41	3.73	0.443	0.0	
PTB	3	1.30	1.06, 1.59	1.84	0.398	0.0	
IUGR	2	1.23	1.01, 1.49	0.02	0.892	0.0	
Miscarriage	2	1.65	0.74, 3.67	4.46	0.035	77.6	

CI: confidence interval; EE: summary-effect estimates; IUGR: intrauterine growth retardation; LBW: low birth weight; PTB: preterm birth. Birth weight estimate is in grams.

doi:10.1371/journal.pone.0113920.t003

controlled trial (RCT). Six studies were case-control studies of which three adopted a matched design. Ten studies were conducted in South Asia mostly in India with only two studies conducted in sub-Saharan Africa. Ten of the included studies were published after the year 2010.




Figure 2. Forest plot showing the effect of household solid fuel use on birth weight (A), low birth weight (B) and Stillbirth (C). ES: effect size; CI: confidence interval.

doi:10.1371/journal.pone.0113920.g002



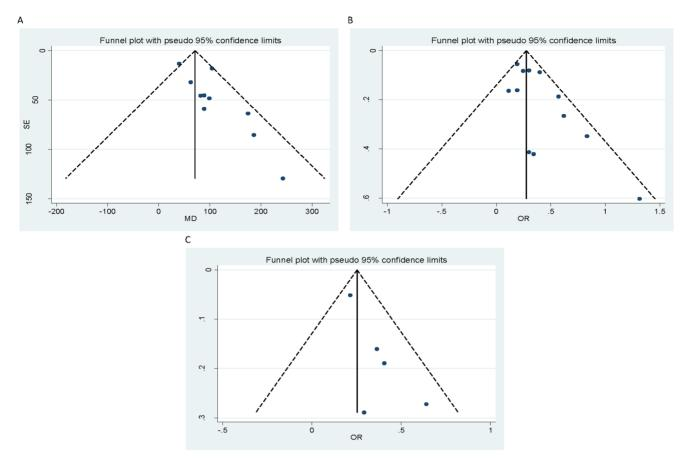


Figure 3. Funnel plot for the relation between household solid fuel use and birth weight (A), low birth weight (B) and stillbirth (C).

doi:10.1371/journal.pone.0113920.g003

With the exception of the RCT [17] exposure to HAP was assessed indirectly through the use of questionnaires to solicit information on primary cooking and heating fuels used by maternal households routinely or during the index pregnancy. Thompson et al. [17] attempted to measure CO levels in households but obtained very few measurements and as a result relied on actual stove type (chimney stove vs. open fire) used. Six studies collected information on the use of

Table 4. Test for publication bias and adjusted summary-effect estimates.

	Begg's te	st	Egger's test			Random-effects model			
Outcome	z	p value	Bias coefficient	95% CI	p value	No. of studies	EE	95% CI	
Birth weight	1.52	0.128	1.471	0.196, 2.746	0.029	16	-53.95	-86.96, -20.94	
LBW	1.78	0.075	1.189	0.810, 2.297	0.038	16	1.29	1.16, 1.44	
Stillbirth	0.98	0.327	1.217	-0.039, 2.473	0.054	8	1.25	1.11, 1.40	

CI: confidence interval; EE: summary-effect estimates; LBW: low birth weight. Birth weight estimate is in grams.

doi:10.1371/journal.pone.0113920.t004



Table 5. Summary-effect estimate for the relation of solid fuel use with birth weight stratified according to the study characteristics.

		Random-effects r	nodel	Heterogeneity		
Study characteristic	No. of studies	EE	95% CI	Cochran X <sup>2</sup>	p value	l <sup>2</sup> (%)
Geographic location						
South Asia	4	-74.81	-116.97, -32.65	8.65	0.034	65.3
Latin America	2	-68.93	-124.10, -13.76	0.15	0.698	0.0
Sub-Saharan Africa	2	-188.30	-300.42, -76.19	0.22	0.637	0.0
Eastern Europe	1	-99.1	-194.1, -4.1			
Middle East	1	-186	-354, -19			
Study setting						
Rural	3	-100.49	-132.28, -68.69	0.25	0.882	0.0
Urban	3	-132.06	-210.65, -53.47	1.60	0.450	0.0
Study design						
RCT	1	-89	-204, 27			
Cohort	3	-101.18	-132.41, -69.94	0.21	0.900	0.0
Case control	1	-186	-354, -19			
Cross-sectional	5	-75.91	-122.93, -28.88	7.49	0.112	46.6
Primary study	2	-109.38	-263.68, 44.91	1.82	0.177	45.2
Secondary analysis	3	-81.22	-151.48, -10.96	5.14	0.077	61.1
Exposure assessment (Handling of solid fuel data)						
Grouped together	6	-79.72	-115.21, -44.24	11.75	0.038	57.4
Separated/Specific fuels studied	4	-114.96	-177.13, -52.79	2.20	0.532	0.0
Outcome ascertainment (Place of measurement)						
Hospital	5	-113.71	-169.68, -57.75	2.11	0.715	0.0
Home	3	-100.49	-132.28, -68.69	0.25	0.882	0.0
Quality score						
Very High	2	-101.43	-134.50, -68.35	0.21	0.647	0.0
High	2	-68.93	-124.10, -13.76	0.15	0.698	0.0
Satisfactory	6	-101.56	-159.64, -43.49	10.64	0.059	53.0

CI: confidence interval; EE: summary-effect estimates.

EE are in grams.

doi:10.1371/journal.pone.0113920.t005

one specific solid fuel type with wood fuel being the most studied. Ten studies collected information on two or more solid fuels with all the studies grouping the individual fuels together in the assessment of HAP exposure. Six studies collected information on kerosene use and categorized this fuel either as high pollution [18-20] or low pollution [21-23]. Epstein et al. [18] and Lakshmi et al. [20] did however assess their independent effects. Six studies [23-28] collected other exposure data such as cooking habits and practices, and ventilation of cooking area in an attempt to properly characterize exposures. Three studies [21, 23, 28] collected information on use of combination of biomass and cleaner fuels.

Birth weight was ascertained by 14 studies and was measured at home in four studies that were community-based [17, 22, 24, 25] within 48–72 hours using



Table 6. Summary-effect estimate for the relation of solid fuel use with low birth weight stratified according to the study characteristics.

·						
		Random-ef	fects model	Heterogeneity		
Study characteristic	No. of studies	EE	95% CI	Cochran X <sup>2</sup>	p value	<i>I</i> <sup>2</sup> (%)
Geographic location						
South Asia	6	1.36	1.24, 1.50	8.62	0.125	42.0
Latin America	3	1.47	0.89, 2.44	3.26	0.196	38.7
Sub-Saharan Africa	2	1.15	0.86, 1.56	0.26	0.610	0.0
Middle East	1	2.30	1.20, 4.70			
Study setting						
Rural	3	1.52	1.29, 1.78	0.71	0.701	0.0
Urban	4	1.66	1.14, 2.41	4.87	0.182	38.4
Study design						
RCT	1	1.35	0.60, 3.03			
Cohort	3	1.56	1.34, 1.82	1.16	0.559	0.0
Case control	3	1.86	1.07, 3.22	4.87	0.088	58.9
Cross-sectional	5	1.22	1.13, 1.33	0.74	0.946	0.0
Primary study	2	1.23	0.92, 1.66	0.12	0.734	0.0
Secondary analysis	3	1.22	1.12, 1.34	0.63	0.731	0.0
Exposure assessment (Handling of solid fuel data)						
Grouped together	7	1.29	1.18, 1.41	8.43	0.208	28.8
Separated/Specific fuels studied	5	1.75	1.40, 2.18	1.19	0.880	0.0
Ascertainment of Outcome (Place of measurement)						
Hospital	5	1.39	1.18, 1.64	5.60	0.231	28.6
Home	3	1.52	1.29, 1.78	0.71	0.701	0.0
Quality score						
Very High	2	1.52	1.29, 1.80	0.63	0.428	0.0
High	3	1.42	1.10, 1.85	2.38	0.305	15.9
Satisfactory	7	1.29	1.16, 1.43	8.08	0.232	25.7

CI: confidence interval; EE: summary-effect estimates.

doi:10.1371/journal.pone.0113920.t006

infant scales. Five studies [23, 27-30] were hospital based and obtained birth weight measures from hospital records. The studies that analyzed DHS data [18, 19, 31] obtained birth weight measures from health cards or mother's recall in situations where health card was unavailable. Stillbirth was ascertained by five studies [20-22, 32, 33] with all except the unpublished study [32] conducted in India. Three studies [22, 23, 34] investigated preterm birth (PTB, <37 weeks gestation) with gestational age estimated by the last menstrual period method in all the studies. Tielsch et al. [22] also studied SGA (newborns below the  $10^{th}$  percentile of weight for gestational age at birth). Two studies [34, 35] measured miscarriage with one study [26] ascertaining neural tube defect. Two studies [28, 30] assessed term LBW; a proxy for intrauterine growth retardation (IUGR).



## Methodological Quality of Included Studies

Selection bias was generally minimized in all the included studies as the studies were largely representative of their source population and reported high response rates. Information bias was a potential problem in all the studies due to the reliance on interview methods in assessing HAP exposure. The prospective cohort studies collected exposure data at baseline but it is unclear whether fuel choices of mothers remained relatively stable throughout pregnancy. The retrospective cohort study [25], in contrast, ascertained changes in fuel type and cooking frequency/duration during pregnancy and restricted the analysis to women who consistently used the same fuel type during the index pregnancy. There is however the potential for information bias due to the retrospective data collection. The DHS surveys collected information on primary cooking fuel of households which certainly raises doubt as to whether same fuel was used by mothers during the index pregnancy. Of the case-control studies, only one study [27] blinded interviewers to case/control status in the ascertainment of exposure.

Outcomes were objectively measured at home/hospital or ascertained from hospital records for majority of the included studies. There is a strong potential for outcome measurement bias in two studies [19, 31] which relied on maternal recall of child size at birth to respectively estimate birth weight of 47% and 84% of infants included in the ratio scale birth weight analysis due to unavailability of health cards. Sreeramareddy et al. [19] further relied on maternal judgment of baby size at birth in classifying LBW babies due to lack of birth weight data on almost 60% of the study infants with a strong likelihood of outcome misclassification. Epstein et al. [18] however included only newborns that had birth weights recorded on health cards thereby excluding newborns who were not delivered at health facilities, an approach that has obvious implications for sample representativeness and generalizability of study findings. Of the studies that ascertained stillbirth, only one study [21] provided a case definition in their report. Of the two studies ascertaining miscarriage, Samaraweera and Abeysena [35] provided a case definition whereas Stankovic et al. [34] did not. The time of measurement of birth weight of newborns delivered at home in the communitybased studies [17, 22, 24, 25] raise doubts about their acceptability as actual birth weight of these infants. Boy et al. [24] however excluded more remote communities to ensure neonates were examined within 72 hours and has obvious implications for sample representativeness and generalizability of study findings. Tielsch et al. [22] and Thompson et al. [17] on the other hand respectively excluded neonates not weighed within 72 hours (18.1%) and 48 hours (31.5%) from the analysis which are also likely to bias the effect estimates.

All but two studies [29, 34] adjusted for a range of potential confounders in the analysis including demographic, household and socioeconomic factors; maternal nutritional, health and lifestyle factors; neonatal characteristics; and second-hand smoke exposure. Stankovic and colleagues [29, 34] however included in their studies only mothers who were non-smokers and reported no occupational air pollution exposure, as well as excluding mothers with previous underlying



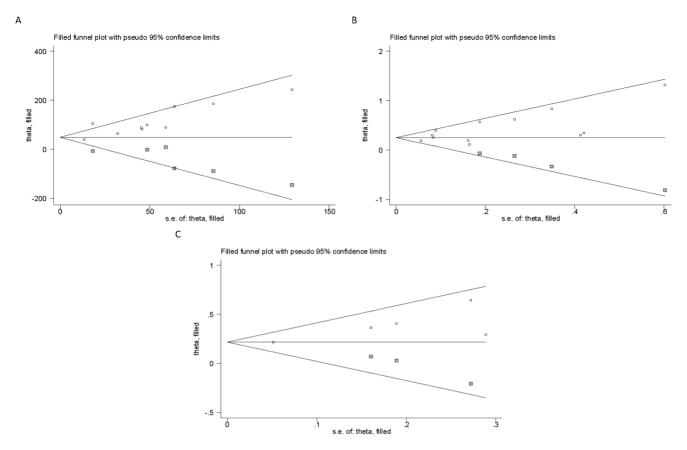


Figure 4. Filled funnel plot for the relation between household solid fuel use and birth weight (A), low birth weight (B) and stillbirth (C).

doi:10.1371/journal.pone.0113920.g004

diseases (hypertension, diabetes, anemia etc.) and other present pathological problems (infections, cervical insufficiency etc.). The studies that analyzed DHS data and three other studies  $[\underline{22},\underline{30},\underline{33}]$  were characterized by adjustment for several covariates but their large sample sizes means loss of statistical efficiency might not be a concern. Based on our *a priori* criteria, of the included studies that adjusted for potential confounders, confounding control was considered inadequate in four studies  $[\underline{17},\underline{21},\underline{32},\underline{35}]$ .

Overall, applying the NOS scale, two studies  $[\underline{22},\underline{25}]$  were rated as very high quality (case-control/cohort - 8 or more stars), three studies  $[\underline{17},\underline{24},\underline{32}]$  as high quality (case-control/cohort -7 stars; cross-sectional - 6 stars), twelve studies  $[\underline{18},\underline{19},\underline{23},\underline{26}-\underline{29},\underline{30},\underline{31},\underline{33}-\underline{35}]$  as satisfactory quality (case-control/cohort - 5 or 6 stars; cross-sectional - 5 stars) and two studies  $[\underline{20},\underline{21}]$  as low quality (<5 stars for both case-control/cohort and cross-sectional).

# Summary-Effect Estimates, Evidence of Statistical Heterogeneity and Publication Bias

On the relation of solid fuel use with average birth weight, the study conducted in Ghana [28] reported the highest effect size (243 g) with an Indian study [19]



reporting the lowest effect size (39.9 g). On the relation of solid fuel use with LBW, the study conducted in Peru [23] reported the highest and most extreme estimate (OR=3.73, 95% CI: 1.14, 12.1). The summary-effect estimate was respectively -86.43 g (95% CI: -117.37, -55.49) and 1.35 (95% CI: 1.23, 1.48) for birth weight and LBW. We observed evidence of low statistical heterogeneity in both analyses (Table 3, Figure 2). We also found evidence of publication bias in both analyses (Figure 3) with both the Begg's and Egger's tests (Table 4) confirming the funnel plot asymmetry observed. The adjusted estimates were attenuated (Table 4). Both sensitivity analyses resulted in an increase in the summary-effect estimate with no evidence of heterogeneity observed (EE=-92.84, 95% CI: -121.20, -64.47,  $I^2=0.0\%$  and EE=1.49, 95% CI: 1.30, 1.70,  $I^2=0.0\%$  respectively).

Regarding the other outcomes investigated, with the exception of miscarriage, we observed no evidence of statistical heterogeneity in the analysis (Table 3). For PTB, IUGR and stillbirth, the summary-effect estimate was 1.30 (95% CI: 1.06, 1.59), 1.23 (95% CI: 1.01, 1.49) and 1.29 (95% CI: 1.18, 1.41) respectively. The summary-effect estimate for miscarriage (EE=1.65, 95% CI: 0.74, 3.67) was substantially elevated but not statistically significant. The small number of studies ascertaining PTB, IUGR and miscarriage made an investigation of publication bias impractical. Evidence of publication bias was noted in the stillbirth analysis (Figure 3) with the adjusted estimate also attenuated (Table 4). Only one study (26) investigated neural tube defect and reported an unadjusted OR of 1.9 (95% CI: 1.4, 2.6) and 1.7 (95% CI: 0.2, 19.1) for cooking and heating with coal respectively.

## Sources of Heterogeneity between Included Studies

Results of the sub-group analysis which was performed for only birth weight and LBW due to the small number of studies investigating the other outcomes are presented in Tables 5 and 6 respectively. For birth weight, the summary-effect estimates for the Latin American and South Asian studies were much lower than the estimates for the Sub-Saharan African studies. The opposite was noted for the LBW outcome. Whereas evidence of heterogeneity between the South Asian studies was observed for both outcomes, for the Latin American studies it was observed for only the LBW outcome. Regarding the study setting (rural vs. urban), for both outcomes, the combined estimate for studies conducted in urban areas was higher than the combined estimate for studies conducted in rural areas. Also for both outcomes, the summary-effect estimates computed for studies applying cohort design was higher than estimates summarized for studies applying cross-sectional design. Of the cross-sectional studies, and regarding the birth weight outcome, the summary estimate for the primary studies was higher than the estimate computed for the studies analyzing DHS data.

Regarding information collected on solid fuel types used in households, for both outcomes, the combined estimate recorded for studies that grouped the various fuels together was lower than the estimate summarized for studies that



assessed one specific fuel or investigated the fuels independently. Evidence of heterogeneity between the studies that grouped the individual solid fuels was noted. For the LBW outcome, the summary-effect estimates increased as the quality of the studies increases (<u>Table 6</u>). An inconsistent trend was observed for the birth weight outcome (<u>Table 5</u>).

In the meta-regression models; study design (cross-sectional:  $\beta$ =-0.240, p=0.022), exposure assessment ( $\beta$ =-0.342, p=0.037) and study quality ( $\beta$ =-0.160, p=0.086) were the covariates associated with heterogeneity observed in the LBW analysis. None of the covariates was statistically associated with the observed heterogeneity in the birth weight analysis.

#### **Discussion**

Our results indicate that household use of solid fuels adversely affects pregnancy outcomes. Solid fuel use leads to an 86.43 g (95% CI: 55.49, 117.37) reduction in birth weight and a 35% (EE=1.35, 95% CI: 1.23, 1.48) increased risk of LBW. We also found evidence of an increased risk of stillbirth, PTB, IUGR and miscarriage for use of solid fuel at home.

## Validity of Results

Our study is based on much more information (>50%) than the previous reviews and certainly has much higher statistical power. Some of the included studies however had major methodological drawbacks with obvious implications for the quality of the evidence reported. We therefore conducted sensitivity analysis by excluding studies rated as satisfactory and low quality to assess the robustness of our results. The summary-effect estimates from the sensitivity analyses were not markedly different from the overall estimates. We also conducted subgroup analysis and meta-regression to elaborate the observed heterogeneity in the analysis. This was to ensure the inherent differences among the individual studies that were likely to impact on the validity and usefulness of the summary estimates are not ignored. Of the covariates explored, study design, exposure assessment method applied, and the methodological quality appear to be the variables likely to impact on the interpretation of our findings. For these three covariates we observed very consistent results in the stratified analysis. The results obtained from the meta-regression corroborated the findings from the LBW stratified analysis.

A major validity concern of meta-analysis is the tendency of overestimating the magnitude of the true effect size due to publication bias. We therefore investigated publication bias and accounted for the bias where evidence of its presence was found (Figure 4). With regards to the LBW and stillbirth outcomes, the adjusted estimates obtained after controlling for publication bias were quite similar to the crude estimates. Regarding the birth weight outcome, the adjusted estimate obtained was attenuated.



## Synthesis with Previous Knowledge

We found household combustion of solid fuels to be associated with an 86 g reduction in birth weight. Accounting for publication bias however reduced the effect size to 54 g suggesting a possible overestimation of the summary estimate in the meta-analysis. Pope et al. [13] previously reported a 96.6 g reduction in birth weight for HAP exposure from solid fuel use with no evidence of publication bias found. Our results however show that the effect estimate varies from one population to another and also along the rural-urban divide, possibly due to the exposure intensity which are dependent on the fuel choices. For instance, whereas charcoal use is widespread in sub-Saharan Africa especially in urban areas, wood which is more polluting is commonly used in South Asia. Rural African settings patronize wood and crop residues mostly. A multi-country study reported South Asian women to commonly use wood (49.1–89.7%), crop residue and animal dung as domestic fuel with African women using charcoal mostly (85.4–93.5%) [36]. Zulu and Richardson [37] also reported that more than 80% of urban households in sub-Saharan Africa use charcoal as their main cooking fuel. However, in the sub-group analysis, the summary estimate for studies conducted in sub-Saharan Africa was quite larger than the estimate obtained for the South Asian studies. Also the summary estimate computed for studies conducted in urban settings was higher than the estimate reported for studies conducted in rural settings. This finding could be attributed in part to the grouping together of the individual fuels in the assessment of HAP exposure and the inconsistent categorization of kerosene. Differences in birth weight distributions could also partially explain the heterogeneity of effect estimates, but it should be pointed out that an absolute effect of HAP exposure could indicate a more severe effect in a population with lower levels of birth weight. Our finding of 35% (EE=1.35, 95% CI: 1.23, 1.48) increased risk of LBW for solid fuel use is consistent with the findings of Pope et al. [13] study and the revised estimate by Bruce et al. [15].

We also found household use of solid fuels to be associated with a 29% (EE=1.29, 95% CI: 1.18, 1.41) increased risk of stillbirth and was quite lower than the effect estimate previously reported by Pope et al. [13]. In addition to the four studies reviewed by Pope and colleagues, our search strategy also identified one other recent study [20]. This study was the largest and also reported the smallest and most precise estimates (Combined Prevalence Ratio=1.24, 95% CI: 1.12, 1.37) thereby gaining the bulk of the weight (80.41%) in the overall meta-analysis and pulling the summary estimate towards the null as a result. This study and two other studies [21, 33] were however excluded in the sensitivity analysis resulting in a much higher stillbirth risk of 61% (EE=1.61, 95% CI: 1.09, 2.38). It is therefore possible the summary-effect estimate computed by our study might have been underestimated by these large and yet low quality studies. Pope et al. [13] also reported that their summary-effect estimate might have been underestimated by Mishra et al. [21] study.

This is the first study to review the available evidence on household solid fuel use and PTB, IUGR and miscarriage. Even though the findings reported are



weakened by the small number of studies reviewed, they are consistent with the findings of previous reviews assessing the effects of ambient air pollution [8-12] and second-hand smoke [38,39] on these outcomes.

## Biological Plausibility

Combustion pollutants (CO, particulate matter [PM], PAH) exert their effects on fetal growth directly by passing across the placenta or indirectly by reducing maternal lung function and increasing the risk of maternal lung disease [9, 40]. Fetuses are highly susceptible to environmental toxicants because of their differential exposure pattern and physiologic immaturity [41]. The high rate of cell proliferation and changing metabolic mechanisms during the critical phase of fetal development have been identified as the physiological process that renders the developing fetus extremely vulnerable to environmental toxicants [42].

CO reduces oxygen-carrying capacity of maternal hemoglobin, which could adversely affect oxygen delivery to fetal circulation [43]. CO crosses the placental barrier [44] and with fetal hemoglobin having greater affinity for binding CO than does adult hemoglobin [45], oxygen delivery to fetal tissues is further compromised [46]. The resultant tissue hypoxia has the potential to reduce fetal growth [43, 47]. Little is known about the mechanisms through which PM exposure influences fetal growth and development. Kannan et al. [48] have however suggested that PM exposure may cause oxidative stress, induce pulmonary and placental inflammation, alter blood coagulation factors, influence endothelial functions, and trigger hemodynamic responses which restrict fetal growth through impaired transplacental oxygen and nutrient exchange.

Regarding the effects of PAHs, Dejmek et al. [49] indicated that PAHs may directly affect early trophoblast proliferation due to their reaction with placental growth factor receptors thereby hampering feto-placental exchange of oxygen and nutrients, and consequently impairing fetal growth. Others have also hypothesized that PAHs and/or their metabolites may bind to the aryl hydrocarbon receptor resulting in antiestrogenic effects thereby disrupting the endocrine system and interfering with uterine growth during pregnancy [50, 51]. Fetal toxicity from DNA damage and resulting activation of apoptotic pathways have also been proposed [52]. According to Perera et al. [41] the finding of higher DNA adduct levels in the infant compared with the mother suggests an increased susceptibility of the developing fetus to DNA damage.

#### **Conclusions**

Our results show that combustion of solid fuels at home increases the risk of a wide range of adverse pregnancy outcomes. Access to clean household energy solutions is the surest way to combat HAP and mitigate their adverse effects. This requires political will which is often lacking in most developing countries.



Even though we noted a high degree of consistency in study findings across the studies reviewed, major methodological limitations of most studies means further quality evidence are needed for causal inferences. All the studies reviewed applied interview methods in the ascertainment of exposure with hardly any consideration for cooking sequence and patterns, relative stability of fuel choices during pregnancy, fuel mixing/stacking, and potency of the individual fuels in causing adverse effects. The inconsistent categorization of kerosene is also a concern. These observations have consequences for the validity of the results reported by the included studies. Future research should therefore incorporate personal exposure monitoring methods and cooking activity diaries, and evaluate biomarkers of exposure. Other sources of HAP such as garbage burning at home should also be explored in future studies as well as considering the relative contribution of outdoor air pollution sources to HAP levels.

# **Supporting Information**

Checklist S1. PRISMA Checklist.

doi:10.1371/journal.pone.0113920.s001 (DOC)

# **Acknowledgments**

We thank Ds. Amira Simcox, University of Lausanne, Switzerland for helping with the translation of the two Serbian studies included in the review.

### **Author Contributions**

Conceived and designed the experiments: AA JJ. Performed the experiments: AA RQ JJ. Analyzed the data: AA. Wrote the paper: AA RQ JJ.

#### References

- Bonjour S, Adair-Rohani H, Wolf J, Bruce NG, Mehta S, et al. (2013) Solid fuel use for household cooking: country and regional estimates for 1980–2010. Environ Health Perspect 121(7): 784–790.
- Smith KR (2002) Indoor air pollution in developing countries: recommendations for research. Indoor Air 12: 198–207.
- World Health Organization (WHO) (2014) Burden of disease from Household Air Pollution for 2012. Geneva: WHO. Available: <a href="http://www.who.int/phe/health\_topics/outdoorair/databases/FINAL\_HAP\_AAP\_BoD\_24March2014.pdf">http://www.who.int/phe/health\_topics/outdoorair/databases/FINAL\_HAP\_AAP\_BoD\_24March2014.pdf</a>. Accessed 2014 Apr 20.
- 4. Smith KR, Mehta S, Feuz M (2004) Indoor air pollution from household use of solid fuels. In: Ezzati M, Rodgers A, Lopez AD, Murray, CJL, editors. Comparative quantification of health risk: Global and regional burden of disease due to selected major risk factors. Geneva: WHO.
- Dherani M, Pope D, Mascarenhas M, Smith KR, Weber M, et al. (2008) Indoor air pollution from unprocessed solid fuel use and pneumonia risk in children aged under five years: a systematic review and meta-analysis. Bull World Health Organ 86: 390–398.
- Kurmi OP, Semple S, Simkhada P, Smith WC, Ayres JG (2010) COPD and chronic bronchitis risk of indoor air pollution from solid fuel: a systematic review and meta-analysis. Thorax 65: 221–228.



- Kurmi OP, Arya PH, Lam KB, Sorahan T, Ayres JG (2012) Lung cancer risk and solid fuel smoke exposure: a systematic review and meta-analysis. Eur Respir J 40: 1228–1237.
- Maisonet M, Correa A, Misra D, Jaakkola JJ (2004) A review of the literature on the effects of ambient air pollution on fetal growth. Environ Res 95: 106–115.
- Glinianaia SV, Rankin J, Bell R, Pless-Mulloli T, Howel D (2004) Particulate air pollution and fetal health: a systematic review of the epidemiologic evidence. Epidemiol 15: 36–45.
- Lacasana M, Esplugues A, Ballester F (2005) Exposure to ambient air pollution and prenatal and early childhood health effects. Eur J Epidemiol 20(2): 183–199.
- Sapkota A, Chelikowsky AP, Nachman KE, Cohen AJ, Ritz B (2012) Exposure to particulate matter and adverse birth outcomes: a comprehensive review and meta-analysis. Air Qual Atmos Health 5: 369– 381
- 12. Stieb DM, Chen L, Eshoul M, Judek S (2012) Ambient air pollution, birth weight and preterm birth: A systematic review and meta-analysis. Environ Res. 117: 100–111.
- 13. Pope DP, Mishra V, Thompson L, Siddiqui AR, Rehfuess EA, et al. (2010) Risk of low birth weight and stillbirth associated with indoor air pollution from solid fuel use in developing countries. Epidemiol Rev 32: 70–81.
- Misra P, Srivastava R, Krishnan A, Sreenivaas V, Pandav CS (2012) Indoor air pollution-related acute lower respiratory infections and low birthweight: a systematic review. J Trop Pediatr 58(6): 457–466.
- 15. Bruce NG, Dherani MK, Das JK, Balakrishnan K, Adair-Rohani H, et al. (2013) Control of household air pollution for child survival: estimates for intervention impacts. BMC Public Health 13(Suppl 3): S8.
- Moher D, Liberati A, Tetzlaff J, Altman DG, The PRISMA Group (2009) Preferred Reporting Items for Systematic Reviews and Meta-Analyses: The PRISMA Statement. PLoS Med 6(7): e1000097.
- 17. Thompson LM, Bruce N, Eskenazi B, Diaz A, Pope D, et al. (2011) Impact of reduced maternal exposures to wood smoke from an introduced chimney stove on newborn birth weight in rural Guatemala. Environ Health Perspect 119: 1489–1494.
- **18.** Epstein MB, Bates MN, Arora NK, Balakrishnan K, Jack DW, et al. (2013) Household fuels, low birth weight, and neonatal death in India: The separate impacts of biomass, kerosene, and coal. Int J Hyg Environ Health 216(5): 523–532.
- Sreeramareddy CT, Shidhaye RR, Sathiakumar N (2011) Association between biomass fuel use and maternal report of child size at birth - an analysis of 2005–06 India Demographic Health Survey data. BMC Public Health 11: 403.
- 20. Lakshmi PVM, Virdi NK, Sharma A, Tripathy JP, Smith KR, et al. (2013) Household air pollution and stillbirths in India: Analysis of the DLHS-II National Survey. Environ Res 121: 17–22.
- Mishra V, Retherford RD, Smith KR (2005) Cooking smoke and tobacco smoke as risk factors for stillbirth. Int J Environ Health Res 15: 397–410.
- 22. Tielsch JM, Katz J, Thulasiraj RD, Coles CL, Sheeladevi S, et al. (2009) Exposure to indoor biomass fuel and tobacco smoke and risk of adverse reproductive outcomes, mortality, respiratory morbidity and growth among newborn infants in south India. Int J Epidemiol 38: 1351–1363.
- 23. Yucra S, Tapia V, Steenland K, Naeher LP, Gonzales GF (2011) Association between biofuel exposure and adverse birth outcomes at high altitudes in Peru: a matched case-control study. Int J Occup Environ Health 17(4): 307–313.
- 24. Boy E, Bruce N, Delgado H (2002) Birth weight and exposure to kitchen wood smoke during pregnancy in Rural Guatemala. Environ Health Perspect 110: 109–114.
- 25. Siddiqui AR, Gold EB, Yang X, Lee K, Brown KH, et al. (2008) Prenatal exposure to wood fuel smoke and low birth weight. Environ Health Perspect 116: 543–549.
- Li Z, Zhang L, Ye R, Pei L, Liu J, et al. (2011) Indoor air pollution from coal combustion and the risk of neural tube defects in a rural population in Shanxi Province, China. Am J Epidemiol 174(4): 451–458.
- 27. Abusalah A, Gavana M, Haidich AB, Smyrnakis E, Papadakis N, et al. (2012) Low birth weight and prenatal exposure to indoor pollution from tobacco smoke and wood fuel smoke: a matched case-control study in Gaza Strip. Matern Child Health J 16(8): 1718–1727.



- 28. Amegah AK, Jaakkola JJ, Quansah R, Norgbe GK, Dzodzomenyo M (2012) Cooking fuel choices and garbage burning practices as determinants of birth weight: a cross-sectional study in Accra, Ghana. Environ Health 11(1): 78.
- 29. Stanković A, Mitrović V, Živadinović R (2011a) Influence of air pollution on birth weight. Srp Arh Celok Lek 139(9–10): 651–656.
- **30.** Mavalankar DV, Gray RH, Trivedi CR (1992) Risk factors for preterm and term low birthweight in Ahmedabad, India. Int J Epidemiol 21(2): 263–272.
- 31. Mishra V, Dai X, Smith KR, Mika L (2004) Maternal exposure to biomass smoke and reduced birth weight in Zimbabwe. Ann Epidemiol 14: 740–747.
- 32. Siddiqui AR, Gold EB, Brown KH, Lee K, Bhutta Z (2005) Preliminary analyses of indoor air pollution and low birth weight (LBW) in Southern Pakistan. In: Indoor Air Pollution from solid fuels and risk of low birth weight and stillbirth. Report from a symposium held at the Annual Conference of the International Society for Environmental Epidemiology (ISEE), Johannesburg, South Africa, 13–16 September 2005. Available: <a href="http://www.whqlibdoc.who.int/publications/2007/9789241505735\_eng.pdf">http://www.whqlibdoc.who.int/publications/2007/9789241505735\_eng.pdf</a>. Accessed 2013 May 5.
- **33.** Mavalankar DV, Trivedi CR, Gray RH (1991) Levels and risk factors for perinatal mortality in Ahmedabad, India. Bull World Health Organ 69(4): 435–442.
- 34. Stanković A, Mitrović V, Zivadinović R (2011) Influence of air pollution on pregnant women's health and pregnancy outcomes. Med Pregl 64(5–6): 279–284.
- Samaraweera Y, Abeysena C (2010) Maternal sleep deprivation, sedentary lifestyle and cooking smoke: Risk factors for miscarriage: A case control study. Aust N Z J Obstet Gynaecol 50(4): 352–357.
- **36.** Kadir MM, McClure EM, Goudar SS, Garces AL, Moore J, et al. (2010) Exposure of pregnant women to indoor air pollution: a study from nine low and middle income countries. Acta Obstet Gynecol Scand 89(4): 540–548.
- 37. Zulu LC, Richardson RB (2013) Charcoal, livelihoods, and poverty reduction: Evidence from sub-Saharan Africa. Energy Sustain Dev 17(2): 127–137.
- 38. Salmasi G, Grady R, Jones J, McDonald SD, Knowledge Synthesis Group (2010) Environmental tobacco smoke exposure and perinatal outcomes: a systematic review and meta-analyses. Acta Obstet Gynecol Scand 89(4): 423–441.
- **39.** Leonardi-Bee J, Britton J, Venn A (2011) Secondhand smoke and adverse fetal outcomes in nonsmoking pregnant women: a meta-analysis. Pediatr 127(4): 734–741.
- 40. Mishra V (2004) What do we know about health effects of smoke from solid fuels combustion? East-West Center Working Papers: Population and Health Series 117. Available: <a href="http://www.eastwestcenter.org/sites/default/files/private/POPwp117.pdf">http://www.eastwestcenter.org/sites/default/files/private/POPwp117.pdf</a>. Accessed 2013 Sep 20.
- Perera FP, Jedrychowski W, Rauh V, Whyatt RM (1999) Molecular epidemiologic research on the effect of environmental pollutants on the fetus. Environ Health Perspect 107: 451–460.
- 42. Calabrese EJ (1986) Age and susceptibility to toxic substances. New York: Wiley & Sons.
- **43. Salam MT, Millstein J, Li YF, Lurmann FW, Margolis HG, et al.** (2005) Birth outcomes and prenatal exposure to ozone, carbon monoxide, and particulate matter: results from the Children's Health Study. Environ Health Perspect. 113(11): 1638–1644.
- 44. Sangalli MR, Mclean AJ, Peek MJ, Rivory LP, Le Couteur DG (2003) Carbon monoxide disposition and permeability-surface area product in the foetal circulation of the perfused term human placenta. Placenta 24(1): 8–11.
- **45.** Longo LD (1977) The biological effects of carbon monoxide on the pregnant woman, fetus, and newborn infant. Am J Obstet Gynecol 129(1): 69–103.
- 46. Di Cera E, Doyle ML, Morgan MS, De Cristofaro R, Landolfi R, et al. (1989) Carbon monoxide and oxygen binding to human hemoglobin F0. Biochem 28(6): 2631–2638.
- **47. Bosley ARJ, Sibert JR, Newcombe RG** (1981) Effects of maternal smoking on fetal growth and nutrition. Arch Dis Child 56: 727–729.
- **48. Kannan S, Misra DP, Dvonch JT, Krishnakumar A** (2006) Exposures to airborne particulate matter and adverse perinatal outcomes: a biologically plausible mechanistic framework for exploring potential effect modification by nutrition. Environ Health Perspect 114(11): 1636–1642.



- 49. Dejmek J, Solanský I, Benes I, Lenícek J, Srám RJ (2000) The impact of polycyclic aromatic hydrocarbons and fine particles on pregnancy outcome. Environ Health Perspect 108(12): 1159–1164.
- **50.** Carpenter DO, Arcaro K, Spink DC (2002) Understanding the human health effects of chemical mixtures. Environ Health Perspect 110(suppl 1): 25–42.
- **51. Bui QQ, Tran MB, West WL** (1986) A comparative study of the reproductive effects of methadone and benzo[a]pyrene in the pregnant and pseudopregnant rat. Toxicol 42: 195–204.
- **52.** Nicol CJ, Harrison ML, Laposa RR, Gimelshtein IL, Wells PG (1995) A teratologic suppressor role for p53 in benzo[a]pyrene-treated transgenic p53-deficient mice. Nat Genet 10: 181–187.

Copyright of PLoS ONE is the property of Public Library of Science and its content may not be copied or emailed to multiple sites or posted to a listserv without the copyright holder's express written permission. However, users may print, download, or email articles for individual use.